



# Building the Future

ANNUAL REPORT 2016 - 17

**KNR Constructions Limited** 

# Contents

- Building the Future 01 02 **Corporate Profile** 04 Financial Highlights 06 Message from Managing Director 07 Review by **Executive Director 08** Key Strategies & Outcome 10 **Corporate Information** 11 Management Discussion & Analysis 17 Notice 21 **Directors' Report 58 Business Responsibility** Report 65 Standalone Financial **Statements**
- **137** Consolidated Financial Statements



# **Building the future**

Building the Future: Infrastructure is the backbone of our economy and society, from the roads, rails to electricity that lights or heats our homes to the water we drink. By investing in core infrastructure businesses that deliver essential services throughout the economic cycle, KNRCL offers its stakeholders a unique access and opportunity to build the future.

The Government of India is keen on developing the infrastructure sector in the country. This is clearly evident through the numerous initiatives announced for this sector as part of Budget 2017-18. A provision of ₹ 2.4 lakh crore has been set aside for the transportation sector as a whole. This includes the Indian railways, port and roadways.

India has the second largest road network across the world at 4.7 million km. This road network transports more than 60 per cent of all goods in the country and 85 per cent of India's total passenger traffic. Road transportation has gradually increased over the years with the improvement in connectivity between cities, towns and villages in the country. The Indian roads carry almost 90 per cent of the country's passenger traffic and around 65 per cent of its freight.

With 20 years of experience, strong execution skills and over 6000 lane KM of roads constructed, KNRCL is poised to emerge as an important partner in Building the Future of a bright India through infrastructure development.

# 2016-17 Highlights

Y-o-Y Standalone Revenue Increase 71%

**EBIDTA increased by** 

50%

Order Book (as on March 31, 2017) <sup>₹</sup> 37,689

million

## **Corporate Profile**

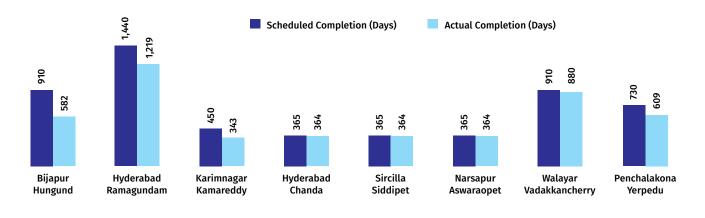
Incorporated in the year 1995 by Shri K. Narasimha Reddy, KNR Constructions Limited (KNRCL) is an ISO 14001:2004, 9001:2015 and OHSAS 18001:2007 Certified Company and a market leaders in Road Infrastructure - EPC segment. KNRCL is active in various fast growing sectors namely roads & highways, irrigation and urban water infrastructure management. Our project execution strength primarily is, in road transportation engineering projects namely construction and maintenance of roads, highways, flyovers and bridges.

**COMP** 

**Vision:** To develop KNRCL as a centre of excellence in the field of Infrastructure Services by striving continuously to provide eco friendly solutions, adopting state-of the- art practices and commitment to quality through motivated human resources. **Mission:** We would aim to add more business verticals to the organization in the fields of construction of Elevated Metro Rail and Railway Projects.



Speedy decision making and Strong project execution skills to complete project ahead of times. Received bonus for ahead of time completion



1500+ in house construction equipments



# **Financial Highlights**

(₹ in million)

INCOME STATEMENT	FY17*	FY16	FY15	FY14	FY13
Orders in hand	37689	34635	1,3181	1,2960	2,6291
Turnover (excluding share in JV's)	15411	9026	8760	8370	6887
Operating Profit	2296	1554	1261	1258	1164
Profit Before Tax (PBT)	1632	1301	723	669	670
Profit After Tax (PAT)	1573	1611	730	610	521
Cash Profit	2211	2043	1271	1182	1078
EPS (₹)**	11.18	57.29	25.96	21.68	18.54
Cash EPS (₹)**	15.76	72.62	45.18	42.07	38.34

#### **BALANCE SHEET**

Share Capital	281	281	281	281	281
Other Equity	8674	6988	5411	4852	4275
Net Worth	8955	7261	5674	5107	4521
Secured Loans	224	382	683	867	1803
Unsecured Loans	1216	785	280	40	0
Capital Employed	9041	7339	5693	5216	4593
Book value per share**	63.68	258.17	201.76	181.57	160.75

\*The amounts for the financial year 2016-17 as per Ind As

\*\*The Company's Equity Shares has been split on December 14, 2016 (Record date) from face value of ₹ 10/- to ₹ 2/- each.

Standalone Financial Highlights



## **Message from Managing Director**



**K. Narasimha Reddy** Founder Promoter and Managing Director

### Dear Shareholders,

Welcome to our annual report for the year 2016-17.

The year gone by has been a major landmark on our company's history with the standalone revenue crossing ₹ 15,000 million from ₹ 9,025 million in the previous year.

I am happy to note that at the macroeconomic front infrastructure is gaining momentum with the Government of India planning to invest ₹ 3 trillion that is US \$44.73 billion for developing 35,000 kilometer roads across the country of which 21,000 kilometers will be economic corridors and 14,000 kilometers will be feeder routes. The government plans to develop a total of 66,117 kilometers of roads under different programs such as national highways, development project that is NHDP, special accelerator road development program in Northeast and leftwing extremism districts. Further, the government has identified development of 2000 kilometers of coastal roads to improve the connectivity between ports and remote villages. In the union budget 2017-18, the government has allotted ₹ 64,000 crores, that is, US \$9.55 billion to NHAI for roads and highways and ₹ 27,000 crores, that is, US \$4.03 billion for Pradhan Mantri Gram Sadak Yojana. The Ministry of Road Transport and Highways plans to build five

more greenfield expressways across the country, which are expected to reduce travel time and propel economic growth. On the execution side, the pace of construction has been growing steadily and has achieved 8,142 kilometers during the last fiscal.

Going forward at KNRCL, we want growth that builds a strong foundation and future for our Company. Growth that invests in improving our performance, our project pipeline, and our people. Progressive, sustainable growth that ensures we have the right resources, processes and people in place to meet our own standards and needs, as well as the evolving expectations of society.

I take this opportunity to thank our management, investors, clients, banks and government agencies for the continued support and guidance

## **Review by Executive Director**



**K. Jalandhar Reddy** Promoter and Executive Director

**On Strategic Positioning:** We are among the few best managed infrastructure companies in India with a strong balance sheet, low working capital and one of the highest RoE among peers. Our key advantage has been strong execution and completing most of the project ahead of times. Over the last 5 quarters we reported strong set of numbers aided by a good order-book.

Key Developments: As part of our strategy, Company along with Patel Engineering Limited (PEL) signed a share purchase agreement to sell entire equity stake in two Road BOT (annuity) assets viz. Patel KNR Infrastructures Limited and Patel KNR Heavy Infrastructures Limited. Both the assets are operational annuity based BOT assets awarded by NHAI. We have a total order book of ₹ 37,689 million comprising ₹ 32,085 million in road sector and Rs 5,571 million in irrigation projects and ₹ 33 millon in other projects with 53% Central Government Projects, 39% State Government Projects and 8% International Projects and others. Execution against the orderbook is in full swing across projects.

KNR Construction Limited, has infused ₹ 2,615.0 million into Walayar - Vadakkancherry project in Kerala which has been used by the Project Company to pay-off debt thereby reducing the interest burden on the project and total toll collection is around 12.50 lakhs per day which will take care of principal, interest and O&M payments. In respect of Bihar, i.e. Muzaffarpur-Baurani Project, the Project is on toll basis and we hold 51% equity stake in the project. We have received 75% PCOD as on June 3, 2016, and total collection has been started from June 9, 2016. We are receiving toll of around 13 lakhs per day based on 75% PCOD. NHAI has approved in its meeting held on July 13, 2017 for 100% PCOD subject to execution of Supplementary Agreement and we expect that we will receive the final 100% PCOD by end of August, 2017. We also infused a capex of approximately ₹ 1500 million during FY17.

**Going forward:** We continue to execute on our business strategy of delivering high quality growth while maintaining high performance standards in health, safety, environment and social acceptability; building a strong pipeline of projects to drive future growth; and employing the best people and motivating them to reach their potential.

# Key strategies and outcome

KNRCL's key strategies revolve around our vision to be a model of excellence among infrastructure businesses. To achieve our goals we would build and responsibly manage a high quality portfolio of infrastructure businesses and thereby deliver a superior performance



Key strategies

Capitalise on the huge opportunity of infrastructure development in India

Focus on securing EPC contracts from reputed clients and concessionaire

Focus on projects involving high degree of engineering skills

Continuously explores growth opportunities by forming strategic joint ventures (JVs)

Execute all the projects on time or ahead of schedule

**KNR Constructions Limited** 

## Outcome

KNRCL has emerged as a leading player in the EPC segment and has been one of the fastest growing infrastructure company in India. With over ₹ 15,000 million revenue and ₹ 37,689 million order book the company is poised to grow further.

Some of the esteemed clients of KNRCL are NHAI, MoRTH, and various State Highway and Road development corporations

Advance planning with direct involvement of the management and technology with respect of inhouse equipment are the key advantages of KNRCL

Company has various JVs with competent partner to co-create value in EPC and BOT contracts.

One of the hallmark of KNRCL is completing projects on or before time. Company has been receiving bonus for ahead of times execution of projects



# **Corporate Information**

#### **Board of Directors**

**Executive Directors** Shri K Narasimha Reddy Shri K Jalandhar Reddy

Non-Executive Directors Shri B V Rama Rao Shri L B Reddy Smt. K Yashoda Audit Committee Shri L B Reddy Chairman

Shri B V Rama Rao Member

Shri K Jalandhar Reddy Member

Nomination & Remuneration Committee Shri L B Reddy Chairman

Shri B V Rama Rao Member

Smt. K Yashoda Member

Stakeholders Relationship Committee Smt. K Yashoda Chairman Shri K Jalandhar Reddy Member

**Statutory Auditors** M/s Sukumar Babu & Co., Chartered Accountants, Hyderabad Investor Service Centre "KNR House", 3rd Floor, Plot No. 114, Phase I, Kavuri Hills, Hyderabad - 500 033 E-mail: investors@knrcl.com

Vice President (F & A) Shri S Vaikuntanathan

**Company Secretary** Shri M V Venkata Rao

**Registered Office** C-125, Anand Niketan, New Delhi – 110 021

Corporate Office KNR House, 3rd & 4th Floors, Plot No. 114 Phase

Plot No. 114, Phase I, Kavuri Hills, Hyderabad - 500 033

#### **Bankers**

State Bank of India IDBI Bank Oriental Bank of Commerce Axis Bank Limited ICICI Bank Limited Corporation Bank Central Bank of India

## **Management Discussion and Analysis**





#### **Global Economy**

According to the latest report by WB, published in June 2017, Global growth is firming, contributing to an improvement in confidence. A recovery in industrial activity has coincided with a pickup in global trade, after two years of marked weakness. In emerging market and developing economies (EMDEs), obstacles to growth among commodity exporters are gradually diminishing, while activity in commodity importers remains generally robust. As a result, and despite substantial policy uncertainty, global growth is projected to accelerate to 2.7 percent in 2017, up from a post-crisis low of 2.4 percent in 2016, before strengthening further to 2.9 percent in 2018-19, broadly in line with January projections.

Risk Factors: Disconnect between financial markets and fundamentals, potential market volatility, financial vulnerabilities and policy uncertainties could, however, derail the modest recovery. The positive assessment reflected in market valuations appears disconnected from real economy prospects. Vulnerabilities remain in some advanced economies from rapid house price increases. Risks to emerging market economies are high, including from higher corporate debt, rising non-performing loans and vulnerability to external shocks.

#### **Indian Economy**

The Indian Economy has sustained a macroeconomic environment of relatively lower inflation, fiscal discipline and moderate current account deficit coupled with broadly stable rupee-dollar exchange rate. The Economic Survey 2016-17 presented in the Parliament states that such sustenance is despite continuing global sluggishness.

As per the advance estimates released by the Central Statistics Office, the growth rate of GDP at

constant market prices for the year 2016-17 is placed at 7.1%, as against 7.9 % in 2015-16. For 2017-18, it is expected that the growth would return to normal as the new currency notes in required quantities come back into circulation and as follow-up actions to demonetization are taken.

#### Indian Economy – The World Bank (WB) Perspective:

In 2016-17 agriculture grew however investment growth remains subdued, partly because of banking sector stress. India's economy was slowing down in early FY17, until the favorable monsoon started lifting the economy, but the recovery was temporarily disrupted by the government's "demonetization" initiative. On November 8, 2016, the government demonetized (i.e. removed legal tender status from) an estimated 23 billion INR 500 and INR1000 banknotes, corresponding to 86 percent of India's currency in circulation. Demonetization caused an immediate cash crunch, and activity in cash reliant sectors was affected. GDP growth slowed to 7.0 per cent year-on-year (y/y) during the third quarter of 2016-2017 from 7.3 percent in the first quarter. As a result, a modest slowdown is expected in the GDP growth in FY 2016-2017 to 6.8 percent.

According to the WB Update, growth is expected to recover in FY 2017-2018 to 7.2 percent and is projected

- Completed "Penchalakona to Yerpedu section under NH IV" 121 days ahead of scheduled date of completion.
- Sub-division of equity shares of the company from 1 share of FV ₹ 10/- into 5 equity shares of ₹ 2 to improve liquidity.

Timely and smooth implementation of landmark reforms such as the GST, new code to deal with bankruptcies, as well as decisive action to resolve the NPA challenge of public sector banks, is crucial to enhance the economy's potential growth, says the May 2017 edition of the WB Indian Development Update.



to gradually increase to 7.7 percent in FY 2019-2020.

According to WB, India remains the fastest growing economy in the world and the reform momentum continues. GST has been implemented in the fiscal year, and is expected to yield substantial growth dividends from higher efficiencies, and raise more revenues in the long term. The WB report published in May 17 says the fundamentals of the Indian economy remain strong, with robust economic growth, strong fiscal consolidation. low current account deficit, higher agricultural output, growing FDI, low inflation and higher wages in rural areas. Favorable monsoons boosted agriculture and rural consumption, while urban consumption remained robust and exports rebounded in the third quarter of 2016-2017.

Timely and smooth implementation of landmark reforms such as the GST, new code to deal with bankruptcies, as well as decisive action to resolve the NPA challenge of public sector banks, is crucial to enhance the economy's potential growth, says the May 2017 edition of the WB Indian Development Update.

#### Indian Economy Key Forecasts Fy 17-18

India is expected to be the fastest growing economy in the world in 2017-18 and will be a key driver for global growth, according to the International Monetary Fund (IMF). Mediumterm growth prospects are favorable, with growth forecast to rise to about 8 per cent due to the implementation of key reforms like GST, loosening of supply-side bottlenecks, and appropriate fiscal and monetary policies.

#### Indian Infrastructure Sector:

The sector is highly responsible for propelling India's overall development and enjoys intense focus from Government for initiating policies that would ensure time-bound creation of world class infrastructure in the country. Infrastructure sector includes power, bridges, dams, roads and urban infrastructure development. In 2016, India jumped 19 places in World Bank's Logistics Performance Index (LPI) 2016, to rank 35th amongst 160 countries.

India needs ₹ 31 trillion (US\$ 454.83 billion) to be spent on infrastructure development over the next five years, with 70 per cent of funds needed for power, roads and urban infrastructure segments. India is also witnessing significant interest from international investors in the infrastructure space.

Union budget 2017-18 is a positive step forward for India because it has focused on increasing consumption and enabling infrastructure development. It continues to place emphasis on infrastructure development with an increased outlay of ₹ 3,961 billion. The finance minister has announced a 25% increase in allocations for infrastructure over last year. This will surely have a salutary effect on the economy, creating new employment and income-generation opportunities.

One also believes that surplus liquidity in the banking system, spawned by demonetization, will push banks to lower their lending rates and in turn increase the access to credit. This may have a multiplier effect on economic activity, increase consumer spending and create additional demand.

#### Infrastructure - Key Forecasts:

For a massive country such as India, improvement in infrastructure is a necessity. India's plan to invest as much as ₹ 3.96 trillion in the current financial year to bankroll its new integrated infrastructure plans comprising roads, railways, waterways and civil aviation.

A case in point is roads. Removal of infrastructure bottlenecks is seeing an increase in road construction now, with contracts being awarded rising to over 4,000 km in financial year 2016 and beyond. Also, with just 24% of the National Highway network being fourlane or more, the scope for improvement is immense. Other initiatives such as metro railways are expected to add nearly 500 km of railway lines in metro cities and beyond.

Due to many problems in the PPP Annuity, PPP Toll and EPC models in the previous years, during early 2016 Government of India introduced Hybrid Annuity Model (HAM). Here, hybrid annuity means the first 40% payment is made as fixed amount in five equal installments during construction period, whereas the remaining 60% is paid as variable annuity amount after the completion of the project depending upon the value of assets created and the performance of the developer. As the government pays only 40%, during the construction stage, the developer should find money for the remaining amount. Here, he has to raise the remaining 60% in the form of equity or loans. There is no toll right for the developer. Under HAM, Revenue collection would be the responsibility of the National Highways Authority of India (NHAI).

#### **Company Overview**

KNR Constructions Limited (KNRCL) with its strong and timely executional capabilities, over the last two decades, leveraged its experience and established its market position in infrastructure projects. With Large fleet of sophisticated construction equipments, KNRCL's hallmark of performance is its ability to execute with quality, technically complex and high value projects across segments such as expressways, national highways, state highways, flyovers, bridges in addition to irrigation projects and water management projects. With its pan India presence in more than 12 states, KNRCL is positioned itself to take advantage of emerging infra sector opportunities and poised for a quantum leap.

#### **Major Projects Awarded**

As on March 31, 2017 order book stood at ₹ 37,689 million comprising ₹ 32,085 million in road sector and ₹ 5,571 million in irrigation projects and ₹ 33 millon in other projects with 53% Central Government Projects, 39% State Government Projects and 8% International Projects and others.

During the Financial Year 2016-17, the Company has the secured orders of ₹ 17,580 millions, mainly mentioned below:-

Project	Project Award Date	Project Completion Period	Client	Value (₹ in Million)
Four laning of Hubli-Hospet Section of Nh-63 in the state of Karnataka on EPC Mode, Project Start from Km 128.850 to Km 272.571 in the name of BSCPL-KNR (JV)	8 August, 2016	36 months from the appointed date	National Highways Authority of India	13,347 (KNRCL's share 6,674)

#### **Other Operational Highlights**

The Company has received Bonus of ₹ 60 million for completing of Penchalakona to Yerpedu Road Project 121 days ahead of schedule date of completion.

The Company has featured in "The Fortune India Next 500: India's Top Midsize Companies" List released in July 2017. KNRCL is ranked 248 in terms of Revenues and 82 in terms of Profits (FY16).

NHAI has approved in its meeting held on July 13, 2017 for 100% PCOD of Muzaffarpur-Barauni Road Project subject to execution of Supplementary Agreement.

#### **Risk and Risk Mitigation**

- 1. Competition Risk - With increased project awarding by the government, the road and construction industry is expected to attract several domestic as well as international players. This increase in competition may lead to an aggressive bidding environment, resulting in price cut and low operating margins as well as lower market share of project awards. Risk Mitigation - With two decades of industry experience and led by a proven management team, who have honed their project managing skills right from the drawing board to the final execution, the Company is confident of meeting present and future competition and enjoy continued growth. To further mitigate this risk, where considered prudent, the Company forms strategic partnerships and joint ventures with quality players. This facilitates synergies both in the financial and technical arenas and enables it to compete with the larger players.
- 2. Slow-down in Road Sector Any slowdown on part of the government to award road projects could adversely affect growth prospects. Risk Mitigation - The present government has taken focused steps to ensure that infrastructure creation moves at an accelerated pace, thus reducing the possibility of this risk to a considerable extent. Moreover, the Company already has sufficient order backlog to ensure growth momentum in the medium term.
- 3. **Construction Risk** – Infrastructure projects involve complex design and engineering, significant procurement of equipment and supplies and extensive construction management and other activities conducted over extended time periods, sometimes in remote locations. This could lead to cost-time overruns, thereby impacting profitability. Risk Mitigation - KNRCL with its vast experience of project management, balanced capital structuring and efficient cost control measures is well geared to mitigate this risk. Further, inhouse repository of specialised construction equipment reduces dependence on external sources, expedite execution and sustain margins.

- 4. Raw Material Risk Increase in the cost of raw materials, particularly steel and cement, or their unavailability over the tenor of the contract can impact schedules and profit margins. Risk Mitigation The Company enters into long term arrangement with suppliers for requisite raw materials for the tenure of the project, thus guaranteeing a continuous flow. Backward integration by sourcing aggregates from its mines, for road projects under execution also enables it to control costs. Also, leveraging its industry experience, the Company effectively supervises the availability of raw materials thus keeping the cost escalation risk to a minimum.
- 5. Interest Rates Rising interest rates during the life span of a project, fuelled by inflation, can decrease profit margins. Risk Mitigation – The Company factors this risk into the cost of project before bidding for it. Despite this, the Company is open to resorting to interest rate hedging in case the need arises.
- 6. Traffic Growth Risk Revenue from the Company's Toll-based BOT projects are subject to risks associated with unpredictability of traffic growth. Risk Mitigation – The Company's operational toll-based BOT project caters to traffic plying between South India's economically vibrant cities and towns. Major industries are also located on this stretch. With the anticipated uptick in economic activity, commercial traffic is expected to maintain a positive growth momentum, thus reducing the possibility of low toll revenues.
- 7. Regulatory Risk - The complex nature of infrastructure projects means that the Company has to interface with various regulatory authorities throughout the project life cycle, making them especially vulnerable to regulatory action. These requirements are complex and subject to frequent changes as well as new restrictions. Failure to comply with these requirements may result in significant liability to the Company. Risk Mitigation - To deal with this risk effectively, the Company has a regulatory compliance review mechanism in place. Through this the Company gets regular updates and makes changes in its compliance on a real time basis.
- 8. Political Risk Political disharmony can interrupt or disturb the settled commercial terms of a project, as infrastructure projects with their high visibility have a strong element of public interest. Risk Mitigation - With greater thrust on infrastructure by successive

governments, this risk has been alleviated to a considerable extent. Further to ensure minimal intrusion from the political machinery, the Company ensures that its work speaks for itself. Also, years of experience in working with various Governments and its agencies in its life span, has made KNRCL fully capable of handling any changes in the political setup.

#### **Highlights of Financial Performance**

#### Revenues

The total income from the operations of the company for FY 2016-17 of ₹ 15,410.5 million has grown by 71% over the year, compared to ₹ 9,025.5 millions for FY 2015-16.

#### **Profits**

The Earnings before Interest, Depreciation, Taxes and Amortization (EBIDTA) for FY 2016-17 is ₹ 2,295.8 million, accounting for 14.90% of the revenue as against 16.94% in FY 2015-16, mainly due to share of profit of ₹ 148.0 million in one of the Joint Venture Operations has been recorded in the year FY 2015-16.

The Profit after Tax for FY 2016-17 at ₹ 1,572.5 million is 10.20% of revenue, compared to ₹ 1,610.7 million, which constituted 17.85% of the revenue in 2015-16. There is a decrease in Profit after Tax mainly:

- a) During the year the Company has entered a Share Purchase Agreement for sale of its equity in two BOT annuity projects and correspondingly impairment in value of investment to the tune of ₹ 108.6 million has been provided. In percentage it accounts for 0.70% of revenue.
- b) There is a refund of income tax for AY 2009 -10 to 2012- 13 to the tune of ₹ 437.2 million recorded in FY 2015-16 on account of relief received from CIT (Appeals) in respect of deduction of profits under Section 80 IA of the Income Tax Act for the eligible projects executed, which has been later upheld by the ITAT, Hyderabad. In percentage terms, it accounts for 4.84% of the revenue.
- c) Other income for FY 2015-16 is up by on account of interest on Income Tax refund to the tune of ₹ 117.2 million and on percentage terms, it accounts for 1.30% of the revenue.
- d) Other Operating Income is up in FY 2015-16 by on account of share of profit to the tune of ₹ 148.0 million. In Percentage terms, it accounts for 1.64% of the revenue.

#### Loan Funds

The total secured loans by way of working capital, cash credit, hire purchase loans for fixed assets and un secured loans at the end of the year March 31, 2017 was ₹ 1,440.5 million compared to ₹ 1,167.5 million as on March 31, 2016. The net increase of ₹ 273 million is basically due to infusion of additional fund by the Promoter to pay off the debt of the one of the Project Company and finance of the hire purchase loans for fixed assets needs, necessitated by a rapid growth in the revenue during the year.

As on March 31, 2017, the debt-equity ratio was at same 0.16 as compared to last year. The debt-equity ratio remains in the comfort zone.

Interest and Finance Costs for FY 2016-17 is ₹ 218.99 million, accounting for 1.42% of revenue. In the previous year, interest and finance costs were 1.47% of revenue at ₹ 132.4 million. This is an indicator of improved debt-equity and better management of funds and cash flow of the Company.

#### **Net Worth**

The Net Worth has gone up from ₹ 7,377.1 million to ₹ 8,954.7 million in the FY 2016-17 thereby recording an increase of about 22%.

#### Property, Plant and Equipment

The gross property, plant and equipment as on March 31, 2017 was  $\gtrless$  6,401.7 million compared to  $\gtrless$  5,136.3 million on March 31, 2016, an incremental asset acquisition of  $\gtrless$  1,502.9 million during the FY 2016-17. The Company is making conscious efforts to increase the property, plant and equipment base so as to increase the element of mechanization in the execution of projects to reduce manpower cost and for completion of projects even ahead of the time schedule.

#### **Human Resources**

The Human Resource (HR) strategy at KNRCL is focused on creating a performance-driven culture in the Company, where innovation is encouraged, performance is recognised and employees are motivated, to realize their potential. Company's HR department co-creates all HR strategies along with senior management and BOD so as to influence change, attract talent and build capabilities. HR department is fully specialized to respond to varied human resource needs of KNRCL's business units to enable each division to maintain the human strategic advantage. The Company employed a total of 1,017 employees during the year.

#### **Cautionary Statement**

Statements in the Management Discussion and Analysis describing the KNRCL's objectives, projections, estimates, expectations may be forward-looking statements. Actual results may differ materially from those expressed or implied. Important factors that could make difference to the KNRCL's operations include economic conditions in which the KNRCL operates, change in government regulations, tax laws, statutes and other incidental factors.

# Notice

Notice is hereby given that the 22nd Annual General Meeting of KNR Constructions Limited will be held on Thursday the 28th day of September 2017 at 11.00 AM at Hotel Mapple Emerald, NH – 8, Rajokri, New Delhi - 110 038

#### **Ordinary Business**

1 To receive, consider and adopt

- (a) the audited Statement of Profit and Loss for the financial year ended March 31, 2017 and the Balance Sheet as on that date together with the Report of the Board of Directors and Auditors thereon; and
- (b) the audited consolidated Statement of Profit and Loss for the financial year ended March 31, 2017 and the Balance Sheet as on that date.
- 2 To declare Dividend of ₹ 0.50 Per Equity shares of ₹ 2.00 Each to the Shareholders for the financial year 2016-2017
- 3 To appoint a Director in place of Shri K Jalandhar Reddy (DIN:00434911), who retires by rotation and being eligible, offers himself for reappointment
- 4 To consider and if thought fit to pass with or without modification, the following resolution as an Ordinary Resolution

"RESOLVED THAT, pursuant to Section 139, 142 and other applicable provisions, if any, of the Companies Act, 2013 and the Companies(Audit and Auditors) Rules, 2014 as amended from time to time, pursuant to the recommendations of the audit committee of the Board of Directors, M/s. K.P. Rao & Co., Chartered Accountants (Firm Reg. No. 003135S) be and is hereby appointed as statutory auditors of the company in place of the retiring auditors M/s. Sukumar Babu & Co., Chartered Accountants (Firm Registration No. 004188S) to hold office from the conclusion of this Annual General Meeting ("AGM") till the conclusion of the 27th AGM to be held in the year 2022 (subject to ratification of their appointment at every AGM if so required under the Act) at such remuneration and out of pocket expenses as may be decided by the Executive Finance Committee of the company."

#### **Special Business**

5. To approve the remuneration of the Cost Auditors for the financial year ending March 31, 2018 and in this regard to consider and if thought fit, to pass, with or without modification(s), the following resolution as an **Ordinary Resolution** 

"RESOLVED THAT pursuant to the provisions of Section 148 and all other applicable provisions of the Companies Act, 2013 and the Companies (Audit and Auditors) Rules, 2014 (including any statutory modification(s)) or re-enactment thereof, for the time being in force, M/s K.K Rao & Associates, Cost Auditors to audit the Cost records maintained by the Company for the financial year ending March 31, 2018, on a remuneration of ₹ 300,000 excluding taxes as may be applicable, be and is hereby ratified."

#### By Order of the Board of Directors

M. V. Venkata Rao

Company Secretary

Place: Hyderabad Date: 14-08-2017

#### Notes:

- a. The Register of Members and the Share Transfer Books of the Company will remain closed from Saturday, the 23rd September 2017 to Thursday the 28th day of September 2017 (both days inclusive) for the purpose of Annual General Meeting.
- b. Explanatory Statement as required under Section 102(2) of the Companies Act, 2013 is annexed.
- c. A MEMBER ENTITLED TO ATTEND AND VOTE AT THE MEETING IS ENTITLED TO APPOINT A PROXY TO ATTEND AND VOTE INSTEAD OF HIMSELF AND A PROXY NEED NOT BE A MEMBER.
- d. The instrument appointing a proxy must be deposited with the Company at its Registered Office not less than 48 hours before the time for holding the Meeting.
- e. Corporate Members intending to send their authorized representatives to attend the Meeting are requested to send a certified copy of the Board Resolution authorizing their representatives to attend and vote on their behalf at the Meeting.
- f. The Company's Registrar and Transfer Agents for its share registry work (Physical and Electronic) are Link Intime India Private Limited (RTA).
- g. Members can avail of the facility of nomination in respect of securities held by them in physical

form pursuant to the provision of Section 72 of the Companies Act, 2013. Members desiring to avail of this facility may send their nomination in the prescribed duly filled-in to RTA. Members holding shares in electronic mode may contact their respective Depository Participant (DP) for availing this facility.

- h. Members are requested to
  - intimate to the DP, changes, if any, in their registered addresses and/or changes in their bank account details, if the shares are held in dematerialized form.
  - intimate to the Company's RTA, changes if any, in their registered addresses, in their bank account details, if the shares are held in physical form (share certificates).
  - consolidate their holdings into one folio in case they hold Shares under multiple folios in the identical order of names.
  - dematerialize their Physical Shares to Electronic Form (Demat) to eliminate all risks associated with Physical Shares. Our Registrars and Transfer Agents viz., Link Intime India Private Limited, may be contacted for assistance, if any, in this regard.
- i. The Securities and Exchange Board of India has made it mandatory for all companies to use the bank account details furnished by the Depositories for payment of dividend through Electronic Clearing Service (ECS) to investors wherever ECS and bank details are available. In the absence of ECS facilities, the Company will print the bank account details, if available, on the payment instrument for distribution of dividend. The Company will not entertain any direct request from Members holding shares in electronic mode for deletion of/change in such bank details.
- j. Members are requested to refer to the Corporate Governance Report for information in connection with the unpaid / unclaimed dividend liable to be transferred to Investor Education and Protection Fund (IEPF) administered by the Central Government.
- k. Brief resume of Directors including those proposed to be appointed / re-appointed, nature of their expertise in specified functional areas, names of companies in which they hold directorships and memberships / chairmanships of Board Committees, shareholding and

relationships between directors inter-se as stipulated under LODR Regulations Exchanges, are provided in the Corporate Governance Report forming part of the Annual Report.

l. In order to save the natural resources Members are requested to register their e-mail address/ addresses with the Depository Participants, if the shares are held in dematerialized form and with the Company's Registrar & Transfer Agent if the shares are held in physical form, in case you have not registered your email ids till now.

In compliance with the provisions of Section 108 of the Companies Act, 2013, the Members are provided with the facility to cast their vote electronically, through the remote e-voting services provided by Central Depository Services (India) Limited (CDSL), on all resolutions set forth in this Notice.

The instructions for e-voting are as under:

The voting period begins on Monday, 25th September, 2017 (9.00 a.m. IST) and ends on Wednesday, 27th September, 2017 (5.00 p.m. IST). During this period, shareholders of the Company, holding shares either in physical form or in dematerialized form, as on the cut-off date of 22nd September, 2017, may cast their vote electronically. The remote e-voting module shall be disabled by CDSL for voting thereafter.

The Notice of AGM of the Company can be downloaded from www.cdslindia.com and www.knrcl.com

- A. In case of members receiving e-mail (for Members whose e-mail addresses are registered with the Company/Depositories):
  - (i) The shareholders should log on to the e-voting websitewww.evotingindia.com.
  - (ii) Click on Shareholders
  - (iii) Now Enter your User ID
    - a. For CDSL: 16 digits beneficiary ID,
    - b. For NSDL: 8 Character DP ID followed by 8 Digits Client ID,
    - c. Members holding shares in Physical Form should enter Folio Number registered with the Company.
  - (iv) Next enter the Image Verification as displayed and Click on Login.
  - (v) If you are holding shares in demat form and had logged on to www.evotingindia. com and voted on an earlier voting of any company, then your existing password is to be used.

For Members holding shares in Demat Form and Physical Form
Enter your 10 digit alpha-numeric *PAN issued by Income Tax Department (Applicable for both demat shareholders as well as physical shareholders)
• Members who have not updated their PAN with the Company/ Depository Participant are requested to use the sequence number which is printed on Attendance Slip indicated in the PAN Field.
Enter the Date of Birth as recorded in your demat account or in the company records for the said demat account or folio in dd/mm/ yyyy format.
Enter the Dividend Bank Details as recorded in your demat account or in the company records for the said demat account or folio.
• Please enter the DOB or Dividend Bank Details in order to login. If the details are not recorded with the depository or company please enter the member id / folio number in the Dividend Bank details field as mentioned in instruction (iii)

(vi) If you are a first time user follow the steps given below

- (vii) After entering these details appropriately, click on "SUBMIT" tab.
- (viii) Members holding shares in physical form will then reach directly the Company selection screen. However, members holding shares in demat form will now reach 'Password Creation' menu wherein they are required to mandatorily enter their login password in the new password field. Kindly note that this password is to be also used by the demat holders for voting for resolutions of any other company on which they are eligible to vote, provided that company opts for e-voting through CDSL platform. It is strongly recommended not to share your password with any other person and take utmost care to keep your password confidential.

- (ix) For Members holding shares in physical form, the details can be used only for e-voting on the resolutions contained in this Notice.
- (x) Click on the EVSN for the relevant <KNR Constructions Limited > on which you choose to vote.
- (xi) On the voting page, you will see "RESOLUTION DESCRIPTION" and against the same the option "YES/NO" for voting. Select the option YES or NO as desired.

The option YES implies that you assent to the Resolution and option NO implies that you dissent to the Resolution.

- (xii) Click on the "RESOLUTION FILE LINK" if you wish to view the entire Resolution details.
- (xiii) After selecting the resolution you have decided to vote on, click on "SUBMIT". A confirmation box will be displayed.

If you wish to confirm your vote, click on "OK", else to change your vote, click on "CANCEL" and accordingly modify your vote.

- (xiv) Once you "CONFIRM" your vote on the resolution, you will not be allowed to modify your vote.
- (xv) You can also take out print of the voting done by you by clicking on "Click here to print" option on the Voting page.
- (xvi) If Demat account holder has forgotten the changed password then enter the User ID and the image verification code and click on Forgot Password & enter the details as prompted by the system.
- (xvii) Note for Non Individual Shareholders and Custodians
  - Non-Individual shareholders (i.e. other than Individuals, HUF, NRI etc.) are required to log on to www. evotingindia.com and register themselves as Corporates.
  - A scanned copy of the Registration Form bearing the stamp and sign of the entity should be emailed to helpdesk.evoting@cdslindia.com.
  - After receiving the login details a compliance user should be created using the admin login and password.

The Compliance user would be able to link the account(s) for which they wish to vote on.

- The list of accounts should be mailed to helpdesk. evoting@cdslindia.com and on approval of the accounts they would be able to cast their vote.
- A scanned copy of the Board Resolution and Power of Attorney (POA) which they have issued in favour of the Custodian, if any, should be uploaded in PDF format in the system for the scrutinizer to verify the same.

In case you have any queries or issues regarding e-voting, you may refer the Frequently Asked Questions ("FAQs") and e-voting manual available at www.evotingindia.com, under help section or write an email to helpdesk.evoting@cdslindia.Com

### B. In case of members receiving the physical copy: Please follow all steps from sl. no. (i) to sl. no.

(xvii) above to cast vote.

#### C. Other instructions:

- i. The voting rights of Members shall be in proportion to their shares of the paid up equity share capital of the Company as on 22nd September 2017.
- Mr. Vikas Sirohiya, Practicing Company Secretary (ACS: 15116 CP:5246) and Partner M/s. P S Rao & Associates, Company Secretaries has been appointed as the Scrutinizer to scrutinize the e-voting process in a fair and transparent manner.
- iii. The facility for voting, either through electronic voting system or ballot or polling paper shall also be made available at the meeting and Members attending the meeting who have not already cast their vote by remote e-voting shall be able to exercise their right at the meeting.
- iv. Members who have cast their vote by remote e-voting prior to the meeting may also attend the meeting but shall not be entitled to cast their vote again.

- v. The results declared along with the Scrutinizer's Report shall be placed on the Company's website www.knrcl.com and on the website of CDSL and communicated to the BSE Limited (BSE), and the National Stock Exchange of India Limited (NSE) where the shares of the Company are listed.
- vi. Any person who acquires shares of the Company and becomes member of the Company after dispatch of the Notice and holding shares as on the cut -off date i.e. 22nd September 2017 may follow the same procedure as mentioned above for e-Voting. However, if you are already registered with CDSL for remote e-voting then you can use your exiting password for casting your vote.

## Explanatory statement setting out material facts as required by section 102 (2) of the companies act, 2013

#### Item No. 5

Pursuant to the recommendation of the Audit Committee, the Board of Directors had at its meeting held on 14th August 2017, approved the reappointment of the Cost Auditors, M/s. K.K Rao & Associates, Cost Accountants and remuneration payable to them, as set out in the Resolution under this Item of the Notice.

In accordance with Rule 14 of Companies (Audit and Auditors) Rules 2014, the appointment of and remuneration payable to the Cost Auditors requires ratification by the Shareholders and hence this resolution is put for the consideration of the shareholders.

None of the Directors, Key Managerial Personnel of the Company and their relatives is concerned or interested in the Resolution.

Your Directors recommend the Resolution for your approval.

By Order of the Board of Directors

M. V. Venkata Rao Company Secretary

Place : Hyderabad Date : 14-08-2017

# **Directors' Report**

#### **Dear Members**,

Your Directors are pleased to present the Twenty Second Annual Report and the Company's audited financial statement for the financial year ended March 31, 2017.

#### **Financial Results**

The Company's financial performance, for the year ended March 31, 2017 is summarised below:

(₹ in Lakhs)

Particulars	Year Ended March 31, 2017	Year Ended March 31, 2016
Total revenue (including other income)	157,132.83	93,426.92
Profit before interest and depreciation	24,898.89	18,462.43
Less: Interest and financial charges	2,189.88	1,323.74
Profit Before depreciation	22,709.01	17,138.69
Less: Depreciation and amortization	6,387.32	4,225.34
Profit before tax	16,321.69	12,913.35
Provision for tax (including Deferred Tax)	596.59	-3,193.99
Profit after tax	15,725.10	16,107.34
Profit brought forward from previous year	55,524.67	40,094.29
Profit available for appropriation	71,249.77	56,201.63
Appropriations:		
Dividend	-	562.46
Dividend tax	-	114.50
Balance carried forward	71,249.77	55,524.67
Paid Up capital	2,812.35	2,812.35
Other Equity	86,735.09	70,958.75

#### Results of operations and the state of company's affairs

The highlights of the Company's performance are as under:

Revenue from operations ₹ 1,53,254.15 Lakhs

PBDIT(Excluding Other Income) increased by 50.15 % to ₹ 22,957.96 Lakhs

Profit before Tax increased by 34.81% to ₹ 17,408.33 Lakhs

Cash Profit increased by 8.75% to ₹ 22,112.42 Lakhs

Net Profit decreased by 1.90% to ₹ 15,776.34 Lakhs

The order book position as on March 31, 2017 stands at ₹ 3,76,891.94 Lakhs.

#### Reserves

The Company is not proposing to transfer any amount to the General Reserves of the Company out of the profits made during the year. The total Other Equity (including securities premium Reserves, General Reserves, Surplus in statement of profit and loss and other comprehensive income) as on March 31, 2017 is ₹ 86,735.09 Lakhs as against the Paid-up capital of ₹ 2,812.35 Lakhs

#### **Dividend**

The Board of Directors has recommended final dividend of ₹ 0.50 per Equity Share of ₹ 2.00 Each for the financial year ended March 31, 2017, amounting to ₹ 703.09 Lakhs subject to approval of the shareholders. The dividend will be paid to the members whose names appear in the Register of Members as on 22nd September 2017 in respect of shares held in the dematerialized form, it will be paid to members whose names are furnished by National Securities Depository Limited and Central Depository Services (India) Limited as beneficial owners as on that date. The dividend recommended by your Directors, if approved at the ensuring Annual General Meeting by the Shareholders would be paid within the stipulated time.

The dividend payout for the year under review has been formulated in accordance with the Company's policy linked with long term performance, keeping in view the company's need for capital for its growth plans and the intent to finance such plans through internal accruals to the maximum.

#### **Management Discussion and Analysis Statement**

Management's Discussion and Analysis report for the year under review as stipulated under Regulation 34(2) (e) SEBI (LODR) Regulation, 2015 of the LODR Regulations 2015 is presented in a separate section forming part of the Annual report

#### Transfer to the Investor Education and Protection Fund

In terms of Section 125 of the Companies Act, 2013, an amount of ₹ 70786/- being unclaimed dividend for the Financial Year 2008-2009 was transferred to the Investor Education and Protection fund (IEPF) established by the Central Government during the year under review.

#### **Subsidiaries, Joint Ventures and Associate Companies**

During the year under review, no companies have become or ceased to be company's subsidiaries and during the year the no new Joint Ventures were entered by the company as per the provisions of section 129 of the Companies Act, 2013 read with Companies (Accounts) Rules, 2014, a separate statement containing the salient features of the financial statements of the subsidiary Companies and Joint Ventures is prepared in Form AOC-1 and it forms part of the consolidated financial statements and hence not repeated here for the sake of brevity.

The Policy for determining material subsidiaries as approved by the Board may be accessed on the Company's website: www.knrcl.com

#### **Consolidated Financial Statements**

The consolidated financial statements, in terms of Section 129 of the Companies Act, 2013 and pursuant to Regulation 33 of SEBI(LODR) Regulations 2015 and prepared in accordance with Accounting Standard 21 as specified in the Companies (Accounting Standards) Rules, 2014 forms a part of this annual report.

As per the provisions of Section 136 of the Companies Act, 2013, the Company has placed separate audited accounts of its Subsidiaries on its website www.knrcl. com and copy of separate audited accounts of its Subsidiaries will be provided to the members at their request.

#### **Directors' Responsibility Statement**

Pursuant to the requirements under Section 134 (3) (c) of the Companies Act, 2013, with respect to Directors' Responsibility Statement, Your Directors hereby confirmed that:

- (a) in the preparation of the annual accounts for the year ended March 31, 2017, the applicable accounting standards read with requirements set out under Schedule III to the Act, have been followed and there are no material departures from the same;
- b) the Directors have selected such accounting policies and applied them consistently and made judgments and estimates that are reasonable and prudent so as to give a true and fair view of the state of affairs of the Company as at March 31, 2017 and of the profit of the Company for the year ended on that date;
- c) the Directors have taken proper and sufficient careforthemaintenanceofadequateaccounting records in accordance with the provisions of the Act for safeguarding the assets of the Company and for preventing and detecting fraud and other irregularities;
- d) the Directors have prepared the annual accounts on a 'going concern' basis;
- e) the Directors have laid down internal financial controls to be followed by the Company and that such internal financial controls are adequate and are operating effectively; and
- f) the Directors have devised proper systems to ensure compliance with the provisions of all applicable laws and that such systems are adequate and operating effectively.

#### **Corporate Governance**

The Company is committed to maintain the highest standards of corporate governance and adhere to the corporate governance requirements set out by SEBI. The report on Corporate Governance as stipulated under the LODR Regulations forms an integral part of this Report. The requisite certificate from the Auditors of the Company confirming compliance with the conditions of corporate governance is attached to the report on Corporate Governance.

#### Corporate Social Responsibility (CSR)

The Corporate Social Responsibility Committee (CSR Committee) has formulated and recommended to the Board, a Corporate Social Responsibility Policy (CSR Policy) indicating the activities to be undertaken by the Company, which has been approved by the Board.

The CSR Policy may be accessed on the Company's website at the link: http://www.knrcl.com/images/knrcl\_CSR.pdf

Name	Designation	Category
Shri L. B. Reddy	Chairman	Non-Executive and Independent Director
Shri B. V. Rama Rao	Member	Non-Executive and Independent Director
Shri K. Jalandhar Reddy	Member	Executive and Non-Independent Director

#### **Composition of the CSR Committee**

The Company has identified three focus areas of engagement which are as under:

- Promoting education, including special education and employment enhancing vocation skills especially among children, women, elderly and the differently abled and livelihood enhancement projects
- 2. Rural development projects
- Promoting gender equality, empowering women, setting up homes and hostels for women and orphans; setting up old age homes, day care centres and such other facilities for senior citizens and measures for reducing inequalities faced by socially and economically backward groups;

The Company as part of its Corporate Social Responsibility (CSR) initiative, undertook projects like promotion of education in rural areas, infrastructure and maintenance and renovation of old age homes.

The Annual Report on CSR activities is annexed herewith as "Annexure I" to this report and CSR Policy is posted on the website of the Company and the web link is http://www.knrcl.com/images/knrcl\_CSR.pdf

#### Directors

In accordance with the requirements of the Companies Act, 2013 Shri K Jalandhar Reddy, Director of the Company is liable to retire by rotation at the Annual General Meeting and, being eligible, offer themselves for reappointment at the ensuring Annual General Meeting.

Brief resume of the Director proposed to be reappointed, nature of their expertise in specific functional areas, names of the companies in which they hold directorships and relationships between directors inter-se, as stipulated under LODR Regulations entered with the Stock Exchanges in India, are provided in the Report on Corporate Governance.

The Company has received declarations from all the Independent Directors of the Company confirming that they meet with the criteria of independence as prescribed both under the Act and LODR Regulations entered with the Stock Exchanges.

The Company has devised a Policy for performance evaluation of Independent Directors, Board, Committees and other individual Directors which include criteria for performance evaluation of the non-executive directors and executive directors.

The Board of Directors has complete access to the information within the Company. Independent Directors have the freedom to interact with the Company's management. Interactions happen during Board / Committee meetings, when MD / ED are asked to make presentations about performance of the Company to the Board. Apart from this, they also have independent interactions with the Statutory Auditors, the Internal Auditors and external advisors appointed from time to time. Further, they meet without the presence of any management personnel and their meetings are conducted informally to enable the Independent Directors to discuss matters pertaining to the Company's affairs and put forth their combined views to the Board of Directors of the Company.

#### **Statutory Auditors**

M/s. Sukumar Babu & Co., Chartered Accountants, Statutory Auditors of the Company retires at the conclusion of the ensuing Annual General Meeting. As per the provisions of Section 139(2) of the Companies Act, 2013, a transition period of 3 years from the Commencement of the Companies Act, 2013 is provided to appoint a new Auditor when the existing Auditor's firm has completed tenure of Ten Years or more as on the date of commencement of the Companies Act, 2013.

M/s. K.P. Rao & Co., Chartered Accountant, have

consented to the said appointment as statutory auditors of the Company and confirmed that the appointment, if made, would be within the limits specified under the section 141 of the Companies Act, 2013. They have further confirmed that they are not disqualified to be appointed as statutory auditors of the Company in terms of the provision of the section 139, 141 and 143 of the Companies Act, 2013 read with the provisions of the Companies (Audit & Auditors) Rules 2014.

None of the directors / key managerial personnel of the Company and their relatives are concerned or interested financially or otherwise in the resolution set out at item No. 4 of the Notice for approval of the Members.

The Board recommends the resolution set forth item No. 4 of the Notice for approval of the Members.

#### **Internal Auditor & Controls**

The Board of Directors based on the recommendation of the Audit Committee has re-appointed M/s. K. P. Rao Associates, Chartered Accountants, Hyderabad, as the Internal Auditors of your Company. The Internal Auditors are submitting their reports on quarterly basis. Internal Auditors findings are discussed and suitable corrective actions are taken as per the directions of Audit Committee on an on-going basis to improve efficiency in operations.

The Company's internal control systems are well established and commensurate with the nature of its business and the size and complexity of its operations. The Audit Committee reviews adequacy and effectiveness of the Company's internal control environment and monitors the implementation of audit recommendations. The recommendations/ suggestions of the internal auditors are discussed in the Audit Committee meetings periodically.

#### **Cost Auditors**

In accordance with Section 141 of the Companies Act, 2013 (corresponding Section 233B of the Companies Act, 1956) and the MCA General Circular No. 15/2011 dated April 11, 2011, (as amended vide General Circular No. 36/2012 dated November 6, 2012), the Audit Committee has recommended and the Board of Directors had appointed M/s. K.K. Rao & Associates, Cost Accountants, Hyderabad, being eligible and having sought re-appointment, as Cost Auditors of the Company, to carry out the cost audit for the Company during the financial year 2017-18.

#### **Secretarial Auditor**

In accordance with Section 204 of the Companies Act, 2013 the Board has appointed M/s. VCSR & Associates, Company Secretaries, to conduct Secretarial Audit

for the FY 2016-17. The Secretarial Audit Report for the financial year ended March 31, 2017 is annexed herewith marked as Annexure II to this Report.

#### **Contracts and arrangements with Related parties**

All contracts / arrangements / transactions entered by the Company during the financial year with related parties were in the ordinary course of business and on an arm's length basis. During the year, the Company had not entered into any contract / arrangement / transaction with related parties which could be considered material in accordance with the policy of the Company on materiality of related party transactions.

The Policy on materiality of related party transactions and dealing with related party transactions as approved by the Board may be accessed on the Company's website at the link: http://www.knrcl.com/ images/policy\_on\_materiality.pdf Your Directors draw attention of the members to Notes to the financial statement which sets out related party transactions and disclosures.

## Conservation of energy, technology absorption and foreign exchange earnings and out go

The particulars relating to Conservation of Energy, Technology absorption, Foreign Exchange earnings and outgo as required under section 217 (1) (e) of the Companies Act, 1956 read with Companies (Disclosure of particulars in the Report of Board of Directors) Rules, 1988 are as follows

#### a) Conservation of Energy

The Company has taken suitable measures for conservation of energy. The core activity of the company is civil construction that is not an energy intensive activity.

## b) Technology absorption, Adoption and Innovation

There is no information to be furnished regarding Technology Absorption as your Company has not undertaken any research and development activity in any manufacturing activity nor any specific technology is obtained from any external sources, which needs to be absorbed or adopted.

Innovation is a culture in the Company to achieve cost efficiency in the construction activity to be more and more competitive in the prevailing environment that cannot be quantified.

#### Foreign exchange earnings and out go

Foreign Exchange Inwards - Nil

Foreign Exchange outgo towards

- a) Travel ₹ 15.67 lakhs (P.Y ₹ 5.12 lakhs)
- b) Import of capital goods and Stores & Spares
   ₹ 300.71 lakhs (P.Y ₹ 513.09 Lakhs)
- c) Advance / Loan to Subsidiaries ₹ Nil (P.Y ₹ Nil Lakhs)
- d) Term Loan Repayment and interest ₹ Nil (P.Y
   ₹ Nil Lakhs)

#### **Fixed Deposits**

Your Company has not accepted any deposits covered by the provisions of Section 73 of the Companies Act, 2013 and the Rules framed there under.

#### **Industrial Relations**

Your Directors are happy to report that the Industrial Relations have been extremely cordial at all levels throughout the year. Your Directors record their appreciation for sincere efforts, support and cooperation of all employees being extended from time to time to accelerate the growth of the Company.

#### **Details of Specified Bank Notes**

Details of Specified Bank Note (SBN) held and transacted during the period 08.11.2016 to 30.12.2016 as per the clause (x) in Part I Division I of Schedule III the Companies Act, 2013 are furnished in Note No. 12.3 to the financial statements.

#### **Disclosures**

#### **Audit Committee**

The Audit Committee comprises majority Independent Directors namely Shri L. B Reddy (Chairman), Shri B V Rama Rao, and Shri K Jalandhar Reddy as other members. All the recommendations made by the Audit Committee were accepted by the Board.

#### Vigil Mechanism

The Company has a Vigil mechanism and Whistle blower policy in terms of the LODR Regulations, under which the employees are free to report violations of applicable laws and regulations and the Code of Conduct. Protected disclosures can be made by a whistle blower through a dedicated e-mail, or a letter to the Chairman of the Audit Committee. The Policy on vigil mechanism and whistle blower policy may be accessed on the Company's website at the link: http://www.knrcl.com/images/knrcl\_whistleblower. pdf

#### **Meetings of the Board**

Seven meetings of the Board of Directors were held during the year under review. For further details, please refer report on Corporate Governance of this Annual Report.

#### **Code of Conduct**

A declaration regarding compliance with the code of conduct signed by the Company's Managing Director is published in the Corporate Governance Report which forms part of the annual report.

Particulars of Loans given, Investments made, Guarantees given and Securities provided

Particulars of loans given, investments made, guarantees given and securities provided are provided in the standalone financial statement.

#### **Extract of Annual Return**

Extract of Annual Return of the Company is annexed herewith as Annexure III to this Report.

#### **Particulars of employees**

The information required pursuant to Section 197 read with Rule 5 of The Companies (Appointment and Remuneration of Managerial Personnel) Rules, 2014 in respect of employees of the Company is as follows:

The percentage of increase in remuneration of each Director, Chief Financial Officer and Company Secretary during the financial year 2016-17, ratio of the remuneration of each Director to the median remuneration of the employees of the Company for the financial year 2016-17 and the comparison of remuneration of each Key Managerial Personnel (KMP) against the performance of the Company are as under:

S. No.	Name of Director/KMP and Designation	Remuneration of Director/ KMP for financial year 2016-17 (₹ in lakhs)	% increase in Remuneration in the Financial Year 2016-17	Ratio of remuneration of each Director/ to median remuneration of employees	Comparison of the Remuneration of the KMP against the performance of the Company
1	K Narasimha Reddy Managing Director	360.00	49.48%	240	Profit before Tax and exceptional item
2	K Jalandhar Reddy Executive Director and CFO	240.83	89.33%	161	increased by 34.81% and Profit After Tax
3	M V Venkata Rao Company Secretary	13.01	1.01%	9	and comprehensive income decreased by -1.90% in financial
4	S.Vaikuntanathan, V.P (F&A)	27.00	42.63%	18	Year 2016-17

During the period under review, no employee of the Company is employed throughout the financial year and in receipt of ₹102.00 lakhs or more, or employed for part of the year and in receipt of ₹8.5 lakhs or more a month or was in receipt of remuneration in excess of that drawn by the managing director or whole time director or manager and holds by himself or long with his spouse and dependent children, not less than two percent of the equity shares of the company under Rule 5(2) of Companies (Appointment and Remuneration of Managerial Personnel) Rules, 2014.

Further details of top ten employees in terms of remuneration drawn during the financial year ended March 31, 2017 as required under Rule 5(2) of the Companies (Appointment and Remuneration of Managerial Personnel) Rules, 2014 and as amended are :

S. No.	Name of the Employee & Designation	Age (years)	Qualifica- tion	*Gross Remunera- tion in ₹	Expe- rience (years)	Date of Commence- ment of Employment	Previous Employment	% of holding in the Company
1	Sri K. Narasimha Reddy Managing Director	68	B.A	36,000,000	48 Yrs	11.07.1995	-	32.53%
2	Sri K.Jalandhar Reddy Executive Director & CFO	46	B.E Computers	25,522,729	20 Yrs	11.07.1995	-	13.96%
3	Sri Maj. T.L. Varma Vice President	62	B.E. Civil	4,880,000	38 Yrs	12.07.2011	LANCO	
4	Sri V. Venugopal Reddy Director Projects	41	B.E	4,610,500	17 Yrs	21.08.2000	-	0.09%
5	Sri. S. Vaikuntanathan Vice President (F&A)	63	FCA	2,745,000	37 Yrs	07.01.2016	Vaibhav Jyothi Power	
6	Sri. K. Venkata Ram Rao General Manager (F&A)	43	ACA, ACS	2,479,600	14 Yrs	28.09.2015	RAMKY	
7	Sri. K. Venkateshwarlu Sr. Project Manager	44	M.Tech Civil	2,424,080	22 Yrs	01.02.1999	КМС	
8	Sri. D. Tirupathi Reddy Chief General Manager (Projects)	54	B.Tech Civil	2,390,200	29 Yrs	01.02.1999	КМС	
9	Sri T.R. Rajendra Kumar Senior General Manager	43	B.Tech	1,938,000	20 Yrs	01.05.2010	Matco	
10	Sri D.V. Arun Kumar Project Manager	41	B.Tech	1,709,200	19 Yrs	01.02.2005	IVRCL	

• None of the above employees were relative of any Directors except Shri K Jalandhar Reddy who is son of Shri K Narasimha Reddy.

• All appointments are / were contractual in accordance with terms and conditions as per Company rules.

\* Gross Remuneration includes perquisites and contribution to Provident fund by the employer.

- ii) The median remuneration of employees of the Company during the financial year was ₹ 1.50 lakhs;
- iii) In the financial year, there was increase of 0.81% in the median remuneration of employees;
- iv) There were 1017 employees on the rolls of Company as on March 31, 2017
- v) Relationship between average increase in remuneration and company performance: - The Profit before tax and exceptional items for the financial year ended March 31, 2017 increased by 34.81% whereas the increase in median remuneration was 0.81%
- vi) Comparison of Remuneration of the Key Managerial Personnel(s) against the performance of the Company:

The total remuneration of Key Managerial Personnel was ₹ 640.84 lakhs whereas the Profit before tax was ₹ 16321.69 lakhs in 2016-17

- vii) a) Variations in the market capitalisation of the Company: The market capitalisation as on March 31, 2017 at NSE was ₹ 2,71,039.85 lakhs (₹ 1,43,401.52 lakhs as on March 31, 2016)
  - b) Price Earnings ratio of the Company at NSE was 17.24 as at March 31, 2017 and was 8.90 as at March 31, 2016;
- viii) Average percentage increase made in the salaries of employees other than the managerial personnel in the last financial year i.e. 2016-17 was 25.16% whereas the increase in the managerial remuneration for the same financial year was 54.59%
- ix) The key parameters for any variable component of remuneration availed by the directors: Not applicable
- x) The ratio of the remuneration of the highest paid director to that of the employees who are not directors but received remuneration in excess of the highest paid director during the year – Not Applicable; and
- xi) It is hereby affirmed that the remuneration paid is as per the Remuneration Policy for Directors, Key Managerial Personnel and other Employees.

#### **Policy on Sexual Harassment**

The Company has adopted policy on Prevention of Sexual Harassment of women at Workplace in accordance with The Sexual Harassment of women at Workplace (Prevention, Prohibition and Redressal) Act, 2013. During the year under review, the Company has not received any complaints pertaining to Sexual Harassment.

#### General

Your Directors state that no disclosure or reporting is required in respect of the following items as there were no transactions on these items during the year under review:

- 1. Details relating to deposits covered under Chapter V of the Act.
- 2. Issue of equity shares with differential rights as to dividend, voting or otherwise.
- Issue of shares (including sweat equity shares) to employees of the Company under any scheme save and except ESOP referred to in this Report.
- 4. Neither the Managing Director nor the Wholetime Directors of the Company receive any remuneration or commission from any of its subsidiaries.
- 5. No significant or material orders were passed by the Regulators or Courts or Tribunals which impact the going concern status and Company's operations in future.

#### **Appreciation and Acknowledgements**

Your Directors wish to place on record their gratitude to the Company's shareholders, customers, vendors and bankers for their continued support to KNRCL's growth initiatives. Your Directors also wish to place on record, their appreciation of the contribution made by employees at all levels, who through their competence, sincerity, hard work, solidarity and dedicated support, have enabled your Company to make rapid strides in its business initiatives. Your Directors also thank the Central and State Governments and their various agencies, particularly, the National Highway Authority of India and other Governmental agencies for extending their support during the year, and look forward to their continued support.

On behalf of the Board of Directors of KNR Constructions Limited

K Narasimha Reddy Managing Director K Jalandhar Reddy Executive Director

Place: Hyderabad Date: 14-08-2017

### **ANNEXURE – I**

#### Annual Report on Corporate Social Responsibility (CSR) activities for the FY 2016-17 as per Rule 8 of Companies (Corporate Social Responsibility Policy) Rules, 2014.

1	A brief outline of the Company's CSR policy, including overview of projects or programmes proposed to be undertaken and a reference to the web-link to the CSR policy and projects or programmes	Responsibility in this Report for the
2	Average net profit of the Company for last three financial years	₹ 8,755.87 Lakhs
3	Prescribed CSR Expenditure (two percent of the amount as in item 2 above)	₹ 175.12 Lakhs
4	Details of CSR spent for the financial year 2016-17	Details given below
	Total amount spent for the financial year 2016-17	₹ 27.15 Lakhs
	Cumulative unspent amount (including pervious years)	₹ 147.97 Lakhs
	Manner in which the amount spent during the financial year	Details given below

#### Manner in which the amount spent during the financial year is detailed below:

S No	CSR projects or activities identified	Sector in which the Project is covered	Projects or programs(1) Local area or other (2) Specify the State and district where projects or programs was undertaken	Amount outlay (budget) project or programs wise (₹ in Lakhs)	Amount spent on the projects Sub heads: (1) Direct expenditure on projects or programs (2) Overheads (₹ in Lakhs)	Cumulative expenditure up to the reporting period (₹ in Lakhs)	Amount spent: Direct or through imple- menting agency
1	School fee	Promotion of Education	Hyderabad		8.33	8.33	By the Company
2	CC Road	Rural Infrastructure Development	Dammanpet Village, Warangal	150.00	4.21	141.73	By the Company
3	RO Drinking water facility		Yedula	1.26	1.26	1.26	By the Company
4	School Furniture	Promotion of Education	Yedula	10.85	10.85	10.85	By the Company
5	Sponsorship for Participating in XXII world masters Athletics	Promotion of Sports	Palakkad	2.00	2.00	2.00	By the Company
6	Financial Assistance	Promotion of Education and Health	Palakkad	0.50	0.50	0.50	By the Company
		Total		164.64	27.15	164.67	

#### **Responsibility Statement**

The Responsibility Statement of the Corporate Social Responsibility (CSR) Committee of the Board of Directors of the Company is reproduced below:

"The implementation and monitoring of Corporate Social Responsibility (CSR) Policy, is in compliance with CSR objectives and policy of the Company."

K Narasimha Reddy Managing Director L B Reddy Chairman, CSR Committee

Place : Hyderabad Date : 14-08-2017

### **Annexure II**

#### Secretarial Audit Report for the Financial Year Ended March 31, 2017

To The Members KNR CONSTRUCTIONS LIMITED New Delhi

We have conducted the Secretarial Audit of the compliance of applicable statutory provisions of the Acts, Rules and Regulations as mentioned below and the adherence to good corporate practices by M/s. KNR CONSTRUCTIONS LIMITED (herein called 'the Company'). Secretarial Audit was conducted in a manner that provided us a reasonable basis for evaluating the corporate conducts / statutory compliances and expressing our opinion thereon.

Based on our verification of the Company's books, papers, minute books, forms and returns filed and other records maintained by the Company and also the information provided by the Company, its officers, agents and authorized representatives during the conduct of secretarial audit, We hereby report that in our opinion, the Company has, during the audit period covering the financial year ended on March 31, 2017 complied with the statutory provisions listed hereunder and also that the Company has proper Board-processes and compliance-mechanism in place to the extent, in the manner and subject to the reporting made hereinafter:

We have examined the books, papers, minute books, forms and returns filed and other records maintained by M/s. KNR CONSTRUCTIONS LIMITED ('the Company') for the financial year ended on March 31, 2017 according to the provisions of:

- I. The Companies Act, 2013 (the Act) and the rules made thereunder as applicable;
- II. The Securities Contract (Regulation) Act, 1956 ('SCRA") and the rules made thereunder;
- III. The Depositories Act, 1956 and the Regulations and the Bye-laws framed thereunder;
- IV. Foreign Exchange Management Act, 1999 and the rules and regulations made thereunder;
- V. The following Regulations and guidelines prescribed under the Securities and Exchange Board of India Act, 1992 ('SEBI ACT'):
  - (a) The Securities and Exchange Board of India (Substantial Acquisition of Shares and Takeovers) Regulations, 2011;

- (b) The Securities and Exchange Board of India (Prohibition of Insider Trading) Regulation, 2015 (as amended from time to time);
- (c) The Securities and Exchange Board of India (Issue of Capital and Disclosure Requirements) Regulations, 2009;
- (d) The Securities and Exchange Board of India (Employee Stock Option Scheme and Employee Stock Purchase Scheme) Guidelines, 1999;
- (e) The Securities and Exchange Board of India (Registrars to an Issue and Share Transfer Agents) Regulations, 1993 regarding the Companies Act, 2013 and dealing with client;

We have also examined compliance with the applicable clauses of the following:

- Secretarial Standards issued by the Institute of Company Secretaries of India (ICSI) applicable w.e.f. July 01, 2015
- (ii) The Listing Agreements entered by the company with National Stock Exchange of India and BSE Limited upto 30th November, 2015
- (iii) The Securities and Exchange Board of India (Listing Obligations and Disclosure Requirements) Regulations, 2015 with effect from 1st December, 2015;

During the period under review, the company has complied with the provisions of the Acts, Rules, Regulations, Guidelines, Standards, etc.

The Company has identified the following Industry specific laws are applicable to them:

- 1. The Building and other Construction Workers (Regulation of Employment and Conditions of Service) Act, 1996
- 2. Inter-State Migrant Workmen (Regulation of Employment & Conditions of Service) Act, 1979

We report that during the period under review the Company has complied with the provisions of the Act, Rules, Regulations, Guidelines, etc. mentioned above;

#### We further report that:

The Board of Directors of the Company is duly constituted with proper balance of Executive Directors, Non-Executive Directors and Independent Directors. The Changes in the composition of the Board of Directors that took place during the period under review were carried out in compliance with the provisions of the Act. Adequate notices are given to all directors to schedule the Board meetings, agenda and detailed notes on agenda were sent at least seven days in advance, and a system exists for seeking and obtaining further information and clarifications on the agenda items before the meeting and for meaningful participation at the meeting.

Majority decisions are carried through and as informed by the Company, there were no dissenting views of members of the Board at any Board / Committee meeting held during the financial year.

We further report that we rely on the statutory auditors and other professionals for the compliance by the Company of the applicable financial laws such as direct and indirect tax laws and maintenance of financial records and books of accounts. We further report that there are adequate systems and processes in the Company commensurate with the size and operations of the Company to monitor and ensure compliance with applicable laws, rules, regulations and guidelines.

We further report that during the audit period there were no specific events /actions having a major bearing on the Company's affairs in pursuance of the above referred laws, rules, regulations, guidelines, standards, etc.

> For VCSR & Associates Company Secretaries

Place: Hyderabad Date: 14-08-2017 (Ch.Veeranjaneyulu) Partner CP No. 6392

### (Annexure)

To The Members KNR CONSTRUCTIONS LIMITED New Delhi

Our report of even date is to be read along with this letter.

- Maintenance of secretarial record is the responsibility of the management of the company. Our responsibility is to express an opinion on these secretarial records based on our audit.
- 2. We have followed the audit practices and processes as were appropriate to obtain reasonable assurance about the correctness of the contents of the Secretarial records. The verification was done on test basis to ensure that correct facts are reflected in secretarial records. We believe that the processes and practices, were followed to provide a reasonable basis for our opinion.
- 3. We have not verified the correctness and appropriateness of financial records and Books of Accounts of the company.
- 4. Where ever required, we have obtained the Management representation about the compliance of laws, rules and regulations and happening of events etc.
- 5. The compliance of the provisions of Corporate and other applicable laws, rules, regulations, standards is the responsibility of management. Our examination was limited to the verification of procedures on test basis.

- 6. The Secretarial Audit report is neither an assurance as to the future viability of the company nor of the efficacy or effectiveness with which the management has conducted the affairs of the company.
- 7. We further report that, based on the information provided by the Company its officers, authorized representatives during the conduct of the audit and also on the review of quarterly compliance report by the respective departmental heads/ Company Secretary/Managing Director taken on record by the Board of the Company, in our opinion adequate systems and process and control mechanism exist in the Company to monitor compliance with applicable general laws like labour laws & Environment laws and Data protection policy.
- 8. We further report that the Compliance by the Company of applicable fiscal laws like Direct & Indirect tax laws have not been reviewed in this audit since the same has been subject to review by the statutory financial audit and other designated professionals.

For VCSR & Associates Company Secretaries

Place: Hyderabad Date: 14-08-2017 (Ch Veeranjaneyulu) Partner CP NO. 6392

### **Annexure III**

#### Form No. MGT-9

#### **Extract of Annual Return**

#### as on the financial year ended on March 31, 2017

[Pursuant to section 92(3) of the Companies Act, 2013 and rule 12(1) of the Companies (Management and Administration) Rules, 2014]

#### I. Registration and other details:

(i)	CIN:	L74210DL1995PLC238364
(ii)	Registration Date	11-07-1995
(iii)	Name of the Company	KNR Constructions Limited
(iv)	Category / sub-category of the Company	Public Company / Limited by Shares
(V)	Address of the Registered office and contact details	C-125, Anand Niketan, New Delhi – 110021 +91 40 40268761 / 62, +91 40 40268760 (Fax) INVESTORS@KNRCL.COM, WWW.KNRCL.COM
(vi)	Whether listed company	Yes
(vii)	Name, Address and Contact details of Registrar and Transfer Agent, if any	Link Intime India Pvt. Ltd. C-13, Pannalal Silk Mill Compound, LBS Marg, Bhandup (West) Mumbai - 400078, Maharashtra +91 22 25960320, + 91 22 25960329(Fax) rnt.helpdesk@linkintime.co.in

#### II. Principal business activities of the company

All the business activities contributing 10% or more of the total turnover of the company shall be stated:-

SN	Na	me and Description of main products / services	NIC Code of the Product/service		otal turnover of e company	
1	CONSTRUCTIONS 45 - CONSTRUCTION (45203)				100 %	
Ш.	Part	iculars of holding, subsidiary and asso	ciate companies	-	Attachment A	
IV.	Share holding pattern (equity share capital breakup as percntage of total equity)					
	i)	Category wise shareholding		-	Attachment B	
	ii)	Shareholding of Promoters		-	Attachment C	
	iii)	Change in Promoters' Shareholding		-	Attachment D	
	iv)	Shareholding Pattern of top ten Share	eholders	-	Attachment E	
		(other than Directors, Promoters and	Holders of GDRs and ADRs)			
	v)	Shareholding of Directors and Key Ma	nagerial Personnel	-	Attachment F	
<b>V</b> .	Inde	btedness		-	Attachment G	
VI.	Rem	uneration of directors and key manage	rialpersonnel			
	Α.	Remuneration to Managing Director, V	Vhole-time Directors and/or Manage	er –	Attachment H	
	В.	Remuneration to other directors		-	Attachment I	
	C.	Remuneration to Key Managerial Pers	onnel other than MD/MANAGER/WTI	) –	Attachment J	
VII.	Pena	alties / punishment/ compounding of o	ffences	-	Attachment K	

#### Attachment - A

### III. Particulars of holding, subsidiary and associate companies

S. No	NAME OF THE COMPANY	CIN/GLN	HOLDING/ SUBSIDIARY / ASSOCIATE	% of Holding	Applicable Section
1	KNR Agrotech And Beverages Private Limited	U74999TG2008PTC058829	Wholly owned subsidiary	100%	2 (87)
2	KNR Infrastructure Projects Private Limited	U45200TG2005PTC045323	Wholly owned subsidiary	100%	2 (87)
3	KNR Energy Limited	U40108TG2011PLC074236	Wholly owned subsidiary	100%	2 (87)
4	KNR Walayar Tollways Private Limited	U45209TG2012PTC082527	Wholly owned subsidiary	100%	2 (87)
5	KNRC Holdings and Investments Private Limited (KNRCHIPL)	U465100TG2011PTC077131	Wholly owned subsidiary	100%	2 (87)
6	Patel KNR Heavy Infrastructures Limited	U70102TG2006PLC049949	Associate Company	40%	2 (6)
7	Patel KNR Infrastructures Limited	U45201MH2006PLC162856	Associate Company	40%	2 (6)
8	Mesmeric Software Solutions Private Limited	U72900TG2008PTC058813	Subsidiary of KNRCHIPL	100%	2 (87)
9	Nag Talent Ventures And Infotech Private Limited	U7220TG2005PTC048640	Subsidiary of KNRCHIPL	100%	2 (87)
10	Gradient Estates Private Limited	U70102TG2008PTC062280	Subsidiary of KNRCHIPL	100%	2 (87)
11	Gradient Reality Ventures Private Limited	U70102TG2008PTC062313	Subsidiary of KNRCHIPL	100%	2 (87)
12	Roche Polymers And Additives Private Limited	U24100TG2011PTC072948	Subsidiary of KNRCHIPL	100%	2 (87)
13	Asara Construction And Projects Private Limited	U45209TG2007PTC056847	Subsidiary of KNRCHIPL	100%	2 (87)
14	KNR Muzaffarpur Holdings Private Limited (KMHPL)	U65923TG2011PTC077094	Subsidiary of KNRCHIPL	100%	2 (87)
15	KNR Muzaffarpur Barauni Tollway Private Limited	U45209TG2011PTC077925	Subsidiary of KNRCHIPL	51 %	2 (87)
16	KNRCL FZE, UAE	NA	Wholly owned subsidiary	100 %	2 (87)
17	KNR Construcitons LLC, Oman	NA	Subsidiary	65 %	2 (87)

Attachment **B** 

SHARE HOLDING PATTERN (Equity Share Capital Breakup as percentage of Total Equity) ≥

s, i	Category of Shareholders	be	Shareholding at the eginning of the year - 2016	ing at the he year - 20	16		Shareho end of th	Shareholding at the end of the year - 2017		% Change
NO	)	Demat	Physical	Total	% of Total Shares	Demat	Physical	Total	% of Total Shares	during the year
(¥	Shareholding of Promoter and Promoter Group									
Ξ	Indian									
(a)	Individuals / Hindu Undivided Family	17,086,141	0	17,086,141	60.75	81,480,705	0	81,480,705	57.9450	2.81
(q)	Central Government / State Government(s)	0	0	0	0.00	0	0	0	00.0	0.00
(c)	Financial Institutions / Banks	0	0	0	00.0	0	0	0	0.00	0.00
(p)	Any Other (Specify)									
	Sub Total (A)(1)	17,086,141	0	17,086,141	60.75	81,480,705	0	81,480,705		
[2]	Foreign									
(a)	Individuals (Non-Resident Individuals / Foreign Individuals)	0	0	0	0.00	0	0	0	00.0	0.00
(q)	Government	0	0	0	00.0	0	0	0	0.00	00.0
(C)	Institutions	0	0	0	00.0	0	0	0	00.0	00.0
(p)	Foreign Portfolio Investor	0	0	0	00.0	0	0	0	0.00	00.0
(e)	Any Other (Specify)									
	Sub Total (A)(2)	0	0	0		0	0	0		
	Total Shareholding of Promoter and Promoter Group(A)=(A)(1)+(A)(2)	17,086,141	0	17,086,141	60.75	81,480,705	0	81,480,705		
<b>B</b>	<b>Public Shareholding</b>									

			Sharahalding at the	ing at the			Sharaho	Sharaholding at the		
ເ, 5 ເ	Category of Shareholders	þe	beginning of the year - 2016	ne year - 20'	16		end of th	end of the year - 2017		% Change
		Demat	Physical	Total	% of Total Shares	Demat	Physical	Total	% of Total Shares	during the year
Ξ	Institutions									
(a)	Mutual Funds / UTI	6,871,191	0	6,871,191	24.43	37,931,664	0	37,931,664	26.9751	2.545
(q)	Venture Capital Funds	0	0	0	0.00	0	0	0	0.00	0.00
(c)	Alternate Investment Funds	0	0	0	0.00	0	0	0	0.00	0.00
(p)	Foreign Venture Capital Investors	0	0	0	0.00	0	0	0	0.00	0.00
(e)	Foreign Portfolio Investor	981,511	0	981,511	3.49	6,455,362	0	6,455,362	4.5907	1.1007
(f)	Financial Institutions / Banks	2,426	0	2,426	0.01	17,610	0	17610	0.0125	0.0025
(g)	Insurance Companies	0	0	0	0.00	0	0	0	0.00	0.00
(H)	Provident Funds/ Pension Funds	0	0	0	0.00	0	0	0	0.00	0.00
(i)	Any Other (Specify)									
	Sub Total (B)(1)	7,855,128	0	7,855,128	27.93	44,404,636	0	44,404,636		
[2]	Central Government/ State Government(s)/ President of India									
	Sub Total (B)(2)	0	0	0		0	0	0		
[3]	Non-Institutions									
(a)	Individuals									
(i)	Individual shareholders holding nominal share capital upto ₹ 1 lakh.	1,284,418	14	1,284,432	4.56	6,158,627	70	6,158,697	4.3798	0.1802
(ii)	Individual shareholders holding nominal share capital in excess of ₹1 lakh	1,083,401	0	1,083,401	3.85	4,491,925	0	4,491,925	3.1944	0.6556
(q)	NBFCs registered with RBI	0	0	0	00.0	0	0	0	0.00	0.00
(C)	Employee Trusts	0	0	0	0.00	0	0	0	0.00	0.00
(p)	Overseas Depositories (holding DRs) (balancing figure)	0	0	0	0.00	0	0	0	0.00	0.00
(e)	Any Other (Specify)									

s, s	Category of Shareholders	p	Shareholding at the ginning of the year - 2	Shareholding at the beginning of the year - 2016	16		Shareho end of th	Shareholding at the end of the year - 2017		% Change
		Demat	Physical	Total	% of Total Shares	Demat	Physical	Total	% of Total Shares	the year
	Foreign Nationals	0	0	0	0	5,750	0	5,750	0.0041	0.0041
	Hindu Undivided Family	51,993	0	51,993	0.18	299,013	0	299,013	0.2126	0.0326
	Non Resident Indians (Non Repat)	18,583	0	18,583	0.06	140,663	0	140,663	0.1	0.04
	Non Resident Indians (Repat)	54,817	0	54,817	0.19	377,139	0	377,139	0.2682	0.0782
	Office bearer	270	0	270	0					
	Clearing Member	25,817	0	25,817	0.09	143,074	0	143,074	0.1017	0.0117
	Bodies Corporate	662,878	0	662,878	2.35	3,115,698	0	3,115,698	2.2157	0.1343
	Sub Total (B)(3)	3,182,177	14	3,182,191	11.31	14,731,889	70	14,731,959		
	Total Public Shareholding(B)=(B) (1)+(B)(2)+(B)(3)	11,037,305	14	11,037,319	39.24	59,136,525	70	59,136,595		
	Total (A)+(B)	28,123,446	14	28,123,460	100.00	100.00 140,617,230	70	140,617,300		
<u>ប</u>	Non Promoter - Non Public									
Ξ	Custodian/DR Holder	0	0	0	00.0	0	0	0	0.00	0.00
[2]	Employee Benefit Trust (under SEBI (Share based Employee Benefit) Regulations, 2014)	0	0	0	0.00	0	0	0	0.00	0.00
	Total (A)+(B)+(C)	28,123,446	14	28,123,460	100.00	100.00 140,617,230	70	140,617,300	100.00	
* fac	* face value of each equity shares of $\mathfrak{F}$ 10/- each has		een subdivi	ded in to 5 $\epsilon$	equity share	s of ₹ 2/- ea	ch w.e.f 13	been subdivided in to 5 equity shares of ₹ 2/- each w.e.f 13.12.2016 (Record date 14.12.2016)	d date 14.12.2	016)

#### Attachment C

#### IV. Share Holding Pattern (Equity Share Capital Breakup as percentage of Total Equity)

ii. Shareholding of Promoter

S. No	Shareholders Name		areholding ing of the y			areholding a of the year		% change
		No. of Shares Held	% of total Shares of the Company	%of Shares pledged/ encumbered to total shares	No.of Shares Held	% of total Shares of the Company	%of Shares pledged/ encumbered to total shares	in
1	Kamidi Narasimha Reddy	9,798,719	34.8418	0	45,743,595	32.5306	0	-2.3112
2	Jalandhar Reddy Kamidi	4,025,921	14.3152	0	19,629,605	13.9596	0	-0.3556
3	Kamidi Yashoda	1,761,501	6.2635	0	8,807,505	6.2635	0	0
4	Mereddy Rajesh Reddy	1,500,000	5.3336	0	7,300,000	5.1914	0	-0.1422
	Total	17,086,141	60.7541	0	81,480,705	57.945	0	-2.8091

\* face value of each equity shares of ₹ 10/- each has been subdivided in to 5 equity shares of ₹ 2/- each w.e.f 13.12.2016 (record date 14.12.2016)

#### **Attachment D**

#### IV. Share Holding Pattern (Equity Share Capital Breakup as percentage of Total Equity)

#### iii) Change in Promoters' Shareholding (please specify, if there is no change)

S.	Name 9 Time of	at the beg	holding inning of the – 2016	Transa during t		Sharehol	ılative ding at the year – 2017
No.	Name & Type of Transaction	No. Of Shares Held	% of total Shares of the Company	Date of Transac- tion	No. of Shares	No of Shares Held	% of total Shares of the Company
1	Kamidi Narasimha Reddy	9,798,719	34.8418				
	Transfer			25 July 2016	650,000	9,148,719	32.5306
	Transfer			23 Dec 2016	45,743,595	45,743,595	32.5306
	At the end of the year					45,743,595	32.5306
2	Jalandhar Reddy Kamidi	4,025,921	14.3152				
	Transfer			25 July 2016	100,000	3,925,921	13.9596
	Transfer			23 Dec 2016	19,629,605	19,629,605	13.9596
	At the end of the year					19,629,605	13.9596
3	Kamidi Yashoda	1,761,501	6.2635				
	Transfer			23 Dec 2016	8,807,505	8,807,505	6.2635
	At the end of the year					8,807,505	6.2635
4	Mereddy Rajesh Reddy	1,500,000	5.3336				
	Transfer			23 Dec 2016	7,300,000	7,300,000	5.1914

\* face value of each equity shares of ₹ 10/- each has been subdivided in to 5 equity shares of ₹ 2/- each w.e.f 13.12.2016 (record date 14.12.2016)

#### Attachment E

- IV. Share Holding Pattern (Equity Share Capital Breakup as percentage of Total Equity)
- iv) Shareholding Pattern of top ten Shareholders:

Cumulative Shareholding Transactions at the beginning of Shareholding at the during the year end of the year - 2017 the year - 2016 S. Name & Type of Transaction % Of Total % Of Total No. No. Of Date Of No Of Shares No. Of **Shares** Shares Transac-Shares Of The **Shares** Of The Held Tion Held Company Company **HDFC Trustee Company** 1 2,347,797 8.3482 Ltd - A/C HDFC MID - CAP **Opportunities Fund** Transfer 23 Dec 2016 9,391,188 11738,985 8.3482 Transfer 17 Feb 2017 (765,000) 10,973,985 7.8041 Transfer 7.4486 24 Mar 2017 (500,000) 10,473,985 At the end of the year 10,473,985 7.4486 2 **ICICI** Prudential 961,719 3.4196 Infrastructure Fund Transfer 23 Dec 2016 5,910,926 6,872,645 4.8875 Transfer 06 Jan 2017 76,600 6,949,245 4.9420 Transfer 13 Jan 2017 1,276 695,0521 4.9429 Transfer 03 Feb 2017 334,395 728,4916 5.1807 Transfer 24 Feb 2017 5,204 7,290,120 5.1844 Transfer 03 Mar 2017 130,042 7,420,162 5.2768 Transfer 10 Mar 2017 56,544 7,476,706 5.3171 Transfer 17 Mar 2017 12,230 7,488,936 5.3258 Transfer 24 Mar 2017 552,096 8,041,032 5.7184 Transfer 31 Mar 2017 21,269 8,062,301 5.7335 At the end of the year 806,2301 5.7335 DSP Blackrock India 3 296,467 1.0542 T.I.G.E.R. Fund 23 Dec 2016 6,028,095 Transfer 6,028,095 4.2869 Transfer 31 Mar 2017 416481 6,444,576 4.5831 At the end of the year 6,444,576 4.5831 4 TATA Equity opportunities 1,402,600 4.9873 Fund Transfer 23 Dec 2016 5,217,400 6,620,000 4.7078 Transfer 03 Feb 2017 (100,000) 6,520,000 4.6367 Transfer 24 Feb 2017 (22,500)6,497,500 4.6207 Transfer 31 Mar 2017 (210,000) 6,287,500 4.4714 At the end of the year 6,287,500 4.4714

(other than Directors, Promoters and Holders of GDRs and ADRs):

		at the b	holding eginning of ar - 2016	Transact during the		Sharehold	llative ling at the year - 2017
S. No.	Name & Type of Transaction	No. Of Shares Held	% Of Total Shares Of The Company	Date Of Transac- Tion	No. Of Shares	No Of Shares Held	% Of Total Shares Of The Company
5	HSBC Global Investment Funds - Asia Ex Japan Equity Smaller Companies	0	0.0000				
	Transfer			23 Dec 2016	39325	39325	0.0280
	Transfer			20 Jan 2017	3597439	3636764	2.5863
	Transfer			27 Jan 2017	(35391)	3601373	2.5611
	Transfer			03 Feb 2017	(245324)	3356049	2.3867
	Transfer			17 Feb 2017	765207	4121256	2.9308
	At the end of the year					4121256	2.9308
6	Franklin India Smaller Companies Fund	507,577	1.8048				
	Transfer			23 Dec 2016	2002603	2510180	1.7851
	Transfer			20 Jan 2017	(25018)	2485162	1.7673
	Transfer			27 Jan 2017	(100)	2485062	1.7673
	Transfer			03 Feb 2017	(16331)	2468731	1.7556
	Transfer			10 Feb 2017	(1857)	2466874	1.7543
	At the end of the year					2466874	1.7543
7	L&T Mutual Fund Trustee Limited-L&T Business Cycles Fund	744,233	2.6463				
	Transfer			23 Dec 2016	1357367	2101600	1.4946
	At the end of the year					2101600	1.4946
8	TATA Aia Life Insurance Co Ltd-Whole Life Mid Cap Equity Fund-Ulif 009 04/01/07 Wle 110	275,607	0.9800				
	Transfer			23 Dec 2016	1101317	1376924	0.9792
	At the end of the year					1376924	0.9792
9	Sarah Faisal Hawa	237,097	0.8431				
	Transfer			16 Dec 2016	948388	1185485	0.8431
	At the end of the year					1185485	0.8431
10	Prakash Peraje Pai	185,640	0.6594				
	Transfer			16 Dec 2016	908830	908830	0.6463
	Transfer			10 Mar 2017	(8830)	900000	0.6400
	At the end of the year					900000	0.6400

6		at the b	holding eginning of ar - 2016	Transact during th		Sharehold	ılative ding at the year - 2017
S. No.	Name & Type of Transaction	No. Of Shares Held	% Of Total Shares Of The Company	Date Of Transac- Tion	No. Of Shares	No Of Shares Held	% Of Total Shares Of The Company
11	New Vernon India Limited	269,268	0.9574				
	Transfer			23 Dec 2016	577,072	846,340	0.6019
	At the end of the year					846,340	0.6019

\* face value of each equity shares of ₹ 10/- each has been subdivided in to 5 equity shares of ₹ 2/- each w.e.f 13.12.2016 (record date : 14.12.2016)

#### Attachment F

#### IV. Share Holding Pattern (Equity Share Capital Breakup as percentage of Total Equity)

#### v) Shareholding of Directors and Key Managerial Personnel:

		Ор	ening 01.04	<b>2016</b>	Clo	osing 31.03.	2017	
		No. of Shares	% of total Shares of the company	%of Shares Pledged / encumbered to total shares	No. of Shares	% of total Shares of the company	%of Shares Pledged / encumbered to total shares	Increase/ (Decrease) in share holding
1	Kamidi Narasimha Reddy	9,798,719	34.8418	NIL	45,743,595	32.5306	NIL	(650,000)
2	Jalandhar Reddy Kamidi	4,025,921	14.3152	NIL	19,629,605	13.9596	NIL	(100,000)
3	K. Yashoda	1,761,501	6.2635	NIL	8,807,505	6.2635	NIL	0
4	Mereddy Rajesh Reddy	1,500,000	5.3336	NIL	7,300,000	5.1914	NIL	(200,000)
5	Bandhakavi Venkata Ramarao	0	0	NIL	0	0	NIL	0
6	Lodugu Balaram Reddy	0	0	NIL	0	0	NIL	0
7	M V Venkata Rao	270	Nil	NIL	1350	Nil	NIL	0
	Total	17,086,411	60.7541		81,482,055	57.9451		

\* face value of each equity shares of ₹ 10/- each has been subdivided in to 5 equity shares of ₹ 2/- each w.e.f 13.12.2016 (record date : 14.12.2016)

#### Attachment G INDEBTEDNESS -Indebtedness of the Company including interest outstanding/accrued but not due for payment

(Amount in ₹)
---------------

	Secured Loans excluding deposits	Unsecured Loans	Deposits	Total Indebtedness
Indebtedness at the beginning of the financial year				
i) Principal Amount	112,213,891	785,000,000	-	897,213,891
ii) Interest due but not paid	-	-	-	-
iii) Interest accrued but not due	391,902	4,801,216	-	5,193,118
Total (i+ii+iii)	112,605,793	789,801,216	-	902,407,009
Change in Indebtedness during the financial year				
* Addition	331,764,416	464,250,046		796,014,462
* Reduction	219,554,183	33,099,841		252,654,024
Net Change	112,210,233	431,150,205	-	543,360,438
Indebtedness at the end of the financial year				
i) Principal Amount	224,424,124	1,216,150,205	-	1,440,574,329
ii) Interest due but not paid	-	-	-	-
iii) Interest accrued but not due	1,155,084	2,078,734	-	3,233,818
Total (i+ii+iii)	225,579,208	1,218,228,939	-	1,443,808,147

#### Attachment H

#### Remuneration Of Directors And Key Managerial Personnel-

<b>A</b> .	Remuneration to Managing Director, Whole-time Directors and	/or Manager:
------------	---	--------------

(Amount in ₹)

~		Name of MD/W	TD/ Manager	
S. No	Particulars of Remuneration	K Narasimha Reddy	K Jalandhar Reddy	Total
1	Gross salary			
	(a) Salary as per provisions contained in section 17(1) of the Income-tax Act, 1961	36,000,000	24,000,000	60,000,000
	(b) Value of perquisites u/s 17(2) Income-tax Act, 1961	-	82,729	82,729
	(c) Profits in lieu of salary under section 17(3) Income- tax Act, 1961	-	-	-
2	Stock Option	-	-	-
3	Sweat Equity	-	-	-
4	Commission			
	- as % of profit	-	-	-
	- others, specify	-	-	-
	Total Managerial Remuneration	36,000,000	24,082,729	60,082,729
	Overall Ceiling as per the Act			179,818,978

#### Attachment I

## Remuneration Of Directors And Key Managerial Personnel-B. Remuneration to other directors

(Amount in ₹)

S.	Particulars of Remuneration	Nai	Name of Directors			
No		B V Rama Rao	L B Reddy	K Yashoda	Total	
1	Independent Directors	Yes	Yes	No		
	Fee for attending board committee meetings	1,125,000	1,125,000	-	2,250,000	
	Commission	-	-	-	-	
	Others, please specify	-	-	-	-	
	Total (1)	1,125,000	1,125,000	-	2,250,000	
2	<b>Other Non-Executive Directors</b>					
	Fee for attending board committee meetings	-	-	325,000	325,000	
	Commission	-	-	-	-	
	Others, please specify	-	-	-	-	
	Total (2)	-	-	325,000	325,000	
	Total	1,125,000	1,125,000	325,000	2,575,000	

#### Attachment J

## Remuneration Of Directors And Key Managerial Personnel-C. Remuneration To Key Managerial Personnel Other Than Md/Manager/WTD

(Amount in ₹)

S.	Deuticulaus of Demunourstion	Key Manageria	Tetel	
No	Particulars of Remuneration	CS	VP (F&A)	Total
1	Gross salary			
	(a) Salary as per provisions contained in section 17(1) of the Income-tax Act, 1961	1,200,000	2,700,000	3,900,000
	(b) Value of perquisites u/s 17(2) Income-tax Act, 1961	-	-	-
	(c) Profits in lieu of salary under section 17(3) Income- tax Act, 1961	-	-	-
2	Stock Option	-	-	-
3	Sweat Equity	-	-	-
4	Commission			
	- as % of profit	-	-	-
	others, specify	-	-	-
5	Others, please specify			
	- PF Employer Contribution	72,000	-	72,000
	- Group Gratuity	28,846	-	28,846
	Total	1,300,846	2,700,000	4,000,846

#### Attachment K

### Penalties / Punishment/ Compounding Of Offences:

	Туре	Section of the Companies Act	Brief Description	Details of Penalty / Punishment/ Compounding fees imposed	Authority [RD / NCLT/ COURT]	Appeal made, if any (give Details)
Α.	COMPANY					
	Penalty					
	Punishment			NIL		
	Compounding	-				
В.	DIRECTORS					
	Penalty					
	Punishment			NIL		
	Compounding					
С.	OTHER OFFICERS IN	R OFFICERS IN DEFAULT				
	Penalty					
	Punishment			NIL		
	Compounding					

## **Report On Corporate Governance**

The Directors present the Company's Report on Corporate Governance pursuant to the Securities and Exchange Board of India (Listing Obligations and Disclosure Requirements) Regulations, 2015 (Listing Regulations 2015).

#### 1. Company's Philosophy

KNR Constructions Limited ("KNRCL") is committed to implement sound corporate governance practices with a view to bring transparency, accountability and equity in all facets of its operations and maximizing shareholders value. KNRCL is committed to achieve the good standards of Corporate Governance on continuous basis by laying emphasis on ethical corporate citizenship and establishment of good corporate culture which aims at true Corporate Governance.

#### 2. Board of Directors:

The present composition of Board of Directors consists of Five Directors out of which two are Whole Time Directors and three are Non-Executive Directors. The composition and the category of Directors are as under:

Sl No.	Name	Designation	Category
1.	Shri B. V. Rama Rao	Chairman	Independent / Non- Executive Director
2.	Shri L. B. Reddy	Director	Independent / Non- Executive Director
3.	Shri K. Narasimha Reddy	Managing Director	Promoter/ Executive Director
4.	Shri K. Jalandhar Reddy	Executive Director	Promoter/ Executive Director
5.	Smt. K Yashoda	Director	Promoter / Non-Executive Director

#### **Conduct of Board Proceedings**

The day to day business is conducted by the executives of the Company under the directions of Managing Director and Executive Directors and the supervision of the Board. The Board holds periodical meetings every year to review and discuss the performance of the Company, its future plans, strategies and other pertinent issues relating to the Company.

The Board performs the following specific functions in addition to the oversight of the business and the management.

- Review, monitor and approve major financial and business strategies and corporate actions
- Assess critical risk facings the company and review options for their mitigation
- Ensure that processes are in place for maintaining the integrity of
  - o the Company;
  - o the financial statements;
  - o compliance with laws;
  - o relationship with customers, suppliers and other stakeholders;
- Delegation of appropriate authority to the committees / executive directors / senior

executives of the company for effective management of operations

#### **Governance Policies**

At KNRCL, we strive to conduct our business and strengthen our relationships in a manner that is dignified, distinctive and responsible. We adhere to ethical standards to ensure integrity, transparency, independence and accountability in dealing with all stakeholders. Therefore, we have adopted various codes and policies to carry out our duties in an ethical manner. Some of these codes and policies are:

- Code of Conduct
- Code of Conduct for Prohibition of Insider Trading
- Whistle Blower Policy
- Code of Conduct for Board of Directors and Officers of Senior Management
- Corporate Social Responsibility Policy
- Sexual Harassment Policy

#### **Number of Board Meetings held**

Seven Board Meetings were held during the year 2016-2017. The intervening period between two Board Meetings was well within the maximum gap of four months prescribed under regulations.

S. No.	Dates	Board Strength	No. of Directors Present
1	30.05.2016	5	3
2	14.08.2016	5	5
3	30.09.2016	5	4
4	14.11.2016	5	5
5	30.11.2016	5	4
6	13.02.2017	5	4
7	10.03.2017 *	2	2

The details of the Board Meetings are as under:

\* meeting of independent directors only

Attendance of Directors at the Board Meetings, last Annual General Meeting (AGM) and number of other directorships and chairmanships / memberships of each Director in various companies as on March 31, 2017 is as under:

Name	Attendance of the meetings during the Year		No. of other	No. of Memberships / chairmanships of	
	<b>Board Meetings</b>	Last AGM	Directorships ^	other companies @	
Shri B. V. Rama Rao	7	Yes	Nil	Nil	
Shri L. B. Reddy	7	Yes	1	Nil	
Shri K. Narasimha Reddy	6	Yes	3	Nil	
Shri K. Jalandhar Reddy	3	Yes	1	Nil	
Smt. K Yashoda	4	No	Nil	Nil	

<sup>^</sup> The Directorships held by Directors as mentioned above, do not include Alternative Directorships and Directorships of Foreign Companies, Section 25 Companies and Private Limited Companies

- @ in accordance with Listing Regulations, Memberships / chairmanships of only the Audit Committee and Shareholders' / Investors Grievance Committees of all Public Limited Companies (excluding KNR Constructions Limited) have been considered.
- Apart from receiving sitting fee for attending meetings, the Independent Directors do not have any material pecuniary relationships or transactions with the Company, its promoters, Directors, senior management or its holding company, subsidiaries and associates which may affect the independence of the Director.
- The Independent Directors are not related to the promoters or persons occupying management positions at the Board level or at one level below the Board.
- The Independent Directors have not been executives of the Company in the immediately preceding three financial years.
- They are not partners or executives or were not so during the preceding three years of the
  - Statutory audit firm or the internal audit firm associated with the Company.
  - Legal firm(s) and consulting firm(s) that have a material association with the Company.
- The Independent Directors are not material suppliers, service providers or customers or lessors or lessees of the Company, which may affect their independence.
- They are not the substantial shareholders of the Company i.e. do not own 2 per cent or more of the block of voting shares.

#### **Familiarisation programmes for Board Members**

The Board members are provided with necessary documents/brochures, reports and internal policies to enable them to familiarise with the Company's procedures and practices.

Periodic presentations are made at the Board and Board Committee Meetings, on business and performance updates of the Company, global business environment, business strategy and risks involved. Detailed presentations on the Company's business segments were made at the separate meetings of the Independent Directors held during the year and information in this regard can be viewed from the our company's website www.knrcl.com

Quarterly updates on relevant statutory changes and landmark judicial pronouncements encompassing important laws are regularly circulated to the Directors.

#### **Meetings of Independent Directors**

The Company's Independent Directors meet at least once in every financial year without the presence of Executive Directors or management personnel. Such meetings are conducted formally to enable Independent Directors to discuss matters pertaining to the Company's affairs and put forth their views. The Independent Directors takes appropriate steps to present their views to the Managing Director.

One such meeting of Independent Directors was held during the year on 10th March 2017 without the presence of Executive Directors and management personnel. The details of the attendance of the Independent Directors in the meeting are as below.

Name	No. of meetings held during the year 2016-17	
	Held	Attended
Shri B. V. Rama Rao	1	1
Shri L. B. Reddy	1	1

#### **Details of Directors**

Brief resume of all the Directors of the company are furnished hereunder:

Shri B. V. Rama Rao, aged 77 years, is Non-Executive and Independent Chairman of our Company. He holds a Masters Degree in Economics from Osmania University, Master's in Public Administration from Kennedy School of Government, Harvard, USA and was also conferred the title of Overseas Fellow Member of the Economic Development Institute, by the World Bank. Shri B V Rama Rao joined the Indian Administrative Service in 1973 and has over 34 years of experience in areas such as development, administration and industrial management. During his stint with the Indian Administrative Service, Shri B V Rama Rao has served in various positions including Chief Secretary to the Government of Andhra Pradesh and Chairman and Managing Director, Nizam Sugars Limited until his retirement in 1997.

Shri B V Rama Rao joined the Board of Directors of the Company with effect from 26th December 2005 and he is currently the Chairman of the Board and Member of Audit Committee, Remuneration Committee and Corporate Social Responsibility Committee

Shri B V Rama Rao does not hold any Equity Shares in the Company as on March 31, 2017

Shri L. B Reddy, aged 75 years, is the Non-Executive and Independent Director of the Company. Shri Reddy is a Fellow Member of The Institute of Chartered Accountants of India and is a Senior Partner in M/s L B Reddy & Co., a Chartered Account Firm. Shri Reddy started his career with Syndicate Bank and has worked in various capacities in the Bank before retiring as General Manager. He has over three decades of experience in areas such as planning, accounts, inspection, computer policy and development. He was also on deputation from Syndicate Bank to Rayalaseema Grameena Bank as Chairman for six years.

Shri L B Reddy joined the Board of Directors of the Company with effect from December 26, 2005 and he is currently the Chairman of Audit Committee, Member of Remuneration Committee and Corporate Social Responsibility Committee in the Company and Director of New Era Insurance Services Private Limited, Indira Television Limited, Virtual Agri Services Private Limited and Secunderabad Hotels Private Limited

Shri L B Reddy does not hold any Equity Shares in the Company as on March 31, 2017

Shri K. Narasimha Reddy aged 69 years, is the Founder Promoter and the Managing Director of the Company. He holds a Bachelor's degree in Arts from Kakatiya University. He has over 48 years of experience in the roads and infrastructure sector. and has been the driving force behind the Company's establishment and growth, and Company has grown to the current size and scale under his able leadership. He started his career in 1968 as subcontractor for other construction companies. In 1979, he formed a partnership in the name and style of M/s K Narasimha Reddy & Company, which was engaged in the business of undertaking civil and mechanical contracts. Shri Reddy has extensive knowledge and experience in project planning, scheduling, cost controls, and quality surveying in addition to overall construction project management. Shri Reddy oversees the implementation of all the projects and has formulated the corporate vision of the Company.

Shri K Narasimha Reddy is presently the Managing Director of KNR Constructions Limited and director of Patel KNR Heavy Infrastructures Limited, Patel KNR Infrastructures Limited, KNR Energy Limited, KNR Muzaffarpur Holdings Private Limited, KNRC Holdings and Investments Private Limited, KNR Muzaffarpur Barauni Tollway Private Limited, KNR Walayar Tollways Private Limited, Roche Polymers & Additives Private Limited, Gradient Realty Ventures Private Limited, Gradient Estates Private Limited, Asara Constructions & Projects Private Limited and Trapezoid Software Solutions Private Limited as on March 31, 2017

Shri Narasimha Reddy is holding 4,57,43,595 Equity Shares in the Company as on March 31, 2017.

**Smt. K Yashoda**, aged 65 years, is the Promoter and Non-Executive Director of KNR Constructions Limited. She is the wife of the Company's founder Promoter and Managing Director, Shri K Narasimha Reddy.

Smt. K Yashoda is the Non-Executive Director of KNR Constructions Limited and Director of Smitha Agro Developers Private Limited and Siriadhvaitah Agri Solutions Private Limited, as on 31st March 2016

Smt. K Yashoda is holding 88,07,505 Equity Shares in the Company as on March 31, 2017.

Shri K Jalandhar Reddy, aged 46 years, is the Promoter and Executive Director of KNR Constructions Limited. He is the son of the Company's founder Promoter and Managing Director, Shri K Narasimha Reddy. He holds a Bachelor's Degree in Computer Engineering from Bangalore University. He has over 20 years of experience in the roads and infrastructure sector. He started his career with KNR Constructions as a project manager and was elevated as Executive Director from the year 1997. He heads the tendering and bidding activities of the company, as also is in charge of the projects of the Company which are executed in Southern India

Shri Jalandhar Reddy is presently the Executive Director of KNR Constructions Limited and Director of KNR Infrastructures Projects Private Limited, Vishnu Publicity Solutions Private Limited, Trapezoid Software Solutions Private Limited, Mesmeric Software Solutions Private Limited, KNR Agrotech and Beverages Private Limited, Nag Talent Ventures & Infotech Private Limited, KNR Energy Limited, KNR Muzaffarpur Holdings Private Limited, Siriadhvaitha Agrotech Private Limited, KNR Muzaffarpur Barauni Tollway Private Limited, KNR Walayar Tollways Private Limited, Roche Polymers & Additives Private Limited, Gradient Realty Ventures Private Limited, Gradient Estates Private Limited and Asara Constructions & Projects Private Limited as on March 31, 2017

Shri Jalandhar Reddy is holding 1,96,29,605 Equity Shares in the Company as on March 31, 2017.

#### 3. Committees of the Board

Currently, there are four Board Committees - the Audit Committee, the Nomination & Remuneration Committee, the Stakeholders Relationship Committee and the CSR Committee. The terms of reference of the Board Committees are determined by the Board from time to time, other than the Independent Directors Committee, the terms of reference of which have been adopted as prescribed under law. Meetings of each Board Committee are convened by the respective Committee Chairman. Matters requiring the Board's attention / approval, as emanating from the Board Committee meetings, are placed before the Board with clearance of the Committee Chairman. The role and composition of these Committees, including the number of meetings held during the financial year and the related attendance, are provided below.

#### a. Audit Committee

#### Composition, Name of the Members and Chairman

Audit Committee comprising of Two Non-Executive and Independent Directors and One Executive Director.

Name	Designation	Category
Shri L. B. Reddy	Chairman	Non-Executive and Independent Director
Shri B. V. Rama Rao	Member	Non-Executive and Independent Director
Shri K. Jalandhar Reddy	Member	Executive and Non-Independent Director

Mr. M. V. Venkata Rao is the Secretary to the Audit Committee.

The Minutes of the meetings of the Audit Committee are circulated to all the members of the Board along with the Agenda.

#### Terms of reference of the Committee are as follows:

- Review the un-audited quarterly results and Annual accounts of the company
- Oversee the Company's financial reporting process and the disclosure of its financial information to ensure that the financial statements are correct and credible.

- Recommending the appointment and removal of external auditor, fixation of audit fee and also approval for payment of any other services
- Reviewing with the management, the annual financial statements before submission to the Board focusing primarily on:
  - (i) Any changes in accounting policies and practices
  - (ii) Major accounting entries based on exercise of judgment by the management
  - (iii) Qualifications in draft audit reports
  - (iv) Significant adjustments arising out of the audit
  - (v) The going concern assumption
  - (vi) Compliance with accounting standards
- Any related party transactions i.e. transactions of the company of material nature, with promoters or the management, their subsidiaries or relatives etc. that may have potential conflict with the interests of the company at large
- Reviewing, with the management, the quarterly financial statements before submission to the board for approval
- Reviewing the adequacy of internal audit function, including the structure of the internal audit department, staffing and seniority of the official heading the department, reporting structure coverage and frequency of internal audit
- Discussion with internal auditors any significant findings and follow-up thereon.
- Reviewing the findings of any internal investigations by the internal auditors into matters where there is suspicion of fraud or irregularity or failure of internal control systems of a material nature and reporting the matter to the board
- Discussion with external auditors before the audit commences, on the nature and scope of audit and also post- audit to ascertain any areas of concern
- Reviewing the company's financial and risk management policies
- To look into and review the reasons for substantial defaults, if any, in payments to the depositors, debenture holders, shareholders (in case of non-payment of declared dividends) and creditors;

### Attendance of the members at the Audit Committee Meetings:

During the current financial year 2016-2017 Four Audit Committee Meetings were held and the details of the Audit Committee Meetings are as under:-

S. No.	Dates	Committee Strength	No. of Directors Present
1	30.05.2016	3	2
2	14.08.2016	3	3
3	14.11.2016	3	3
4	13.02.2016	3	2

#### b. Nomination and Remuneration Committee

The Nomination and Remuneration Committee has been constituted to formulate and recommend to the Board all elements of the remuneration package of the Managing Director and Executive Directors, including performance / achievements bonus and perquisites payable to Wholetime Directors

This Committee comprising of all the Three Members being Non-Executive and majority being Independent Directors:

Name	Designation	Category
Shri L B Reddy	Chairman	Non-Executive and Independent Director
Shri B V Rama Rao	Member	Non-Executive and Independent Director
Smt. K Yashoda	Member	Non-Executive and Non-Independent Director

Mr. M. V. Venkata Rao is the Secretary to the Remuneration Committee.

The Minutes of the meetings of the Remuneration Committee are circulated to all the members of the Board along with the Agenda.

### The terms of reference of the Nomination and Remuneration Committee are as follows:

- The Remuneration Committee recommends to the board the compensation terms of the executive directors
- Framing and implementing on behalf of the Board and the shareholders, a credible and transparent policy on remuneration of executive directors including ESOP, Pension Rights and any compensation payment

- Considering approving and recommending to the Board the changes in designation and increase in salary of the executive directors
- Ensuring the remuneration policy is good enough to attract, retain and motivate directors
- Bringing about objectivity in fixing the remuneration package while striking a balance between the interest of the Company and the shareholders
- Formulation of the criteria for determining qualifications, positive attributes and independence of a director and recommend to the Board a policy, relating to the Remuneration of the directors, key managerial personnel and other employees;
- Formulation of criteria for evaluation of Independent Directors and the Board;
- Devising a policy on Board diversity;
- Identifying persons who are qualified to become directors and who may be appointed in senior management in accordance with the criteria laid down, and recommend to the Board their appointment and removal.

Name	Position	Sitting Fee	Salary & Perquisite	Total		
Independent Directors / Non Executive Directors						
Shri B. V. Rama Rao	Chairman /Director	11,25,000	_	11,25,000		
Shri L. B. Reddy	Director	11,25,000	_	11,25,000		
Smt. K Yashoda	Director	325,000	-	325,000		
Wholetime Directors						
Shri K. Narasimha Reddy	Managing Director	_	3,60,00,000	3,60,00,000		
Shri K. Jalandhar Reddy	Executive Director	_	2,40,82,729	2,40,82,729		

#### Remuneration paid to the Directors during 2016-2017:

#### Shares held by the Non-Executive Directors as on March 31, 2017 are as under:

Name of the Non-Executive Directors	No. of shares held as on the date
Shri B. V. Rama Rao	Nil
Shri L. B. Reddy	Nil
Smt. K Yashoda	88,07,505

#### c. Stakeholders Relationship Committee

This Committee comprises of the following members

Name	Designation	Category
Smt. K Yashoda	Chairman	Non-Executive and Non-Independent Director
Shri K Jalandhar Reddy	Member	Executive and Non-Independent Director

The terms of reference of the Stakeholders Relationship Committee are as follows:

To allot the equity shares of the Company, and to supervise and ensure:

- (i) Efficient transfer of shares; including review of cases for refusal of transfer / transmission of shares and debentures;
- (ii) Redressal of shareholder and investor complaints like transfer of shares, non-receipt of balance sheet, non-receipt of declared dividends etc;
- (iii) Issue of duplicate / split / consolidated share certificates;

(Amount in ₹)

- (iv) Review of cases for refusal of transfer / transmission of shares and debentures;
- (v) Reference to statutory and regulatory authorities regarding investor grievances;
- (vi) And to otherwise ensure proper and timely attendance and redressal of investor queries and grievances.

#### Shareholders complaints Status:

Opening	Nil
Received During the Period	03
Resolved During the Period	03
Pending	Nil

#### Name and designation of Compliance Officer

Mr. M. V. Venkata Rao, Company Secretary KNR Constructions Limited KNR House, Plot No. 114, Phase I, Kavuri Hills, Hyderabad – 500033 Contact No. + 91 40 4026 8761 / 62 E-mail - investors@knrcl.com Fax - +91 40 4026 8760

#### 4. General Body Meetings:

The details of date, location and time of the last three Annual General Meetings held are as under:

Financial Year	Date and Time	Venue
2013-14	30th September 2014 11:30 a.m	Hotel Maple Emerald, NH-8, Rajokri, New Delhi – 110038
2014-15	30th September 2015 11:00 a.m	Hotel Maple Emerald, NH-8, Rajokri, New Delhi – 110038
2015-16	30th September 2016 11:00 a.m	Hotel Maple Emerald, NH-8, Rajokri, New Delhi – 110038

No Special Resolutions were passed in the Annual General Meetings during the last 3 years.

#### 5. Postal Ballot:

During the year, Special Resolutions as proposed in Postal Ballot Notice dated 20.10.2016 were passed on 29.11.2016 through postal ballot which related to following items:

- Sub-division of Nominal Value of Equity Shares from ₹ 10 to ₹ 2 each
- 2. Alteration of Capital Clause of Memorandum of Association of the Company

- 3. Adoption of new set of Articles of Association
- 4. Revision of Remuneration to Shri K Narasimha Reddy, Managing Director
- 5. Revision of Remuneration to Shri K Jalandhar Reddy, Executive Director

Shri Ch. Veeranjaneyulu, Practicing Company Secretary was appointed as the scrutinizer for overseeing the Postal Ballot process. The above resolutions have been passed with the requisite majority.

The Company has complied with the procedures for the postal ballot in terms section 110 of the Companies Act, 2013 read with the Companies (Management and Administration) Rules, 2014 and amendments thereto made from time to time.

#### 6. **DISCLOSURES**;

#### a. Related Party Transactions

During the year ended March 31, 2017, there were no materially significant related party transactions, which could have potential conflict with the Company's interests at large. Statement in summary form of transactions with related parties is placed before the audit committee for review. All related party transactions are negotiated on an arms length basis, and are intended to further the Company's interests. In compliance with the accounting standard 18, transactions with related parties are disclosed in the notes to accounts.

#### b. Details of non-Compliance etc

The Company complied with the requirements of the Stock Exchanges, SEBI and other statutory authorities on all matters related to capital markets; no penalties or strictures were imposed on the Company by the Stock Exchanges or SEBI.

#### c. Disclosure of Accounting Treatment

The Company has followed the accounting standards in the preparation of its financial statements

#### d. Board Disclosures

#### i. Risk Management

Currently, the Company's risk management approach comprises of the following:

- Governance of Risk
- Identification of Risk
- Assessment and control of Risk

The risks are being identified by a detailed study. Senior Management are analysing and working in mitigating them through co-ordination among the various departments. Insurance coverage and

personal accident coverage for lives of all employees are also being taken.

Your company puts in place the risk management framework, which helps to identify various risks cutting across its business lines. The risks are identified and are discussed by the representatives from various functions.

Presentation to the Board of Directors and the Audit Committee is made on risk management. The Board and the Audit Committee provides oversight and review the risk management policy periodically.

#### ii. Internal Control System

Your company has in place adequate systems of internal control commensurate with its size and the nature of its operations. These have been designed to provide reasonable assurance with regard to recording and providing reliable financial and operational information, complying with applicable statutes, safeguarding assets from unauthorized use or losses, executing transactions with proper authorization and ensuring compliance of internal policies. The Company has a well-defined delegation of power and defined limits for approving revenue as well as capital expenditure. Processes for formulating and reviewing annual and long term business plans have been laid down to ensure adequacy of the control system, adherence to the management instructions and legal compliances.

#### e. Code of Conduct

The Board has laid down a Code of Conduct covering the ethical requirements to be complied with covering all the Board Members and Senior Management Personnel of the company. An affirmation of compliance with the code is received from them on an annual basis

#### f. CEO / CFO Certification

The CEO / CFO Certification on the financial statements and internal control are separately annexed.

#### 7. Compliance with Non-mandatory requirements

a. Non-Executive Chairman's Office: The Company doesn't maintain any office of the Non-executive chairman and any expenditure incurred by him in performance of his duties will be reimbursed by the Company.

- b. Tenure of Independent Directors: In terms of the Governance Policy of the Company, all Directors including Independent Directors except Managing Director are appointed / re-appointed for a period of five years or a shorter duration in accordance with retirement guidelines as determined by the Board from time to time. No maximum tenure for Independent Directors has been specifically determined by the Board.
- c. Remuneration Committee: The Company has a Remuneration Committee under the nomenclature "Remuneration Committee", the details of which are provided in this Report under the section "Committees of Board – Remuneration Committee"
- d. Shareholders Rights: The Quarterly, halfyearly and annual financial results of the Company are published in newspapers on all India basis and complete set of annual report is sent to every Shareholder of the Company
- e. Audit Qualifications: During the financial year 2016-2017, there are no audit qualifications in the Company's standalone financial statements. However in respect of Consolidated financial, in respect of 2 subsidiaries and 1 Joint Venture whose financial statements were not audited by their auditors.

Management Reply: The Financial impact of the audit qualification is already factored in the consolidated financial statements and no further financial impact is envisaged by the Company

- f. Training of Board Members: Strategic supervision of the Company is the responsibility of the Board. To achieve this, the Board undertakes periodic review of various matters including business-wise performance and related matters, risk management, borrowings, internal & external audit findings etc., Directors are also briefed on changes / developments in the domestic / global corporate and industry scenario including those pertaining to statutes / legislation and economic development.
- g. Mechanism for evaluation of Non-Executive Directors: The role of the Board of Directors is to provide direction and exercise control to ensure that the

Company is managed in a manner that fulfil1s stakeholders' aspirations and societal expectations. The Board has not evolved any method/mechanism for appointment of non-executive directors.

h. Whistle Blower Policy: The Company encourages open door policy where every employee have access to the Head of the Business / Department, employees are free to report existing / probable violation of laws, regulations or unethical conduct in the organization.

#### 8. Means of Communication

#### Quarterly results:

The Company's quarterly results are published in Financial Express, Business Standard, Financial Chronicle and Janasatta – Hindi, and are displayed on website www.knrcl.com.

#### News releases, presentations, among others:

Official news releases and official media releases are sent to Stock Exchanges.

#### Presentations to institutional investors / analysts:

Detailed presentations are made to institutional investors and financial analysts on the Company's unaudited quarterly as well as audited annual financial results through earnings call. The transcripts of the earnings call are also uploaded on the Company's website www.knrcl.com

#### Website:

The Company's website www.knrcl.com contains a separate dedicated section 'Investor Relations' where shareholders' information is available. The Company's Annual Report is also available in a userfriendly and downloadable form.

#### Annual Report:

The Annual Report containing, inter alia, Audited Standalone Financial Statement, Consolidated Financial Statement, Directors' Report, Auditors' Report, Corporate Governance Report and other important information is circulated to members and others entitled thereto.

#### Management Discussion and Analysis (MDA) Report

The report on MDA is annexed to the Director's Report and forms part of the Annual Report.

#### **Disclosures to Stock Exchanges:**

The Company informs BSE and NSE all price sensitive matters or such other matters which in its opinion are material and of relevance to the members.

#### NSE Electronic Application Processing System (NEAPS):

The NEAPS is a web-based application designed by NSE for corporates. All periodical compliance filings like shareholding pattern, corporate governance report, media releases, among others are filed electronically on NEAPS.

### BSE Corporate Compliance & Listing Centre (the 'Listing Centre'):

BSE's Listing Centre is a web-based application designed for corporates. All periodical compliance filings like shareholding pattern, corporate governance report, media releases, among others are also filed electronically on the Listing Centre.

#### SEBI Complaints Redress System (SCORES):

The investor complaints are processed in a centralised web-based complaints redress system. The salient features of this system are: Centralised database of all complaints, online upload of Action Taken Reports (ATRs) by concerned companies and online viewing by investors of actions taken on the complaint and its current status.

#### **Dedicated e-mail ID**

Investors@knrcl.com

#### 9. General shareholders information

i.	Annual General Meeting	•	22nd Annual General Meeting Thursday the 28th September 2017	
	Time		11.00 AM	
	Venue	•	Hotel Mappel Emerald, NH-8, Rajkora, New Delhi - 110038	
ii.	Financial Year	:	April 01, 2016 to March 31, 2017	
iii.	Book closure dates :		23rd September 2017 to 28th September 2017 (both days inclusive)	
iv.	Dividend Payment date	:	NA	
v.	Financial Calendar for the year 2017-2018			
	Financial Reporting for the first quarter ended 30th June 2017	:	on or before 14th August 2017	

Financial Reporting for the second quarter / half- year ended 30th September 2017	: on or before 14th November 2017
Financial Reporting for the third quarter / nine months ended 31st December 2017	: on or before 14th February 2018
Financial Reporting for the fourth quarter / year ended 31st March 2018	: on or before 30th May 2018

#### vi. Listing on Stock Exchanges

Name and Address of the Stock Exchange
BSE Limited (BSE) 1st Floor, New Trading Ring, Rotunda Building, P J Towers, Dalal Street, Fort, Mumbai – 400001 Tel: +91 22 2272 1233 / 34 Fax:+91 22 2272 2037 / 39 / 41 / 61
National Stock Exchange of India Limited (NSE) Exchange Plaza, Floor 5, Plot #C/1, Bandra Kurla Complex, Bandra (E), Mumbai – 400051 Tel: +91 22 2659 8235 / 8236

The listing fees payable to BSE and NSE for 2016-17 have been paid in full.

#### vii. Script Code / Symbol

Fax: +91 22 2659 8237 / 38

a. Stock Exchanges

Bombay Stock Exchange Limited		532942
National Stock Exchange of India Limited	:	KNRCON

b. Demat ISIN Number in NSDL and CDSL for the equity shares : INE634I01029

The annual custodian fee for the financial year 2016-17 have been paid to National Securities Depository Limited (NSDL) and Central Depository Services (India) Limited (CDSL).

c. Corporate Identity Number (CIN)

The CIN allotted by the Ministry of Corporate Affairs, Government of India is L74210DL1995PLC238364, and the Company is registered within the jurisdictions of the Registrar of Companies, National Capital Territory of Delhi and Haryana.

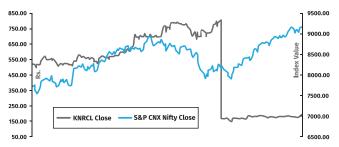
#### viii. Market Price Data:

Month	BSE Li (BS	mited, SE)	National Stock Exchange of India Limited (NSE)		
	High Price	Low Price	High Price	Low Price	
April 2016	574.50	494.25	575.00	493.00	
May 2016	576.90	503.00	560.00	503.05	
June 2016	585.20	520.00	587.00	518.00	
July 2016	602.65 543.00		604.00	546.05	
August 2016	726.40 575.00		725.00	576.05	
September 2016	786.70	675.25	788.45	665.05	
October 2016	819.90	740.00	820.00	746.10	
November 2016	787.00	625.00	796.35	570.00	
December 2016	814.90	148.00	849.00	147.00	
January 2017	201.70	166.00	201.90	165.50	
February 2017	191.45	169.00	190.90	167.50	
March 2017	200.00	173.00	194.00	172.65	

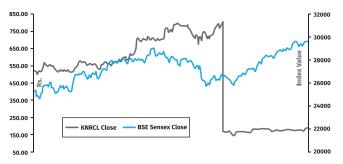
\* face value of each equity shares of ₹ 10/- each has been subdivided in to 5 equity shares of ₹ 2/- each w.e.f 13.12.2016. (record date: 14.12.2016)

## ix. Performance in comparison to broad based indices – Sensex (BSE) and Nifty (NSE)

#### **KNRCL - S&P Nifty Price Chart**



#### **KNRCL - BSE Sensex Price Chart**



\* face value of each equity shares of ₹ 10/- each has been subdivided in to 5 equity shares of ₹ 2/- each w.e.f 13.12.2016. (record date: 14.12.2016)

#### x. Registrar & Share Transfer Agents:

(for shares held in both Physical and Demat mode) Link Intime India Pvt Ltd C-101, 247 Park, LBS Marg, Vikhroli (West), Mumbai – 400083 Phone: +91 – 22 -25960320 Fax: +91 – 22 – 25960329

#### xi. Share Transfer System:

The Physical share transfers are processed and the share certificates are returned to the shareholders within a maximum period of one month from the date of receipt, subject to the documents being valid and complete in all respects.

Any transferee who wishes to demat the shares may approach a Depository participant along with a duly filled Demat Request Form, who shall, on the basis of the Share Certificate, generate a demat request and send the same to the Registrar and Shares Transfer Agents (RTA). On receipt, the Depository Registrar confirms the request.

All requests for Dematerialisation of shares are processed and the confirmation is given to the respective Depositories i.e., National Securities Depository Limited (NSDL) and Central Depository Services (India) Limited (CDSL) within 21 days of receipt.

#### **Equity Shares in Suspense Account**

As per LODR Regulations, the Company reports that 4725 Equity Shares are lying in the suspense account as on March 31, 2017

#### **Secretarial Audit**

A Practicing Company Secretary of the Institute of Company Secretaries of India, has carried out secretarial audit every quarter to reconcile the total admitted capital with National Securities Depository Limited (NSDL) and Central Depository Services (India) Limited (CDSL) and the total issued and listed capital. The audit confirms that the total issued/ paid-up capital is in agreement with the aggregate total number of shares in physical form and the total number of dematerialized shares held with NSDL and CDSL

### xii. Distribution of shareholding as on March 31, 2017

Ra	nge		). of holders	No of shares he	
From	То	Number	% of total	Number	% of total
1	500	8429	75.1583	1302431	0.9262
501	1000	1099	9.7994	870053	0.6187
1001	2000	845	7.5346	1195495	0.8502
2001	3000	330	2.9425	832283	0.5919
3001	4000	101	0.9006	350978	0.2496
4001	5000	98	0.8738	473671	0.3369
5001	10000	131	1.1681	959430	0.6823
10001	And above	182	1.6228	134632959	95.7442
Total		11215	100.0000	140617300	100.0000

#### xiii. Pattern of Shareholding as on March 31, 2017

	Category	Total Shares	Total Holders	Total Percent
1	Clearing Members	143074	143	0.1017
2	Other Bodies Corporate	3115698	212	2.2157
3	Financial Institutions	15297	1	0.0109
4	Hindu Undivided Family	299013	256	0.2126
5	Mutual Funds	37931664	36	26.9751
6	Non Nationalised Banks	2313	1	0.0016
7	Foreign Nationals	5750	1	0.0041
8	Non Resident Indians	377139	354	0.2682
9	Non Resident (Non Repatriable)	140663	101	0.1000
10	Public	10650622	10090	7.5742
11	Promoters	81480705	4	57.9450
12	Foreign Portfolio Investors (Corporate)	6455362	16	4.5907
	TOTAL	140617300	11215	100.00

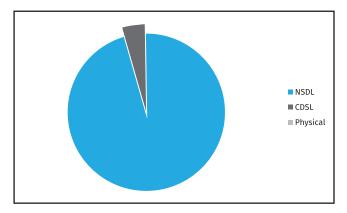
#### xiv. Dematerialisation of Shares & Liquidity

The Company's shares are available for dematerialization on both the Depositories viz., National Securities Depository Limited (NSDL) and Central Depository Services (India) Limited (CDSL)

As on March 31, 2017 a total of 14,06,17,230 Equity Shares were dematerilaised representing 99.99 % of the total paid up equity share capital of the Company.

Dematerialisation of Shares and Liquidity as on March 31, 2017

	No. of Shares	% of Total
NSDL	134,120,137	95.38
CDSL	6,497,093	4.62
Physical	70	0.00
Total	140,617,300	100.00



#### xv. Address for Correspondence:

(Query on the Annual Report shall reach 15 days before the AGM) Company Secretary KNR Constructions Limited "KNR House", 3rd Floor, Plot No. 114, Phase I, Kavuri Hills, Hyderabad – 5000033 Andhra Pradesh, India Ph: + 91 - 40 - 40268759 / 61 / 62 Fax: + 91 - 40 - 40268760

**Registrar & Share Transfer Agents:** (for shares held in both Physical and Demat mode)

#### Link Intime India Pvt Ltd

(Unit: KNR Constructions Limited) C-101, 247 Park, LBS Marg, Vikhroli (West), Mumbai – 400083 Phone: +91 – 22 -25960320 Fax: +91 – 22 – 25960329

#### xvi. Unclaimed Dividend

Section 124 of the Companies Act, 2013, mandates that companies shall transfer dividend that has been unclaimed for a period of seven years from the unpaid dividend account to the investors education and protection fund (IEPF). In accordance with the following schedule, the dividend for the years mentioned as follows, if unclaimed within a period of seven years, will be transferred to the IEPF:

Year	Type of Divi- dend	Divi- dend Per Share	Date of Declara- tion	Due date for transfer	Amount in₹*
2010	Final	2.00	29.09.2010	29.10.2017	57984.00
2011	Final	2.00	22.09.2011	22.10.2018	68620.00
2012	Final	1.00	08.08.2012	08.09.2019	29467.00
2013	Final	1.00	14.09.2013	14.10.2020	25229.00
2014	Final	1.00	30.09.2014	30.10.2021	44519.00
2015	Final	1.00	30.09.2015	30.10.2022	19047.00
2016	Interim	1.00	15.03.2016	15.04.2023	23081.00

\* as on March 31, 2017

#### DECLARATION

As provided under regulation 26(3) of the SEBI (LODR) Regulations, 2015, the Board Members and the Senior Management Personnel have confirmed compliance with the Code of Conduct for Board of Directors and Senior Management for the year ended March 31, 2017.

#### **For KNR Constructions Limited**

K Narasimha Reddy Managing Director

Place: Hyderabad Date: 14-08-2017

#### CERTIFICATE ON CORPORATE GOVERNANCE

To The Members of KNR Constructions Limited

We have examined the compliance of conditions of Corporate Governance by M/s. KNR Constructions Limited ("the company") for the year ended March 31, 2017, as per the provisions of regulations 17-27, clauses (b) to (i) of Regulation 46(2) and paragraphs C, D and E of Schedule V of the Securities and Exchange Board of India (Listing Obligations and Disclosure Requirements) Regulations, 2015 ("Listing Regulations").

The compliance of conditions of Corporate Governance is the responsibility of the Management. Our examination was limited to a review of the procedures and implementation thereof, adopted by the Company for ensuring the compliance of the conditions of Corporate Governance as stipulated above. It is neither an audit nor an expression of opinion on the financial statements of the Company.

In our opinion and to the best of our information and according to the explanations given to us, and based on the representations made by the Directors and the management, we certify that the Company has complied with the conditions of Corporate Governance as stipulated in the above mentioned Listing Regulations, as applicable.

We further state that such compliance is neither an assurance as to the future viability of the Company nor of the efficiency or effectiveness with which the management has conducted the affairs of the Company.

#### **Restrictions on Use**

This certificate is issued solely for the purpose of complying with the aforesaid Regulations and may not be suitable for any other purpose.

> For Sukumar Babu & Co Chartered Accountants

C. Sukumar Babu Partner Membership No. 024293

Place: Hyderabad Date: 14-08-2017

#### **CEO and CFO Compliance Certificate**

In relation to the Audited Financial Accounts of the Company as at March 31, 2017, we hereby certify that

- a. We have reviewed financial statements and the cash flow statement for the year and that to the best of their knowledge and belief :
  - i. These statements do not contain any materially untrue statement or omit any material fact or contain statements that might be misleading;
  - ii. These statements together present a true and fair view of the company's affairs and are in compliance with existing accounting standards, applicable laws and regulations.
- b. There are, to the best of our knowledge and belief, no transactions entered into by the company during the year which are fraudulent, illegal or volatile of the company's code of conduct.
- c. We accept responsibility for establishing and maintaining internal controls for financial reporting and that we have evaluated the effectiveness of internal control systems of the company pertaining to financial reporting and have disclosed to the auditors and the Audit Committee, deficiencies in the design or operation of such internal controls, if any, of which are aware and the steps have taken or propose to take to rectify these deficiencies.
- d. We have indicated to the auditors and the Audit committee
  - i. significant changes in internal control over financial reporting during the year;
  - ii. significant changes in accounting policies during the year and that the same have been disclosed in the notes to the financial statements; and
  - iii. instances of significant fraud of which we have become aware and the involvement therein, if any, of the management or an employee having a significant role in the company's internal control system over financial reporting

#### For KNR Constructions Limited

K. Narasimha Reddy Managing Director

Place: Hyderabad Date: 14-08-2017 K Jalandhar Reddy Executive Director & CFO

**S Vaikuntanathan** VP (F&A)

# **Business Responsibility Report**

#### Section A: General Information about the Company

Corporate Identity Number (CIN) of the Company	L74210DL1995PLC238364			
Name of the Company	KNR CONSTRUCTIONS LIMITED			
Registered address	C-125, ANAND NIKETAN NEW DELHI – 110021			
Website	www.knrcl.com			
e-mail id	investors@knrcl.com			
Financial Year reported	2016-17			
Sector(s) that the Company is engaged in (industrial activity code-wise)	Construction, Engineering and Infrastructure Development activities			
List three key products/services that the Company manufactures/provides (as in balance sheet)	Construction, Engineering and Infrastructure Development activities			
Total number of locations where business activity is undertaken by the Company	The company undertakes road, bridge, irrigation construction activities at various locations in India, depending upon contract received from the clients			
a. Number of International Locations (Provide details of major 5)	Nil			
b. Number of National Locations	Company executes construction projects in most of the States in India			
Markets served by the Company – Local/ State/ National/ International/	National			
	Name of the Company         Registered address         Website         e-mail id         Financial Year reported         Sector(s) that the Company is engaged in (industrial activity code-wise)         List three key products/services that the Company manufactures/provides (as in balance sheet)         Total number of locations where business activity is undertaken by the Company         a.       Number of International Locations (Provide details of major 5)         b.       Number of National Locations         Markets served by the Company – Local/ State/			

#### Section B: Financial details of the company

1	Paid up Capital (INR)	₹ 2,81.23 Millions
2	Total Turnover (INR)	₹ 15,410.53 Millions
3	Total profit after taxes (INR)	₹ 1,572.51 Millions
4	Total Spending on Corporate Social Responsibility (CSR) as percentage of profit after tax (%)	As stipulated under Section 135 of the Companies Act, 2013, 2% of the average net profit of the last three years are provided for CSR activities
5	List of activities in which expenditure in 4 above has been incurred.	Please refer CSR report provided as annexure to directors report

#### **Section C: Other details**

1	Does the Company have any Subsidiary Company/ Companies?	Yes
2	Do the Subsidiary Company/ Companies participate in the BR Initiatives of the parent company? If yes, then indicate the number of such subsidiary company(s)	Yes, through their own BRR initiatives
3	Do any other entity/entities (e.g. suppliers, distributors etc.) that the Company does business with, participate in the BR initiatives of the Company? If yes, then indicate the percentage of such entity/ entities? [Less than 30%, 30-60%, More than 60%]	No

#### **Section D: BR Information**

1	Deta	ils of Director/ Directors responsible for BR	
	(a)	Details of the Director/ Directors responsible for implementation of the BR policy/policies	
		DIN Number	00434911
		Name	K Jalandhar Reddy
		Designation	Executive Director
	(b)	Details of the BR head	
		DIN Number (if applicable)	00382412
		Name	K Narasimha Reddy
		Designation	Managing Director
		Telephone number	+91 40 40268761
		e-mail id	knr@knrcl.com

#### 2. Principle-wise (as per NVGs) BR Policy/policies

Principle 1: Businesses should conduct and govern themselves with Ethics, Transparency and Accountability

Principle 2: Businesses should provide goods and services that are safe and contribute to sustainability throughout their life cycle

Principle 3: Businesses should promote the well-being of all employees

Principle 4: Businesses should respect the interests of, and be responsive towards all stakeholders, especially those who are disadvantaged, vulnerable and marginalised

Principle 5: Businesses should respect and promote human rights

Principle 6: Business should respect, protect and make efforts to restore the environment

Principle 7: Business, when engaged in influencing public and regulatory policy, should do so in a responsible manner

Principle 8: Businesses should support inclusive growth and equitable development

Principle 9: Businesses should engage with and provide value to their customers and consumers in a responsible manner

#### (a) Details of compliance (Reply in Y/N)

No.	Questions	P1	P2	<b>P</b> 3	P4	P5	<b>P6</b>	P7	<b>P8</b>	P9
1	Do you have a policy/ policies for BR	Y	Y	Y	Y	Y	Y	Y	Y	Y
2	Has the policy being formulated in consultation with the relevant stakeholders?				ated tional		inter	nal c	onsult	ation
3	Does the policy conform to any national / international standards?	The l	Policie	es conf	form to	o statı	utory p	orovisi	ons	
4	Has the policy being approved by the Board?									
	Is yes, has it been signed by MD/ owner/ CEO/ appropriate Board Director?	Y	Y	Y	Y	Y	Y	Y	Y	Y
5	Does the company have a specified committee of the Board/ Director/ Official to oversee the implementation of the policy?	Y	Y	Y	Y	Y	Y	Y	Y	Y
6	Indicate the link for the policy to be viewed online?				on th		ipany's	s webs	site ht	:tp://
7	Has the policy been formally communicated to all relevant internal and external stakeholders?	Y	Y	Y	Y	Y	Y	Y	Y	Y
8	Does the company have in-house structure to implement the policy/ policies.	Y	Y	Y	Y	Y	Y	Y	Y	Y
9	Does the Company have a grievance redressal mechanism related to the policy/ policies to address stakeholders' grievances related to the policy/ policies?	Y	Y	Y	Y	Y	Y	Y	Y	Y
10	Has the company carried out independent evaluation of the working of this policy by an internal or external agency?	Y	Y	Y	Y	Y	Y	Y	Y	Y

## (b) If answer to the question at serial number 1 against any principle, is 'No', please explain why: Not Applicable

#### 3. Governance related to BR

(a) Indicate the frequency with which the Board of Directors, Committee of the Board or CEO to assess the BR performance of the Company.	Annually
(b) Does the Company publish a BR or a Sustainability Report? What is the hyperlink for viewing this report? How frequently it is published?	
	http://www.knrcl.com/policy.html annually

#### Section E: Principle-Wise Performance

	Principle 1	
1	Does the policy relating to ethics, bribery and corruption cover only the company? Yes/ No. Does it extend to the Group/ Joint Ventures/ Suppliers/ Contractors/ NGOs / Others?	The policy is basically applicable to the Company. The group companies have adopted similar policies
2	How many stakeholder complaints have been received in the past financial year and what percentage was satisfactorily resolved by the management?	Please refer Corporate Governance section
	Principle 2	
1	List up to 3 of your products or services whose design has incorporated social or environmental concerns, risks and/or opportunities.	Construction, Engineering and Infrastructure Development activities
2	For each such product, provide the following details in respect of resource use (energy, water, raw material etc.):	The Company is not engaged in the business of manufacturing goods and consumer products. The company however takes necessary steps to ensure efficient use of the raw materials and goods required for execution of the projects including in relation to energy, water, raw material and etc.,
3	Does the company have procedures in place for sustainable sourcing (including transportation)?	Yes
4	Has the company taken any steps to procure goods and services from local & small producers, including communities surrounding their place of work?	Yes. During the execution of the projects awarded to the Company, the Company to the extent possible / permitted under the contracts awarded procures raw materials from local & small produces / suppliers.
		The Company also utilizes the services of locals to the extent possible / permitted under the contacts awarded to it.
5	Does the company have a mechanism to recycle products and waste?	Recycling of the products is not applicable as the company is not engaged in manufacturing activities. Hazardous wastes are disposed off as per the statutory provisions

	Principle 3	
1	Total number of permanent employees as on March 31, 2017.	1,017
2	Total number of employees hired on temporary/ contractual/ casual basis.	Depending upon the requirements of each of the projects awarded to the Company, the Company engages employees on contractual basis
3	Number of permanent women employees.	10
4	Number of permanent employees with disabilities	2
5	Employee association	Nil
6	What percentage of your permanent employees is members of this recognized employee association?	Nil
7	Number of complaints relating to child labour, forced labour, involuntary labour, sexual harassment in the last financial year and pending, as on the end of the financial year.	Nil
8	Brief details of training Programme held for employees with respect to safety & skill up-gradation training in the last year	In major sites, the training programmes in respect of Environment & Health, Safety Awareness, Personal and Organisation Development, Time Management, Team building etc. was conducted.
		GETs and DETs Training
		On-the-job training was imparted to 68 GETs and 35 DETs at various sites.
		Health Awareness Programmes
		During the FY 2016-17, the Company has also conducted health programme viz. Cardio Camp and General Check up etc.

	Principle 4	
1	Has the company mapped its internal and external stakeholders? Yes/No	Yes
2	Out of the above, has the company identified the disadvantaged, vulnerable & marginalized stakeholders.	For the Internal Stakeholders
3	Are there any special initiatives taken by the company to engage with the disadvantaged, vulnerable and marginalized stakeholders?	

	Principle 5	
1	Does the policy of the company on human rights cover only the company or extend to the Group/ Joint Ventures/ Suppliers/ Contractors/ NGOs/ Others?	
2	How many stakeholder complaints have been received in the past financial year and what percent was satisfactorily resolved by the management?	Nil

	Principle 6	
1	Does the policy related to Principle 6 cover only the company or extends to the Group/ Joint Ventures/ Suppliers/ Contractors/ NGOs/ others.	The policy is basically applicable to the Company. The group companies have adopted similar policies
2	Does the company have strategies/ initiatives to address global environmental issues such as climate change, global warming, etc? Y/N. If yes, please give hyperlink for webpage etc.	Yes. The company addresses issues such as climate change, global warming through conservation of natural resources. To protect the environment hazardous wastes are disposed off as per the statutory provisions
3	Does the company identify and assess potential environmental risks? Y/N	Yes
4	Does the company have any project related to Clean Development Mechanism? If so, provide details thereof, in about 50 words or so. Also, if Yes, whether any environmental compliance report is filed?	Wherever the projects awarded to the Company permit adoption of Clean Development Mechanism, the Company strictly adheres to the same.
5	Has the company undertaken any other initiatives on – clean technology, energy efficiency, renewable energy, etc. Y/N. If yes, please give hyperlink for web page etc.	As part of the project execution the Company has undertaken initiatives relating to clean technology, energy efficiency, renewable energy, etc.
6	Are the Emissions/Waste generated by the company within the permissible limits given by CPCB/SPCB for the financial year being reported?	Yes, Complied to the extent applicable
7	Number of show cause/ legal notices received from CPCB/ SPCB which are pending (i.e. not resolved to satisfaction) as on end of Financial Year.	Nil

	Principle 7	
1	Is your company a member of any trade and chamber or association? If Yes, Name only those major ones that your business deals with:	Yes 1. National Highway Builders Federation 2. Builders Association of India
2	Have you advocated/ lobbied through above associations for the advancement or improvement of public good? Yes/No; if yes specify the broad areas	Whenever policy guidelines are issued, the Company has been providing its suggestion to the Government and above Associations. The Company officials have also attended seminars /workshops organized by the apex organizations for facilitating view on the policies.

	Principle 8			
1	Does the company have specified programmes/ initiatives/ projects in pursuit of the policy related to Principle 8?			
2	Are the programmes/ projects undertaken through in-house team/ own foundation/ external NGO/ government structures/ any other organization?	In house team		
3	What is your company's direct contribution to community development projects.	₹ 16.49 Millions		
4	Have you taken steps to ensure that this community development initiative is successfully adopted by the community?			

	Principle 9		
1	What percentage of customer complaints/consumer cases are pending as on the end of financial year.	Nil	
2	Does the company display product information on the product label, over and above what is mandated as per local laws?		
3	Is there any case filed by any stakeholder against the company regarding unfair trade practices, irresponsible advertising and/or anti-competitive behaviour during the last five years and pending as on end of financial year.	No	
4	Did your company carry out any consumer survey/ consumer satisfaction trends?	Not Applicable	

## **Independent Auditors' Report**

To the Members of **KNR Constructions Limited** 

#### **Report on the Standalone Ind AS Financial Statements**

We have audited the accompanying standalone Ind AS financial statements of KNR Constructions Limited ("the Company"), which comprise the Balance Sheet as at March 31, 2017, and the Statement of Profit and Loss (including Other Comprehensive Income), the Cash Flow Statement and the Statement of Changes in Equity for the year then ended, and a summary of the significant accounting policies and other explanatory information.

### Management's Responsibility for the Standalone Financial Statements

The Company's Board of Directors is responsible for the matters stated in Section 134(5) of the Companies Act, 2013 ("the Act") with respect to the preparation of these standalone Ind AS financial statements that give a true and fair view of the state of affairs(financial position), profit or loss (financial performance including other comprehensive income), cash flows and changes in equity of the Company in accordance with the accounting principles generally accepted in India, including the Indian Accounting Standards (Ind AS) prescribed under section 133 of the Act.

This responsibility also includes maintenance of adequate accounting records in accordance with the provisions of the Act for safeguarding the assets of the Company and for preventing and detecting frauds and other irregularities; selection and application of appropriate accounting policies; making judgments and estimates that are reasonable and prudent; and design, implementation and maintenance of adequate internal financial controls, that were operating effectively for ensuring the accuracy and completeness of the accounting records, relevant to the preparation and presentation of the standalone Ind AS financial statements that give a true and fair view and are free from material misstatement, whether due to fraud or error.

#### **Auditor's Responsibility**

Our responsibility is to express an opinion on these standalone Ind AS financial statements based on our audit.

In conducting our Audit, we have taken into account the provisions of the Act, the accounting and auditing standards and matters which are required to be included in the audit report under the provisions of the Act and the Rules made thereunder.

We conducted our audit of the standalone Ind AS financial statements in accordance with the Standards on Auditing specified under Section 143(10) of the Act. Those Standards require that we comply with ethical requirements and plan and perform the audit to obtain reasonable assurance about whether the standalone Ind AS financial statements are free from material misstatement.

An audit involves performing procedures to obtain audit evidence about the amounts and the disclosures in the standalone Ind AS financial statements. The procedures selected depend on the auditor's judgment, including the assessment of the risks of material misstatement of the standalone Ind AS financial statements, whether due to fraud or error. In making those risk assessments, the auditor considers internal financial control relevant to the Company's preparation of the standalone Ind AS financial statements that give a true and fair view in order to design audit procedures that are appropriate in the circumstances. An audit also includes evaluating the appropriateness of the accounting policies used and the reasonableness of the accounting estimates made by the Company's Directors, as well as evaluating the overall presentation of the standalone Ind AS financial statements.

We believe that the audit evidence we have obtained is sufficient and appropriate to provide a basis for our audit opinion on the standalone Ind AS financial statements.

#### Opinion

In our opinion and to the best of our information and according to the explanations given to us, the aforesaid standalone Ind AS financial statements give the information required by the Act in the manner so required and give a true and fair view in conformity with the accounting principles generally accepted in India including the Ind AS, of the state of affairs (financial position) of the Company as at March 31, 2017, and its profit/loss (financial performance including other comprehensive income), its cash flows and the changes in equity for the year ended on that date.

#### **Report on Other Legal and Regulatory Requirements**

1. As required by the Companies (Auditor's Report) Order, 2016 ("the Order") issued by the Central Government in terms of Section 143(11) of the Act, we give in **"Annexure A"** a statement on the matters specified in paragraphs 3 and 4 of the Order.

- 2. As required by section 143(3) of the Act, we report that:
  - a) We have sought and obtained all the information and explanations which to the best of our knowledge and belief were necessary for the purposes of our audit.
  - b) In our opinion proper books of account as required by law have been kept by the Company so far as appears from our examination of those books and proper returns adequate for the purposes of our audit.
  - c) The reports on the accounts of the branch offices of the Company audited under Section 143(8) of the Act have been dealt with in audited by the us.
  - d) The Balance Sheet, the Statement of Profit and Loss, the Cash Flow Statement and Statement of Changes in Equity dealt with by this Report are in agreement with the books of account.
  - e) In our opinion, the aforesaid standalone Ind AS financial statements comply with the Indian Accounting Standards prescribed under section 133 of the Act, read with Rule 7 of the Companies (Accounts) Rules, 2014 and the Companies (Accounting Standards) Amendment Rules, 2016.
  - f) On the basis of the written representations received from the directors as on March 31, 2017 taken on record by the Board of Directors, none of the directors is disqualified as on March 31, 2017 from being appointed as a director in terms of Section 164(2) of the Act.
  - g) With respect to the adequacy of the internal financial controls over financial reporting of the Company and the operating effectiveness of such controls, refer to our separate Report in **"Annexure B".**
  - With respect to the other matters to be included in the Auditor's Report in accordance with Rule 11 of the Companies (Audit and Auditors) Rules, 2014, in our opinion and to the best of our information and according to the explanations given to us:

- i. The Company does not have any pending litigations which would impact its material financial position.
- ii. The Company did not have any longterm contracts including derivative contracts for which there were any material foreseeable losses.
- iii. There has been no delay in transferring amounts, required to be transferred, to the Investor Education and Protection Fund by the Company.
- iv. The Company has provided requisite disclosures in its standalone Ind AS financial statements as to holdings as well as dealings in Specified Bank Notes during the period from November 8, 2016 to December 30, 2016. Based on the audit procedures performed and the representation provided to us by the management we report that the disclosures are in accordance with the books of account maintained by the Company and as produced to us by the Company. However as stated in the note 12.3 to the financial statements and as represented to us by the management during the aforesaid period ₹ 77.63 Lakhs has been utilized for other than permitted transactions and ₹ 12.08 Lakhs has been received from other than permitted transactions.

For Sukumar Babu & Co., Chartered Accountants Firm Regn. No: 004188S

Place: Hyderabad Date: 30-05-2017 C. Sukumar Babu Partner Membership No: 024293

#### **Annexure-A** to the Independent Auditors' Report

### (Referred to in paragraph 1 under the heading "Report on Other Legal and Regulatory Requirements" of our report on even date)

- i. a) The company is maintaining proper records showing full particulars, including quantitative details and situation of fixed assets;
  - b) The Fixed Assets have been physically verified by the management at regular intervals and no material discrepancies were noticed on such verification.
  - c) According to the information provided to us, the title deeds of immovable properties, as disclosed in Note 3 and 3.1 to standalone financial statements are held in the name of the company except the following assets.

Total Number of cases (Lands)	Whether leasehold / freehold	Gross block and net block as on 31-03-17 (₹ in Lakhs)	Remarks
33	Freehold	660.64	Lands are registered in the name of directors, relatives of directors for and on behalf of the company due to restrictions in registration of the lands in the name of the Company, by the land laws of respective states in which the land is situated.*

\*Company has taken undertaking from respective parties for having no interest in the lands.

- ii. As explained to us, inventories have been physically verified at regular intervals during the year by the management and no material discrepancies were noticed on physical verification. In our opinion, having regard to the nature of business and location of inventory, the frequency of verification is reasonable.
- iii. a) The Company has granted un-secured loans and advances to subsidiaries and associates during the year and the maximum amount involved during the period and the balances of said loans/advance were aggregating to ₹ 2055.99 Lakhs and ₹ 658.50 Lakhs respectively.

- b) There are no specific agreements for these transactions except in the case of two subsidiaries and one associate which state that the interest free unsecured loans are to be granted as per the terms and conditions of common loan agreements entered into by the subsidiary company with its lenders. In all other cases un-secured loans are given on an account basis. In the absence of agreements for these loans/advances, the terms and conditions and their impact on the interests of the Company cannot be ascertained. Hence, the question of regularity of payment of principal and interest dose not arise.
- iv. The Company has not entered into any transaction in respect of loans, investments, guarantee and securities, which attracts compliance to the provisions of the sections 185 and 186 of the Companies Act, 2013. Therefore the paragraph 3(iv) of the Order is not applicable to the company.
- v. According to the information and explanations given to us, the Company has not accepted deposits to which directions issued by the Reserve Bank of India and the provisions of section 73 to 76 or any other relevant provisions of the Companies Act, 2013 and rules framed there under, where applicable, during the year.
- vi. The maintenance of cost records has been specified by the Central Government under section 148(1) of the Companies Act, 2013. We have broadly reviewed the cost records maintained by the Company pursuant to the Companies(Cost Records and Audit) Rules, 2014, as amended and prescribed by the Central Government under sub-section(1) of Section 148 of the Companies Act, 2013, and are of the opinion that, prima facie, the prescribed cost records have been made and maintained. We have, however, not made a detailed examination of the cost records with a view to determine whether they are accurate or complete.
- vii. According to the information and explanations given to us, in respect of records of statutory dues:
  - The company, has been regular in depositing the undisputed statutory dues including Provident Fund, Employees' State Insurance, Income Tax, Wealth Tax,

Service Tax, Duty of Customs, Duty of Excise, Value added Tax, Sales Tax, Cess, and other statutory dues applicable to it, to the appropriate authorities.

- b) There were no undisputed amounts payable in respect of Provident fund, Employees' State Insurance, Income Tax, Wealth Tax, Service Tax, Duty of Customs, Duty of Excise, Value added Tax, Sales Tax, Cess, and other statutory dues in arrears as at March 31, 2017 for a period of more than six months from the date they became payable.
- c) The disputed statutory dues that have not been deposited on account of matters pending before appropriate authorities are as under :

Name of the statute	Nature of dues	Amount (Rupees in lakhs)	Period to which the amount Name relates	Forum where dispute is pending
Income Tax Act, 1961	Income Tax	Tax paid under protest	F.Y 2006-07	Income Tax Appellate Tribunal, Hyderabad.
Income Tax Act, 1961	Interest on TDS delay payments	9.86	F.Y 2009-10	Deputy Commissioner of Income Tax, Circle 14(2), Hyderabad
Andhra Pradesh Value Added Tax Act, 2005	VAT	45.35	F.Y 2010-11	Appellate Deputy Commissioner (C.T), Hyderabad.
Madhya Pradesh Value Added Tax Act,	VAT	34.97	F.Y 2014-15	Additional Commissioner of Appeals – Gwalior
2002	Entry Tax	41.13	F.Y 2010-11	Commissioner of Appeals - Gwalior
	Entry Tax	182.88	F.Y 2014-15	Additional Commissioner of Appeals - Gwalior
Sales tax and VAT laws	Entry Tax	28.87	F.Y 2009-10 to 11-12	Odisha High Court

- viii. During the year the company has not defaulted in repayment of loans or borrowing to the bank. The company has not issued debentures.
- ix. The Company has not raised moneys by way of initial public offer or further public offer (including debt instruments). In our opinion and according to the information and explanations given to us, the term loans have applied by the company during the year for the purposes for which they were raised.
- x. According to the information and explanation given to us by the management which have been relied by us, there were no frauds by the company or on the company by its officers or employees has been noticed or reported during the period under audit.
- xi. According to the information provided to us, and based on our examination of records, the company has paid managerial remuneration, in accordance with provision of the section 197 of the Companies Act, 2013.
- xii. In our opinion and according to the information provided to use, the company is not a Nidhi Company, therefore para 3(xii) of the Order is not applicable.
- xiii. In our opinion and according to the information provided to use, the transaction entered with the related parties are in compliance with section 177 and 188 of the Act and are disclosed in the financial statements as required by the applicable accounting standards.

- xiv. According to the information provided to us and based on our examination of records, the company has not made any preferential allotment or private placement of shares or fully or partly convertible debentures during the year.
- According to the information provided to us, the company has not entered into any non-cash transaction with directors or the persons connected with him covered under section 192 of the Companies Act 2013. Therefore, paragraph 3(xv) of the Order is not applicable to the company.
- xvi. The company is not required to be registered under section 45IA of the Reserve Bank of India Act, 1934.

#### For Sukumar Babu & Co.,

Chartered Accountants Firm Regn. No.004188S

#### C. Sukumar Babu

Place: Hyderabad Date: 30-05-2017 Partner Membership No: 024293

#### **ANNEXURE-B** to the Independent Auditors' Report

(Referred to in paragraph 2 (g) under the heading "Report on Other Legal and Regulatory Requirements" of our report on even date)

#### Report on the Internal Financial Controls under Clause (i) of Sub-section 3 of Section 143 of the Companies Act, 2013 ("the Act")

We have audited the internal financial controls over financial reporting of KNR Constructions Limited ("the Company") as of March 31, 2017 in conjunction with our audit of the standalone Ind AS financial statements of the Company for the year ended on that date.

#### Management's Responsibility for Internal Financial Controls

The Company's management is responsible for establishing and maintaining internal financial controls based on the internal control over financial reporting criteria established by the Company considering the essential components of internal control stated in the Guidance Note on Audit of Internal Financial Controls over Financial Reporting issued by the Institute of Chartered Accountants of India. These responsibilities include the design, implementation and maintenance of adequate internal financial controls that were operating effectively for ensuring the orderly and efficient conduct of its business. including adherence to company's policies, the safeguarding of its assets, the prevention and detection of frauds and errors, the accuracy and completeness of the accounting records, and the timely preparation of reliable financial information, as required under the Companies Act, 2013.

#### **Auditors' Responsibility**

Our responsibility is to express an opinion on the Company's internal financial controls over financial reporting based on our audit. We conducted our audit in accordance with the Guidance Note on Audit of Internal Financial Controls Over Financial Reporting (the "Guidance Note") and the Standards on Auditing. issued by ICAI and deemed to be prescribed under section 143(10) of the Companies Act, 2013, to the extent applicable to an audit of internal financial controls, both applicable to an audit of Internal Financial Controls and, both issued by the Institute of Chartered Accountants of India. Those Standards and the Guidance Note require that we comply with ethical requirements and plan and perform the audit to obtain reasonable assurance about whether adequate internal financial controls over financial reporting was established and maintained and if such controls operated effectively in all material respects.

Our audit involves performing procedures to obtain audit evidence about the adequacy of the internal financial controls system over financial reporting and their operating effectiveness.

Our audit of internal financial controls over financial reporting included obtaining an understanding of internal financial controls over financial reporting, assessing the risk that a material weakness exists, and testing and evaluating the design and operating effectiveness of internal control based on the assessed risk. The procedures selected depend on the auditor's judgment, including the assessment of the risks of material misstatement of the financial statements, whether due to fraud or error.

We believe that the audit evidence we have obtained is sufficient and appropriate to provide a basis for my /our audit opinion on the Company's internal financial controls system over financial reporting.

#### Meaning of Internal Financial Controls over Financial Reporting

A company's internal financial control over financial reporting is a process designed to provide reasonable assurance regarding the reliability of financial reporting and the preparation of financial statements for external purposes in accordance with generally accepted accounting principles. A company's internal financial control over financial reporting includes those policies and procedures that (1) pertain to the maintenance of records that, in reasonable detail, accurately and fairly reflect the transactions and dispositions of the assets of the company; (2) provide reasonable assurance that transactions are recorded as necessary to permit preparation of financial statements in accordance with generally accepted accounting principles, and that receipts and expenditures of the company are being made only in accordance with authorisations of management and directors of the company; and (3) provide reasonable assurance regarding prevention or timely detection of un authorised acquisition, use, or disposition of the company's assets that could have a material effect on the financial statements.

## Inherent Limitations of Internal Financial Controls over Financial Reporting

Because of the inherent limitations of internal financial controls over financial reporting, including the possibility of collusion or improper management override of controls, material misstatements due to error or fraud may occur and not be detected. Also, projections of any evaluation of the internal financial controls over financial reporting to future periods are subject to the risk that the internal financial control over financial reporting may become inadequate because of changes in conditions, or that the degree of compliance with the policies or procedures may deteriorate.

#### Opinion

In our opinion, the Company has, in all material respects, an adequate internal financial controls system over financial reporting and such internal financial controls over financial reporting were operating effectively as at March 31, 2017, based on the internal control over financial reporting criteria established by the Company considering the essential components of internal control stated in the Guidance Note on Audit of Internal Financial Controls Over Financial Reporting issued by the Institute of Chartered Accountants of India.

For Sukumar Babu & Co.,

Chartered Accountants Firm Regn. No.004188S

Place: Hyderabad Date: 30-05-2017 C. Sukumar Babu Partner Membership No: 024293

	Particulars	Note	As at March 31, 2017	As at March 31, 2016	As at April 01, 2015
ASSETS	j		Í III		· · · ·
1) No	on-current assets				
a)	Property, plant and equipment	3	26,068.89	17,620.66	16,094.57
b)	Capital work-in-progress		152.93	593.79	263.04
c)	Investment property	3.1	6,147.75	6,461.73	6,332.23
d)	Other Intangible assets	3.2	1.67	3.30	0.70
e)	Financial Assets				
	i) Investments	4	398.85	398.85	398.85
	ii) Other Investments	4	46,229.61	33,229.61	14,803.1
	iii) Loans	5	313.15	760.93	699.38
	iv) Other financial assets	6	1,389.01	2,256.49	2,226.3
f)	Deferred tax assets (Net)	7	4,321.04	3,737.70	3,261.70
g)	Non current tax assets (Net)	8	7,892.72	4,662.86	3,914.02
h)	Other non-current assets	9	2,753.66	2,492.33	2,305.5
/	Total Non-current assets		95,669.28	72,218.25	50,299.49
2) Cu	rrent assets				
a)	Inventories	10	5,735.51	3,534.98	3,590.5
b)	Financial assets				
	i) Investments in Associates held for sale	4	1,346.31	-	
	ii) Other Investments	4	5,533.72	4,894.68	3,537.5
	iii) Trade receivables	11	16,395.99	12,936.34	17,650.1
	iv) Cash and cash equivalents	12	2,464.05	1,508.55	1,572.60
	v) Bank balances, other than (iv) above	13	- 2,404.05	105.25	1,072.00
	vi) Loans	5	3,177.35	877.35	1,051.20
	vii) Other financials assets	6	13,155.13	8,463.14	8,266.7
c)	Current tax assets (Net)	8	474.53	4,140.74	1,517.3
d)	Other current assets	14	17,841.16	17,176.06	12,939.12
u)	Total Current assets	14	66,123.75	53,637.09	50,125.30
OTAL ASSE			161,793.03	125,855.34	100,424.8
	AND LIABILITIES		101,75.05	123,033.34	100,424.0.
	uity				
<b>Ly</b>	Equity Share capital	15	2,812.35	2,812.35	2,812.3
a)	Other equity	15	86,735.09	70,958.75	55,552.80
	Total equity	10	89,547.44	73,771.10	<u>58,365.2</u>
Lia	abilities		09,547.44	75,771.10	J0,J0J.2
	on-current liabilities				
a)	Financial liabilities				
۵)	i) Borrowings	17	13,027.50	8,548.13	2,813.1
	ii) Trade Payables	17	827.27	827.27	827.2
	iii) Other financial liabilities	19	321.19	333.61	361.6
b)	Provisions	20	173.18	230.62	171.8
D)	Other non-current liabilities	20	1.822.97	1,858.31	1,710.4
()		21	1,822.97	11,797.94	<b>5,884.3</b>
2) Cu	Total non-current liabilities Current liabilities		10,172.11	11,/97.94	5,004.5
21 Cu	Financial liabilities				
		17		2,702.51	6,004.6
a)	i) Borrowings	17	- 12 ( 20 02	/	
			13,438.83	10,380.98	6,223.24
	ii) Trade Payables		47.0/5./2		
a)	ii) Trade Payables iii) Other financial liabilities	19	17,845.43	16,207.09	
a)	ii) Trade Payables iii) Other financial liabilities Provisions	19 20	1,281.19	1,118.89	1,063.6
a)	ii) Trade Payables iii) Other financial liabilities Provisions Other current liabilities	19	1,281.19 23,508.03	1,118.89 9,876.83	1,063.6 17,599.5
a) b) c)	ii) Trade Payables iii) Other financial liabilities Provisions	19 20	1,281.19	1,118.89	5,284.24 1,063.63 17,599.57 <b>36,175.29</b> 100,424.85

# Balance Sheet as at March 31, 2017

(₹ in Lakhs)

See accompanying notes forming part of financial statements

As per our report of even date attached

For Sukumar Babu & Co.,

Chartered Accountants (Firm Regn. No. 004188S)

#### C.Sukumar Babu

Partner Membership No: 024293

Place : Hyderabad Date : 30-05-2017

Annual Report 2016 - 17

K.Narasimha Reddy Managing Director DIN: 00382412

For and on behalf of the Board

S.Vaikuntanathan Vice President (F&A) K. Jalandhar Reddy Executive Director & CFO DIN: 00434911

M.V.Venkata Rao Company Secretary

# Statement of Profit and Loss for the year ended March 31, 2017

(₹ in Lakhs)

	Particulars	Note	Year Ended March 31, 2017	Year Ended March 31, 2016
I.	Revenue from Operations	23	154,105.26	90,254.74
II	Other income	24	3,027.57	3,172.18
ш	Total Revenue (I + II)		157,132.83	93,426.92
IV	Expenses			
	Cost of materials consumed	25	33,508.87	27,917.35
	Construction Expenses	26	89,304.73	40,134.18
	Employee benefits expense	27	5,523.72	4,311.83
	Finance costs	28	2,189.88	1,323.74
	Depreciation and amortization expense	29	6,387.32	4,225.34
	Other expenses	30	2,809.98	2,601.13
	Total expenses (IV)		139,724.50	80,513.57
V	Profit before exceptional items and tax (III - IV)		17,408.33	12,913.35
VI	Exceptional items	31	1,086.64	-
VII	Profit/(Loss) before tax (V - VI)		16,321.69	12,913.35
VIII	Tax expense	32		
	1) Current tax		1,209.47	1,640.44
	2) Adjustment of tax relating to earlier periods		(2.49)	(4,372.26)
	3) Deferred tax		(610.39)	(462.17)
			596.59	(3,193.99)
IX	Profit/(Loss) for the year (VII - VIII)		15,725.10	16,107.34
x	Other comprehensive income/(loss)	33		
a)	Items that will not be reclassified to profit or loss			
	Remeasurements of the defined benefit plans		78.36	(39.97)
	Deferred Tax on above items		(27.12)	13.83
b)	Items that will be reclassified to profit or loss		-	-
XI	Total Comprehensive Income for the year (IX+X) (Comprising Profit (Loss) and Other Comprehensive Income for the period)		15,776.34	16,081.20
XII	Earnings per equity share : (In Rs.)			
	1) Basic	38	11.18	11.45
	2) Diluted		11.18	11.45
Corp	orate information and Significant accounting policies	1 & 2		

See accompanying notes forming part of financial statements

As per our report of even date attached

For Sukumar Babu & Co., Chartered Accountants (Firm Regn. No. 004188S)

**C.Sukumar Babu** Partner Membership No: 024293

Place : Hyderabad Date : 30-05-2017 For and on behalf of the Board

K.Narasimha Reddy Managing Director DIN: 00382412

**S.Vaikuntanathan** Vice President (F&A) K. Jalandhar Reddy Executive Director & CFO DIN: 00434911

M.V.Venkata Rao Company Secretary

### Statement of Changes in Equity for the Year Ended March 31, 2017

Equity Share Capital		(₹ in Lakhs)
Particulars	Number of Shares	Amount
Balance as at April 1, 2015	28,123,460	2,812.35
Add: Equity shares allotted during the year	-	-
Balance as at March 31, 2016	28,123,460	2,812.35
Add: Equity shares allotted during the year	-	-
Balance as at March 31, 2017 *	140,617,300	2,812.35

\*The company's Equity shares has been split on December 14, 2016 (Record date) from face value of ₹10/- to ₹2/- each.

#### **Other Equity** В

		Reserv	Items of other comprehensive income/(loss)			
Particulars	Securities Premium Reserve	General Reserve	Exchange difference on transaction & translation	Surplus in the statement of profit and loss	Other items of Other Comprehensive Income	Total
Balance as at 1st, April, 2015	12,599.31	2,849.00	(1.65)	40,094.29	11.91	55,552.86
Profit for the year	-	-	-	16,107.34	-	16,107.34
Other Comprehensive Income/loss for the year (Net of Taxes)	-	-	-	-	(26.14)	(26.14)
Payment of Dividends	-	-	-	(562.46)	-	(562.46)
Payment of Dividend Distribution tax	-	-	-	(114.50)	-	(114.50)
Written off during the period	-	-	1.65		-	1.65
Balance as at March 31, 2016	12,599.31	2,849.00	-	55,524.67	(14.23)	70,958.75
Balance as at 1st, April, 2016	12,599.31	2,849.00	-	55,524.67	(14.23)	70,958.75
Profit for the year	-	-	-	15,725.10	-	15,725.10
Other Comprehensive Income/loss for the year (Net of Taxes)	-	-	-	-	51.24	51.24
Payment of Dividend	-	-	-	-	-	-
Payment of Dividend Distribution tax	-	-	-	-	-	-
Balance as at March 31, 2017	12,599.31	2,849.00	-	71,249.77	37.01	86,735.09

See accompanying notes forming part of financial statements

As per our report of even date attached

For Sukumar Babu & Co., **Chartered Accountants** (Firm Regn. No. 004188S)

**C.Sukumar Babu** Partner Membership No: 024293

Place : Hyderabad Date : 30-05-2017

For and on behalf of the Board

K.Narasimha Reddy Managing Director DIN: 00382412

S.Vaikuntanathan Vice President (F&A)

K. Jalandhar Reddy Executive Director & CFO DIN: 00434911

> M.V.Venkata Rao **Company Secretary**

# Cash Flow Statement for the Year Ended March 31, 2017

		(₹ In Lakhs)
Particulars	Year Ended March 31, 2017	Year Ended March 31, 2016
A) Cash Flow from Operating Activities		
Profit before tax	16,321.69	12,913.35
Adjustments for :		
Depreciation and Amortisation	6,387.32	4,225.34
Loss/(Profit) on sale of Property, Plant and Equipme Investment Property (Net)	ent, (247.45)	(268.74)
Liabilities no longer required Written Back	(349.66)	(500.86)
Bad Debts / Advances Written Off	54.64	262.77
(Gain) / Loss on Fair value of Mutual Funds	(6.68)	1.95
Interest Income on Fair Value of Financial instruments	(44.71)	(61.54)
Provision for Impairment of investments	1,086.64	-
Provision for Doubtful Advances and Other receivables	200.00	(11.31)
Dividend received on current investments	(14.90)	-
Finance cost	2,189.88	1,323.74
Interest Income	(473.21)	(283.39)
Operating profit before working capital changes	25,103.56	17,601.31
Changes in working capital:		
(Increase)/Decrease in Trade and Other Receivables a prepayments	and (8,374.01)	(167.51)
(Increase)/Decrease in Inventories	(2,200.53)	55.61
Increase/(Decrease) in Trade and other Payables	(349.66)       (5         (349.66)       (5         (6.68)       (44.71)         (44.71)       (44.71)         (1,086.64)       (14.90)         (14.90)       (14.90)         (14.90)       (14.90)         (14.90)       (14.90)         (14.90)       (14.90)         (14.90)       (14.90)         (14.90)       (14.90)         (14.90)       (14.90)         (14.90)       (14.90)         (1,807.51)       (1,807.51)	8,411.53
Cash generated / (used) from Operations	32,400.66	25,900.94
Income Taxes (paid) / Refund	(74612)	(564.27)
Net Cash Flows from / (used in) Operating Activities - (A)	31,654.54	25,336.67
B) Cash flow from Investing Activities		
Proceeds from sale of property, plant and equipment	821.25	467.67
Payments for property, plant and equipment and Capital Wo in-Progress	ork- (14,652.88)	(6,413.21)
Interest Received	381.99	251.68
Bank Balances not considered as cash and cash equivalents	s 383.47	(163.11)
Loans/Advances to Subsidiaries/Associates and others	(1,807.51)	173.90
Investments in Subsidiaries, Associates and Others	(16,065.31)	(19,785.61)
Dividend received on current investments	14.90	
TDS on Interest Received	(24.51)	(7612)
Net Cash flow from / (used In) Investing Activities - (B)	(30,948.60)	(25,544.80)

		(₹ In Lakhs)
Particulars	Year Ended March 31, 2017	Year Ended March 31, 2016
C) Cash flow from Financing Activities		
Proceeds from borrowings	7,960.14	10,014.98
Repayment of borrowings	(2,526.54)	(4,668.10)
Increase / (decrease) in short term borrowings	(2,702.51)	(3,302.10)
Finance cost paid	(2,203.31)	(1,281.60)
Dividend and Dividend Tax Paid	-	(676.96)
Net cash flow from / (used in) Fnancing Activities - (C)	527.78	86.22
Net increase (decrease) in cash and cash equivalents - (A+B+C)	1,233.72	(121.91)
Cash & Cash Equivalents at the beginning of the year	410.40	532.31
Cash & Cash Equivalents at end of the year (Refer note:1)	1,644.12	410.40
Note:		
1 Cash & Cash equivalents		
Cash on hand	37.07	57.70
Bank Balance and Cheques on Hand - Current Account	1,607.05	352.70
2 The Cash flow statement is prepared in accordance with the Indire Flow Statements and presents the cash flows by operating, investig		
3 Previous year's figures have been regrouped, wherever necessary.		
4 Figures in brackets represent cash outflows.		

As per our report of even date attached

For Sukumar Babu & Co., Chartered Accountants

(Firm Regn. No. 004188S)

**C.Sukumar Babu** Partner Membership No: 024293

Place : Hyderabad Date : 30-05-2017

For and on behalf of the Board

K.Narasimha Reddy Managing Director DIN: 00382412

**S.Vaikuntanathan** Vice President (F&A) K. Jalandhar Reddy Executive Director & CFO DIN: 00434911

> M.V.Venkata Rao Company Secretary

### 1. Corporate Information:

KNR Constructions Limited ('the Company') is a company domiciled in India with its registered office at C- 125, Anand Niketan, New Delhi. The Company has been incorporated under the provisions of Indian Companies Act in 1995. The shares of the Company are listed on the both the stock exchanges (BSE & NSE) India in 2008 pursuant to the Public offer of Equity Shares. The Company is engaged in the business of infrastructure sector, primarily in the construction of roads, bridges, flyovers and irrigation projects.

### 2. Significant Accounting Policies

### 21 Statement of Compliance

These financial statements have been prepared in accordance with Indian Accounting Standards ("Ind AS") as per the Companies (Indian Accounting Standards) Rules, 2015 notified under Companies Act, 2013, (the 'Act') and other relevant provisions of the Act.

The Company's financial statements up to and for the year ended 31 March, 2016 were prepared in accordance with the Companies (Accounting Standards) Rules, 2006, notified under the Act and other relevant provisions of the Act.

As these are the Company's first financial statements prepared in accordance with Indian Accounting Standards (Ind AS), Ind AS 101, First-time Adoption of Indian Accounting Standards has been applied. An explanation of how the transition to Ind AS has affected the previously reported financial position, financial performance and cash flows of the Company is provided in Note 47.

### 2.2 Basis of Preparation & Presentation

These financial statements are prepared in accordance with Indian Accounting Standards (Ind AS) under the historical cost convention on the accrual basis except for certain financial instruments which are measured at fair values, the provisions of the Companies Act, 2013 ('Act') (to the extent notified) and guidelines issued by the Securities and Exchange Board of India (SEBI). The Ind AS are prescribed under Section 133 of the Act read with Rule 3 of the Companies (Indian Accounting Standards) Rules, 2015 and Companies (Indian Accounting Standards) Amendment Rules, 2016.

### 2.3 Current and non-current classification

All the assets and liabilities have been classified as current or non-current, wherever applicable, as per the operating cycle of the Company as per Schedule III to the Act. Operating cycle for the business activities of the Company covers the duration of the project/ contract/ service including the defect liability period, wherever applicable, and extends up to the realization of receivables (including retention monies) within the credit period normally applicable to the respective project.

### 2.4 Fair Value Measurement

The company measures certain financial instruments, such as derivatives and other items in its financial statements at fair value at each balance sheet date.

All assets and liabilities for which fair value is measured or disclosed in the financial statements are categorized within fair value hierarchy based on the low level of input that is significant to the fair value measurement as a whole:

Level 1 – Quoted prices (unadjusted) in active markets for identical assets and liabilities.

Level 2 – Inputs other than quoted prices included within level 1 that are observable for the asset or liability, either directly (i.e. as prices) or indirectly (observable inputs).

Level 3 – Inputs for the assets and liabilities that are not based on observable market data (unobservable inputs).

When measuring the fair value of an asset or a liability, the Company uses observable market data as far as possible. If the inputs used to measure the fair value of an asset or a liability fall into different levels of the fair value hierarchy, then the fair value measurement is categorized in its entirety in the same level of the fair value hierarchy as the lowest level input that is significant to the entire measurement.

The Company recognizes transfers between levels of the fair value hierarchy at the end of the reporting period during which the change has occurred.

### 2.5 **Property, plant and equipment (PPE)**

Items of property, plant and equipment are measured at cost, which includes capitalized borrowing costs, less accumulated depreciation and accumulated impairment losses, if any

Cost of an item of property, plant and equipment comprises its purchase price, including import duties and non-refundable purchase taxes, after deducting trade discounts and rebates, any directly attributable cost of bringing the item to its working condition for its intended use and estimated costs of dismantling and removing the item and restoring the site on which it is located.

The cost of a self-constructed item of property, plant and equipment comprises the cost of materials and direct labor, any other costs directly attributable to bringing the item to working condition for its intended use, and estimated costs of dismantling and removing the item and restoring the site on which it is located. If significant parts of an item of property, plant and equipment have different useful lives, then they are accounted for as separate items (major components) of property, plant and equipment.

Any gain or loss on disposal of an item of property, plant and equipment is recognized in profit or loss.

Subsequent expenditure is capitalized only if it is probable that the future economic benefits associated with the expenditure will flow to the Company.

Depreciation is calculated on cost of items of property, plant and equipment in the manner and as per the useful life prescribed under Schedule-II to the Act except the below mentioned assets, and is generally recognized in the statement of profit and loss. Depreciation on additions (disposals) is provided on a pro-rata basis i.e. from (up to) the date on which asset is ready for use (disposed of ).

Depreciation method, useful lives and residual values are reviewed at each financial year-end and adjusted if appropriate.

For the Assets costing up to Rs. 5,000 are depreciated fully in the year of purchase.

The following asset category has useful life different from the life specified in Schedule II of the Companies Act, 2013 based on the management's assessment

S. No.	Description	Useful life given as per Companies Act 2013	Company's estimated useful life
1.	Buildings		
	- RCC structure	60 years	60 years
	- Temporary structure	3 Years	3 Years
2.	Plant and Machinery		
	<ul> <li>Concreting, crushing, piling equipment's and road making equipment's</li> </ul>	12 Years	7 Years *
	Heavy Lift equipment's		
	- Cranes < 100 tons	15 Years	7 Years *
	- Earth-moving equipment's	9 Years	7 Years *
	- Construction Accessories	12 Years	3 Years **
	<ul> <li>Others including Material Handling / Pipeline / Welding Equipment's</li> </ul>	12 Years	7 Years *

S. No.	Description	Useful life given as per Companies Act 2013	Company's estimated useful life
3.	Furniture and fittings	10 Years	10 Years
4.	Motor Vehicles		
	- Motor cycles, Scooters and other mopeds	10 Years	10 Years
	- Motor buses, motor lorries, motor cars and motor taxies	8 Years	8 Years
5	Office equipment's	5 Years	5 Years
6	Computers and data processing units		
	- Servers and networks	6 Years	6 Years
	- End user devices, such as, desktops, laptop etc.,	3 Years	3 Years
	Intangible Assets		
	- Computer Software's	As per accounting standard	3 Years
7	Laboratory equipment's	10 years	7 years *

\* The Company estimated life of the asset as 7 years.

\*\* The Company estimated life of the asset as 3 years as the assets have been used for more number of times / shifts as compared to the other ones.

Where cost of a part of the asset ("asset component") is significant to total cost of the asset and useful life of that part is different from the useful life of the remaining asset, useful life of that significant part is determined separately and such asset component is depreciated over its separate useful life.

Gains or losses arising from the retirement or disposal of property, plant and equipment are determined as the difference between the estimated net disposal proceeds and the carrying amount of the asset and are recognised in the income statement on the date of retirement or disposal.

#### 2.6 Capital Work-in-progress

Capital work-in-progress are carried at cost, comprising direct cost, related incidental expenses and attributable borrowing cost less refundable taxes.

### 2.7 Investment property

Investment properties are properties held to earn rentals and/or for capital appreciation (including property under construction for such purposes). Investment properties are measured initially at cost, including transaction costs. Subsequent to initial recognition, investment properties are measured in accordance with the Ind AS 16's requirement for cost model.

An investment property is derecognized upon disposal or when the investment property is permanently withdrawn from use and no further economic benefits expected from disposal. Any gain or loss arising on derecognition of the property is included in profit or loss in the period in which the property is derecognized.

#### 2.8 Intangible assets

Intangible assets are stated at original cost net of tax/duty credits availed, if any, less accumulated amortization and cumulative impairment. Intangible assets are recognised when it is probable that the future economic benefits that are attributable to the asset will flow to the enterprise and the cost of the asset can be measured reliably. Pre-operative expenses including administrative and other general overhead expenses that are specifically attributable to acquisition of intangible assets are allocated and capitalized as a part of the cost of the intangible assets. Intangible assets are amortized over their useful life.

Asset	Useful life
Computer Software	3 years

### 2.9 Investment in Subsidiaries, Associates, Joint Ventures and Mutual Funds

On initial recognition, these investments are recognised at fair value plus any directly attributable transaction cost. Subsequently, they are measured at cost.

Investments in mutual funds are carried at fair value through profit and loss.

Investments are classified as 'held for sale' when all of the following criteria's are met:

- (i) decision has been made to sell,
- (ii) the assets are available for immediate sale in its present condition,
- (iii) the assets are being actively marketed and
- (iv) sale has been agreed or is expected to be concluded within 12 months of the Balance Sheet date.

Subsequently, such investments classified as held for sale are measured at the lower of its carrying value and fair value less impairment.

Investments in joint operations are recognised at cost with adjustment to respective share of profit/loss.

#### 210 Inventories

Raw Materials, construction materials and stores & spares are valued at weighted average cost or net realizable value whichever is less. Cost includes all charges in bringing the materials to the place of usage, excluding refundable duties and taxes.

### 211 Financial instruments

i. Classification and subsequent measurement

### **Financial assets**

Financial asset is

- Cash/Equity Instrument of another Entity,
- Contractual right to
  - a) receive cash/another Financial Asset from another Entity, or
  - b) exchange Financial Assets or Financial Liabilities with another Entity under conditions that are potentially favourable to the Entity.

On initial recognition, a financial asset is classified as measured at

- Amortized cost;
- FVTOCI debt investment;
- FVTOCI equity investment; or
- FVTPL

Financial assets are not reclassified subsequent to their initial recognition, except if and in the period the Company changes its business model for managing financial assets.

A financial asset is measured at amortized cost if it meets both of the following conditions and is not designated as at FVTPL:

- the asset is held within a business model whose objective is to hold assets to collect contractual cash flows; and
- the contractual terms of the financial asset give rise on specified dates to cash flows that are solely payments

of principal and interest on the principal amount outstanding.

A debt investment is measured at FVTOCI if it meets both of the following conditions and is not designated as at FVTPL:

- the asset is held within a business model whose objective is achieved by both collecting contractual cash flows and selling financial assets; and
- the contractual terms of the financial asset give rise on specified dates to cash flows that are solely payments of principal and interest on the principal amount outstanding.

All financial assets not classified as measured at amortized cost or FVTOCI as described above are measured at FVTPL. This includes all derivative financial assets. On initial recognition, the Company may irrevocably designate a financial asset that otherwise meets the requirements to be measured at amortized cost or at FVTOCI or at FVTPL if doing so eliminates or significantly reduces an accounting mismatch that would otherwise arise.

### **Financial liabilities**

Financial liability is Contractual Obligation to

- deliver cash or another Financial Asset to another Entity, or
- exchange Financial Assets or Financial Liabilities with another Entity under conditions that are potentially unfavourable to the Entity

Financial liabilities are classified as measured at amortized cost or FVTPL. A financial liability is classified as at FVTPL if it is classified as held for trading, or it is a derivative or it is designated as such on initial recognition. Financial liabilities at FVTPL are measured at fair value and net gains and losses, including any interest expense, are recognized in profit or loss. Other financial liabilities are subsequently measured at amortized cost using the effective interest method. Interest expense and foreign exchange gains and losses are recognized in profit or loss. Any gain or loss on de-recognition is also recognized in profit or loss.

### ii. De-recognition

### **Financial assets**

The Company derecognises a financial asset when the contractual rights to the cash flows from the financial asset expire, or it transfers the rights to receive the contractual cash flows in a transaction in which substantially all of the risks and rewards of ownership of the financial asset are transferred or in which the Company neither transfers nor retains substantially all of the risks and rewards of ownership and does not retain control of the financial asset.

### Financial liabilities

The Company derecognises a financial liability when its contractual obligations are discharged or cancelled, or expire.

The Company also derecognises a financial liability when its terms are modified and the cash flows under the modified terms are substantially different. In this case, a new financial liability based on the modified terms is recognized at fair value. The difference between the carrying amount of the financial liability extinguished and the new financial liability with modified terms is recognized in profit or loss.

### iii. Impairment

### Impairment of financial instruments

In accordance with Ind AS 109, the Company applies Expected Credit Loss (ECL) model for measurement and recognition of impairment loss on the following financial assets and credit risk exposure:

- Financial assets that are measured at amortized cost
- Trade receivables

The Company follows 'simplified approach' for recognition of impairment loss allowance on trade receivables which do not contain a significant financing component. The application of simplified approach does not require the company to track changes in credit risk. Rather, it

recognizes impairment loss allowance based on lifetime ECLs at each reporting date, right from its initial recognition

Expected credit losses are a probability weighted estimate of credit losses. Credit losses are measured as the present value of all cash shortfalls (i.e. the difference between the cash flows due to the Company in accordance with the contract and the cash flows that the Company expect to receive).

#### Impairment of non-financial assets

The Company's non-financial assets, other than deferred tax assets are reviewed at each reporting date to determine whether there is any indication of impairment. If any such indication exists, then the asset's recoverable amount is estimated.

For impairment testing, assets that do not generate independent cash inflows are grouped together into cash-generating units (CGUs). Each CGU represents the smallest group of assets that generates cash inflows that are largely independent of the cash inflows of other assets or CGUs.

The recoverable amount of a CGU (or an individual asset) is the higher of its value in use and its fair value less costs to sell. Value in use is based on the estimated future cash flows, discounted to their present value using a pre-tax discount rate that reflects current market assessments of the time value of money and the risks specific to the CGU (or the asset).

An impairment loss is recognized, if the carrying amount of an asset or CGU exceeds its estimated recoverable amount. Impairment losses are recognized in the statement of profit and loss. Impairment loss recognized in respect of a CGU is allocated first to reduce the carrying amount of any goodwill allocated to the CGU, and then to reduce the carrying amounts of the other assets of the CGU (or group of CGUs) on a pro rata basis.

### 212 Cash and cash equivalents

Cash and bank balances also include fixed deposits, margin money deposits, earmarked balances with banks and other bank balances which have restrictions on repatriation. Short term and liquid investments being not free from more than insignificant risk of change in value, are not included as part of cash and cash equivalents.

### 213 **Provisions**

Provisions are recognised only when:

- An entity has a present obligation (legal or constructive) as a result of a past event
- b) It is probable that an outflow of resources embodying economic benefits will be required to settle the obligation; and
- c) A reliable estimate can be made of the amount of the obligation.

Reimbursement expected in respect of expenditure required to settle a provision is recognised only when it is virtually certain that the reimbursement will be received.

Provisions are measured at the present value of management's best estimate of the expenditure required to settle the present obligation at the end of the reporting period. The discount rate used to determine the present value is a pretax rate that reflects current market assessments of the time value of money and the risks specific to the liability. The increase in the provision due to the passage of time is recognised as interest expense.

# 214 Contingent liability, Contingent Assets and Commitments

Contingent liability is disclosed in case of

- A present obligation arising from past events, when it is not probable that an outflow of resources will be required to settle the obligation
- A present obligation arising from past events, when no reliable estimate is possible.

Contingent assets are disclosed where an inflow of economic benefits is probable.

Commitments are future liabilities for contractual expenditure. Commitments

are classified and disclosed as follows:

- a) Estimated amount of contracts remaining to be executed on capital account and not provided for
- b) Other non-cancellable commitments, if any, to the extent they are considered material and relevant in the opinion of management.
- c) Other commitments related to sales/procurements made in the normal course of business are not disclosed to avoid excessive details.

Contingent liabilities, Contingent assets and Commitments are reviewed at each Balance Sheet date.

### 215 Revenue recognition

### **Accounting for Construction contracts**

The Company follows the percentage completion method, based on the proportion that contract cost incurred as on reporting date to the total estimated contract cost including escalations/ variations as per Ind AS 11, Construction Contracts.

An expected loss on the construction contract shall be recognised as an expense immediately in accordance with Ind AS – 11.

### Accounting for Claims

Claims are accounted as income in the period of receipt of arbitration award or acceptance by client or evidence of acceptance received. Interest awarded, being in the nature of additional compensation under the terms of the contract, is accounted as other Income on receipt of favourable arbitration award.

### Accounting for Interest in Joint Operations

In respect of Joint operations, the company's share of profit/loss in joint operations is taken in statement of profit and loss.

#### **Other Income**

**Interest income:** Finance income is accrued on a time proportion basis, by reference to the principal outstanding and the applicable Effective interest rate (EIR). Other income is accounted for on accrual basis. Where the receipt of income is uncertain, it is accounted for on receipt basis

**Dividend income:** Dividends are recognised in profit or loss only when the right to receive payment is established, it is probable that the economic benefits associated with the dividend will flow to the company, and the amount of the dividend can be measured reliably.

**Other Items of Income:** Other items of income are accounted as and when the right to receive arises and it is probable that the economic benefits will flow to the company and the amount of income can be measured reliably.

### **216 Employee benefits**

#### a) Short term employee benefits:

All employee benefits falling due wholly within twelve months of rendering the service are classified as short-term employee benefits. The benefits like salaries, wages, short term compensated absences etc. Expenses on non-accumulating compensated absences is recognised in the period in which the absences occur.

### b) Post-employment benefits:

Defined contribution plans: i. The state governed provident fund scheme, employee state insurance scheme and employee pension scheme are defined contribution plans. The contribution paid/ payable under the schemes is recognised during the period in which the employee renders the related service.

ii. Defined benefit plans: The employees' group gratuity fund schemes are managed by Life Insurance Corporation of India (L.I.C), and post-retirement provident fund scheme are the Company's defined benefit plans. The present value of the obligation under such defined benefit plans is determined based on actuarial valuation using the Projected Unit Credit Method.

> The obligation is measured at the present value of the estimated future cash flows. The discount rate used for determining the present value of the obligation under defined benefit plans, is based on the market yield on government securities of a maturity period equivalent to the weighted average maturity profile of the related obligations at the Balance Sheet date.

> Re measurement, comprising actuarial gains and losses, the return on plan assets (excluding net interest) and any change in the effect of asset ceiling (wherever applicable) are recognised in other comprehensive income and is reflected immediately in retained earnings and is not reclassified to profit and loss.

> The net interest cost is calculated by applying the discount rate to the net balance of the defined benefit obligation and the fair value of plan assets. This cost is included in employee benefit expense in the statement of profit and loss.

> In case of funded plans, the fair value of the plan assets is reduced from the gross obligation under the defined benefit plans to recognize the

obligation on a net basis.

Gains or losses on the curtailment or settlement of any defined benefit plan are recognised when the curtailment or settlement occurs. Past service cost is recognised as expense at the earlier of the plan amendment or curtailment and when the Company recognizes related restructuring costs or termination benefits.

### 217 Taxes on Income

Income tax comprises of current and deferred tax. It is recognized in profit or loss except to the extent that it relates to an item recognized directly in equity or in other comprehensive income.

### i. Current tax

Current tax comprises the expected tax payable or receivable on the taxable income or loss for the year and any adjustment to the tax payable or receivable in respect of previous years. The amount of current tax reflects the best estimate of the tax amount expected to be paid or received after considering the uncertainty, if any, related to income taxes. It is measured using tax rates (and tax laws) enacted or substantively enacted by the reporting date.

Current tax assets and current tax liabilities are offset only if there is a legally enforceable right to set off the recognised amounts, and it is intended to realise the asset and settle the liability on a net basis or simultaneously.

### ii. Deferred tax

Deferred tax is recognised on temporary differences between the carrying amounts of assets and liabilities in the financial statements and the corresponding tax bases used in the computation of taxable profit. Deferred tax liabilities are

generally recognised for all taxable temporary differences. Deferred tax assets are generally recognised for all deductible temporary differences to the extent that it is probable that taxable profits will be available against which those deductible differences can be temporary utilized. Such deferred tax assets and liabilities are not recognised if the temporary differences arise from the initial recognition (other than in a business combination) of assets and liabilities in a transaction that affects neither the taxable profit nor the accounting profit. In addition, deferred tax liabilities are not recognised if the temporary difference arises from the initial recognition of goodwill.

The carrying amount of deferred tax assets is reviewed at the end of each reporting period and reduced to the extent that it is no longer probable that sufficient taxable profits will be available to allow all or part of the asset to be recovered. Deferred tax assets and liabilities are measured at the tax rates that are expected to apply in the period in which the liability is settled or the asset realised, based on tax rates (and tax laws) that have been enacted or substantively enacted by the end of the reporting period.

### iii. Minimum Alternate Tax (MAT)

Minimum Alternative Tax ("MAT") under the provisions of the Incometax Act, 1961 is recognised as current tax in the statement of profit and loss. The credit available under the Act in respect of MAT paid is recognised as an asset only when and to the extent there is convincing evidence that the Company will pay normal income tax during the period for which the MAT credit can be carried forward for set-off against the normal tax liability. MAT credit recognised as an asset is reviewed at each balance sheet date and written down to the extent the aforesaid convincing evidence no longer exists.

#### 218 Leases

Leases in which a substantial portion of risks and rewards of ownership are retained by the lessor are classified as operating leases. Payments and receipts under such leases are recognised to the Statement of Profit and loss on a straightline basis over the term of the lease unless the lease payments to the lessor are structured to increase in line with expected general inflation to compensate for the lessor's expected inflationary cost increase, in which case the same are recognised as an expense in line with the contractual term.

### **219 Foreign currencies**

- a) The Functional Currency of the Company is Indian Rupees(INR), and these financial statements are presented in Indian rupees(Lakhs)
- b) Foreign Currency transactions are recorded on initial recognition in the reporting currency, using the exchange rate on the date of the transaction.
- c) At each Balance Sheet date, foreign currency monetary items are reported using the closing rate or at amount likely to be realized from or required to disburse. Exchange differences that arise on settlement of Long Term monetary items or on reporting of Long Term Monetary items at each Balance sheet date, at the closing rate are charged to Statement of Profit and loss.

### 2.20 Cash Flow Statement

The Cash flow statement is prepared in accordance with Ind AS 7 by using indirect method by segregating as cash flows from operating, investing and financing activities. Under the Cash flow from operating activities, the net profit is adjusted for the effects of Non-cash items, Changes in working capital and

other items for which the cash effects are investing or financing cash flows.

Cash and cash equivalents (including bank balances) are reflected as such in the Cash Flow Statement. Those amounts which are not consider in cash and cash equivalents as on date Balance Sheet are included in investing activities.

Cash comprises cash on hand and demand deposits with banks. Cash equivalents are short-term balances (with an original maturity of three months or less from the date of acquisition).

### 2.21 Dividend to equity shareholders

Dividend to equity shareholders is recognised as a liability and deducted from shareholders equity, in period in which the dividends are approved by the equity shareholders in general meeting.

### 2.22 Earnings per share

### a) Basic Earnings per share

Basic earnings per share is calculated by dividing:

- the profit attributable to owners of the company
- bv the number of weighted average equity shares outstanding during the financial year, for adjusted bonus in equity elements shares issued during the excluding year and treasury share.

### b) Diluted earnings per share

Diluted earnings per share adjusts the figures used in the determination of basic earnings per share to take into account:

- the after income tax effect of interest and other financing costs associated with dilutive potential equity shares, and
- The weighted average number of additional equity shares that would have been outstanding

assuming the conversion of all dilutive potential equity shares.

### 2.23 Borrowing Costs

Borrowing costs include interest expense calculated using the effective interest method. Borrowing costs that are attributable to the acquisition. construction or production of a qualifying asset are capitalized as part of cost of such asset till such time the asset is ready for its intended use or sale. A qualifying asset is an asset that necessarily requires a substantial period of time to get ready for its intended use or sale. All other borrowing costs are recognised in profit or loss in the period in which they are incurred.

### 2.24 Exceptional Items

Exceptional Items represents the nature of transactions which are not in recurring nature during the ordinary course of business but lead to increase / decrease in profit / loss for the year.

#### 2.25 Key accounting estimates and judgements

The preparation of these financial statements in conformity with Ind AS requires the management to make estimates and assumptions considered in the reported amounts of assets, liabilities (including contingent liabilities), income and expenses. The Management believes that the estimates used in preparation of the financial statements are prudent and reasonable. Actual results could differ due to these estimates and the differences between the actual results and the estimates are recognized in the periods in which the results are known / materialize. Estimates include the property plant and equipment, inventory, future obligations in respect of retirement benefit plans, provisions, fair value measurement and taxes etc.

### a) Revenue Recognition

The Company follows the percentage completion method, based on the proportion that contract cost incurred as on reporting date to the total estimated contract cost

including escalations/variations. this method is followed when reasonably dependable estimates of costs applicable to various elements of the contract can be made. Key factors that are reviewed in estimating the future costs to complete include estimates of future labor costs and productivity efficiencies. Because the financial reporting of these contracts depends on estimates that are assessed continually during the term of these contracts, recognized revenue and profit are subject to revisions as the contract progresses to completion. When estimates indicate that a loss will be incurred, the loss is provided for in the period in which the loss becomes probable.

#### b) Property, plant and equipment

The company reviews the estimated useful lives of property plant and equipment at the end of each reporting period. During the current year, there has been no change in life considered for the assets.

# c) Fair value measurement of financial instruments

When the fair values of financials assets and financial liabilities recorded in the Balance Sheet cannot be measured based on quoted prices in active markets, their fair value is measured using valuation techniques, including the discounted cash flow model, which involve various judgements and assumptions.

### d) Provision for employee benefits

The Company uses actuarial assumptions to determine the obligations for employee benefits at each reporting period. These assumptions include the discount rate, expected long-term rate of return on plan assets, rate of increase in compensation levels and mortality rates.

#### e) Income Taxes

Significant judgments are required in determining the provision for income taxes, including the amount expected to be paid/ recovered for uncertain tax positions.

# f) Estimation of net realisable value of inventories

In estimating the net realisable value of Inventories the Company makes an estimate of future selling prices and costs necessary to make the sale

# 2.26 New standards and interpretations not yet adopted

In March 2017, the Ministry of Corporate Affairs issued the Companies (Indian Accounting Standards) (Amendments) Rules, 2017, notifying amendments to Ind AS 7, 'Statement of cash flows', The amendments are applicable to the Company from April 1, 2017.

### Amendment to Ind AS 7:

The amendment to Ind AS 7 requires the entities to provide disclosures that enable users of financial statements to evaluate changes in liabilities arising from financing activities, including both changes arising from cash flows and noncash changes, suggesting inclusion of a reconciliation between the opening and closing balances in the balance sheet for liabilities arising from financing activities, to meet the disclosure requirement. The effect on the financial statements is being evaluated by the Company.

### 3 **Property, Plant and Equipment**

	As at March 31, 2017	As at March 31, 2016	As at April 01, 2015
Land - Free Hold *	774.93	477.81	153.93
Buildings	1,388.19	1,385.28	1,380.13
Plant and Equipment	23,066.33	15,091.75	13,937.36
Furniture and Fixtures	74.77	7914	92.19
Vehicles	703.51	532.43	472.74
Office equipment	42.30	33.99	39.33
Computers & Accessories	18.86	20.26	18.89
	26,068.89	17,620.66	16,094.57

(₹ In Lakhs)

	Land - Free Hold *	Buildings	Plant and Equipment	Furniture and Fixtures	Vehicles	Office equipment	Computers & Accessories	Total		
Cost or Deemed O	Cost :									
As at April 1, 2015	153.93	1,890.69	44,771.53	257.78	1,144.41	141.78	117.00	48,477.12		
Additions	323.88	121.20	5,172.90	16.81	274.57	21.93	17.59	5,948.88		
Disposals/ Adjustments	-	-	(2,882.62)	(26.79)	(80.92)	(42.92)	(2918)	(3,062.43)		
As at March 31, 2016	477.81	2,011.89	47,061.81	247.80	1,338.06	120.79	105.41	51,363.57		
Accumulated Dep	reciatio	ı	·	·		·	·			
As at April 1, 2015	-	510.56	30,834.17	165.59	671.67	102.45	98.11	32,382.55		
Charge for the period	-	116.05	3,845.52	28.07	194.53	24.10	15.59	4,223.86		
Disposals/ Adjustments	-	-	(2,709.63)	(25.00)	(60.57)	(39.75)	(28.55)	(2,863.50)		
As at March 31, 2016	-	626.61	31,970.06	168.66	805.63	86.80	85.15	33,742.91		
Net block	Net block									
As at March 31, 2016	477.81	1,385.28	15,091.75	7914	532.43	33.99	20.26	17,620.66		
As at April 01, 2015	153.93	1,380.13	13,937.36	92.19	472.74	39.33	18.89	16,094.57		

(₹ In Lakhs)

		Tangible Assets									
	Land - Free Hold *	Buildings	Plant and Equipment	Furniture and Fixtures	Vehicles	Office equipment	Computers & Accessories	Total			
Cost or Deemed O	Cost :										
As at April 1, 2016	477.81	2,011.89	47,061.81	247.80	1,338.06	120.79	105.41	51,363.57			
Additions	297.12	195.15	14,041.31	20.47	43219	28.90	14.17	15,029.31			
Disposals/ Adjustments	-	-	(2,166.32)	-	(196.66)	(2.13)	(10.21)	(2,375.32)			
As at March 31, 2017	774.93	2,207.04	58,936.80	268.27	1,573.59	147.56	109.37	64,017.56			
Accumulated Dep	reciatio	ı						^ 			
As at April 1, 2016	-	626.61	31,970.06	168.66	805.63	86.80	85.15	33,742.91			
Charge for the period **	-	192.24	5,921.55	24.84	217.43	20.48	15.50	6,392.04			
Disposals/ Adjustments	-	-	(2,021.14)	-	(152.98)	(2.02)	(10.14)	(2,186.28)			
As at March 31, 2017	-	818.85	35,870.47	193.50	870.08	105.26	90.51	37,948.67			
Net block			· · · · · ·								
As at March 31, 2017	774.93	1,388.19	23,066.33	74.77	703.51	42.30	18.86	26,068.89			
As at March 31, 2016	477.81	1,385.28	15,091.75	7914	532.43	33.99	20.26	17,620.66			

\*\* Includes depreciation of ₹ 7.06 Lakhs (PY ₹ Nil) related to machineries used for CSR activities, hence transferred to CSR expenses.

Note: Refer note 17 for details of assets pledged.

### 31 Investment Property

(₹ In Lakhs)

	As at March 31, 2017	As at March 31, 2016	As at April 01, 2015
Investment Property *	6,147.75	6,461.73	6,332.23
	6,147.75	6,461.73	6,332.23

\* Land and investment property includes ₹ 660.64 lakhs (P.Y ₹841.90 lakhs) held in the name of Directors, relatives of Directors for and on behalf of the Company.

Note: Refer note 17 for details of assets pledged.

(₹ In Lakh	
	Amount
Cost or Deemed Cost	
As at April 1, 2015	6,332.23
Additions	129.50
Disposals or Adjustments	-
As at March 31, 2016	6,461.73
Accumulated Depreciation	
As at April 1, 2015	-
Charge for the period	-
Disposals or Adjustments	-
As at March 31, 2016	-
Net block	
As at March 31, 2016	6,461.73
As at April 01, 2015	6,332.23
Cost / Deemed Cost	
As at April 1, 2016	6,461.73
Additions	70.79
Disposals / Adjustments	(384.77)
As at March 31, 2017	6,147.75
Accumulated Depreciation	
As at April 1, 2016	
Charge for the period	-
Disposals or Adjustments	-
As at March 31, 2017	-
Net block	
As At March 31, 2017	6,147.75
As At March 31, 2016	6,461.73

### Fair Value of Investment Property

Details and fair value of the investment property as on March 31, 2017 and March 31, 2016 and April 01, 2015 is given below

(₹ In Lakhs)

	Fair value Hierarchy	As at March 31, 2017	As at March 31, 2016	As at April 01, 2015
Investment Property	Level 3	10,990.66	10,977.03	10,275.55
		10,990.66	10,977.03	10,275.55

The Company has no restrictions on the realisability of its investment properties and no contractual obligations to purchase, construct or develop investment properties or for repairs, maintenance and enhancements.

### 3.2 Other Intangible assets

			(₹ In Lakhs)
	As at March 31, 2017	As at March 31, 2016	As at April 01, 2015
Computer Software	1.67	3.30	0.70
Total	1.67	3.30	0.70

	Computer software	Total
Cost / Deemed Cost		
As at April 01, 2015	12.70	12.70
Additions	4.08	4.08
Disposals / Adjustments	(6.85)	(6.85)
As at March 31, 2016	9.93	9.93
Accumulated Depreciation		
As at April 01, 2015	12.00	12.00
Charge for the period	1.48	1.48
Disposals / Adjustments	(6.85)	(6.85)
As at March 31, 2016	6.63	6.63
Net block		
As at March 31, 2016	3.30	3.30
As at April 01, 2015	0.70	0.70

	Computer software	Total
Cost / Deemed Cost		
As at April 01, 2016	9.93	9.93
Additions	0.71	0.71
Disposals / Adjustments	-	-
As at March 31, 2017	10.64	10.64
Accumulated Depreciation		
As at April 01, 2016	6.63	6.63
Charge for the period	2.34	2.34
Disposals / Adjustments	-	-
As at March 31, 2017	8.97	8.97
Net block		
As at March 31, 2017	1.67	1.67
As at March 31, 2016	3.30	3.30

### 4 Investments

		As at	As at	As at
Ne	- Command	March 31, 2017	March 31, 2016	April 01, 2015
	n-Current			
	de - Unquoted			
a)	Equity instruments of subsidiaries (At cost):			
	KNR Agrotech & Beverages Pvt Ltd.	1.00	1.00	1.00
	10,000 (10,000) equity shares of Rs. 10/- each, fully paid			
	KNR Infrastructure Projects Pvt Ltd	1.00	1.00	1.00
	10,000 (10,000) equity shares of Rs. 10/- each, fully paid			
	KNR Energy Ltd	5.00	5.00	5.00
	50,000 (50,000) equity shares of Rs. 10/- each, fully paid			
	KNRC Holdings & Investments Private Ltd	1.00	1.00	1.00
	10,000 (10,000) equity shares of Rs. 10/- each, fully paid			
	KNR Muzaffarpur Barauni Tollway Pvt Ltd (Refer note 41)	45.90	45.90	45.90
	4,59,000 (4,59,000) equity shares of Rs. 10/- each, fully paid			
	KNR Walayar Tollways Pvt Ltd (Refer note 4.2)	90.00	90.00	90.00
	9,00,000 (9,00,000) equity shares of Rs. 10/- each, fully paid			
	KNR Constructions - LLC, at Oman	206.07	206.07	206.07
	1,62,500 (1,62,500) equity shares of 1 Omani Rial each, fully paid			
	KNRCL - FZE, at UAE	48.88	48.88	48.88
	05 (05) equity shares of 10,000 AED each, fully paid			
	Total	398.85	398.85	398.85
b)	Investment In Subsidiaries & Associates (FV of Inter corporate Loans)			
	Subsidiaries			
	KNR Walayar Tollways Pvt Ltd	39,651.00	26,651.00	13,501.00
	KNR Muzaffarpur Barauni Tollway Pvt Ltd.,	5,276.50	5,276.50	-
	KNR Agrotech & Beverages Pvt Ltd.,	83.94	83.94	83.94
	KNR Energy Limited	91.11	91.11	91.11
	KNRC Holdings and Investments Pvt Ltd	93.37	93.37	93.37

			As at March 31, 2017	As at March 31, 2016	As at April 01, 2015
Associates				March 31, 2010	April 01, 2013
Patel-KNR Heavy In	frastructures l	.td.,	1,033.69	1,033.69	1,033.69
Total other Investm			46,229.61	33,229.61	14,803.11
Total non-current ir	vestments (a	+b)	46,628.46	33,628.46	15,201.96
Current					
Trade - Unquoted					
c) Equity instruments	of associates	(Held for sale):			
Patel KNR Infrastrue	ctures Ltd.		1,480.00	-	-
1,48,00,000(1,48,00 each, fully paid	),000) equity	shares of ₹ 10/-			
Patel KNR Heavy Inf	frastructures L	td	952.95	-	-
95,29,500 (95,29,500 fully paid	) equity share	es of₹10/- each,			
			2,432.95	-	-
Less : Impairment n	nade		(1,086.64)	-	-
			1,346.31	-	-
Trade - Unquoted					
d) Equity instruments	of associates	•			
Patel-KNR Infrastru	ctures Ltd.		-	1,480.00	1,480.00
1,48,00,000(1,48,00 each, fully paid	),000) equity	shares of ₹ 10/-			
Patel-KNR Heavy In	frastructures l	.td	-	952.95	952.95
95,29,500 (95,29,500 fully paid	)) equity share	es of ₹ 10/- each,			
			-	2,432.95	2,432.95
Trade - Quoted - at fair	value				
e) Investments in Mut	ual Funds	No.of Units			
SBI Infrastructure F	und	50,000 (PY 50,000)	6.82	5.40	5.96
SBI Magnum Comm	a Fund	Nil (PY 30,998)	_	11.73	12.29
SBI PSU Fund		50,000 (PY 50,000)	5.82	4.22	4.74
SBI Equity Opportu Series I	nities Fund -	50,000 (PY 50,000)	5.68	4.49	4.81
ICICI Prudential Lio Plan - Growth	quid - Direct	16,64,646 (PY Nil)	4,007.09	-	-
			4,025.41	25.84	27.80

(₹ in Lakhs)

		As at March 31, 2017	As at March 31, 2016	As at April 01, 2015
Tra	de - Unquoted			
f)	Current Accounts in Firms/AOP			
	KNR - BPL - JV	1.93	1.93	1.93
	NCC-KNR-JV	0.66	0.61	-
	KNR - GVR - JV	34.44	5.41	-
	KNR - JKM - KAMALA - JV	125.03	125.03	125.03
	KNR - SLMI - JV	15.52	-	24.41
	KNR-JKM-JV	147.58	1,212.97	51.34
	KNR-PBEPL-JV	143.67	299.31	-
	PATEL - KNR - JV	1,038.44	790.63	874.06
	KNR TBCPL JV	1.04	-	-
		1,508.31	2,435.89	1,076.77
	Total other investments (d+e+f)	5,533.72	4,894.68	3,537.52
	Total current investments (c+d+e+f )	6,880.03	4,894.68	3,537.52
Tot	al Investments			
i)	Aggregate amount of Unquoted investments - Non Current (a)	398.85	398.85	398.85
ii)	Aggregate amount of amortised cost of unquoted investments - Non Current (b)	46,229.61	33,229.61	14,803.11
iii)	Aggregate amount of unquoted investments - Current (d+f)	1,508.31	4,868.84	3,509.72
iv)	Aggregate book value of quoted investments - Current (e)	4,025.41	25.84	27.80
v)	Aggregate amount of unquoted investments held for sale - Current (c)	2,432.95	-	-
vi)	Aggregate amount of impairment in value of investments (c)	(1,086.64)	-	-
		53,508.49	38,523.14	18,739.48

Note : Aggregate market value of quoted investments is ₹4,025.41 Lakhs (March 31, 2016 ₹25.84 lakhs and April 01, 2015 ₹ 27.80 lakhs)

- 4.1 1,44,000 Shares (P.Y. 1,44,000) equity share have been pledged with Punjab National Bank for the term loan availed by KNR Muzaffarpur Barauni Tollway Pvt Ltd.,
- 4.2 4,59,000 Shares (P.Y. 4,59,000) equity share have been pledged with Central Bank of India for the term loan availed by KNR Walayar Tollways Pvt Ltd.,

5 Loans			(₹ in Lakhs)
	As at		
	March 31, 2017	March 31, 2016	April 01, 2015
Non-current			
Unsecured, considered good:			
Loans to related parties (Refer note : 5.1 and 44)			
- Subsidiaries	313.15	760.93	699.38
Total Non-Current Loans	313.15	760.93	699.38
Current			
Unsecured, considered good:			
Loans to related parties (Refer note : 5.1 and 44)			
- Joint Venture Partners	3,177.35	877.35	1,051.26
Total Current Loans	3,177.35	877.35	1,051.26
Total	3,490.50	1,638.28	1,750.64

5.1 -Loans due by subsidiaries have common directors.

Intercorporate loans to related parties carried at fair value(Amortized cost) as per Ind AS -

All the above loans are interest bearing -

#### **Other Financial Assets** 6

		As at		
	March 31, 2017	March 31, 2016	April 01, 2015	
Non-current				
Unsecured, considered good:				
Mobilization Advance paid to Sub Contractors	258.06	385.52	385.52	
Retention deposits & With Held	59.50	59.50	59.50	
Advances to Sub-contractors	1,027.13	1,745.31	1,727.59	
Security Deposits	4.86	26.70	25.59	
Others	39.46	39.46	28.15	
Total Non-Current Other Financial Assets	1,389.01	2,256.49	2,226.35	
Current				
Unsecured, considered good:				
Advances to related parties (Refer note : 44)	345.35	513.20	368.47	
Retention Deposits & Withheld	10,523.19	6,751.33	7,097.91	
Advances to sub-contractors	-	-	107.40	
Interest receivable	133.18	41.96	10.25	
Security Deposits	589.40	476.79	300.68	
TDS Refund Receivable from Joint Venture's	491.59	365.37	382.04	
Others	1,072.42	314.49	-	
Total Current Other Financial Assets	13,155.13	8,46314	8,266.75	
Total	14,544.14	10,719.63	10,49310	

7 Deferred Tax Assets, Net (₹ in Lakhs)				
		As at		
	March 31, 2017 March 31, 2016 April 01,			
Deferred tax assets				
Disallowances under the Income Tax Act, 1961	2,810.66	810.70	562.14	
	2,810.66	810.70	562.14	
Deferred tax liability				
Fixed assets & Ind AS Adjustments	(1,510.38)	(2,927.00)	(2,699.56)	
	(1,510.38)	(2,927.00)	(2,699.56)	
Total	4,321.04	3,737.70	3,261.70	

### 8 Tax Assets (Net)

(₹ in Lakhs)

	As at			
	March 31, 2017	March 31, 2016	April 01, 2015	
Non-current				
Advance Tax	4,059.07	3,202.40	3,240.52	
MAT Credit	3,833.65	1,460.46	673.50	
Total Non-Current Tax Asset	7,892.72	4,662.86	3,914.02	
Current				
Advance Tax	6,511.35	6,078.04	3,034.37	
Less: Provision for Income Tax	(6,036.82)	(3,974.61)	(1,517.00)	
Income Tax Refund Receivable		2,037.31	-	
Total Current Tax Asset	474.53	4,140.74	1,517.37	
Total	8,367.25	8,803.60	5,431.39	

### 9 Other Non-current Assets

	As at			
	March 31, 2017	March 31, 2016	April 01, 2015	
Un-secured Considered good				
Capital advances	239.92	77.12	77.19	
Security Deposits	152.90	871.36	796.03	
WCT Receivable	2,358.53	1,523.87	1,412.34	
Other Receivables	2.31	19.98	19.98	
Total	2,753.66	2,492.33	2,305.54	

### 10 Inventories

(₹ in Lakhs)

(₹ in Lakhs)

	As at			
	March 31, 2017	March 31, 2016	April 01, 2015	
Raw materials	3,587.72	1,833.22	2,763.08	
Goods-in transit	188.85	187.21	69.86	
	3,776.57	2,020.43	2,832.94	
Stores and spares	1,940.59	1,485.36	630.59	
Goods-in transit	18.35	2919	127.06	
	1,958.94	1,514.55	757.65	
Total	5,735.51	3,534.98	3,590.59	

### 10.1 The above inventories are valued at weighted average cost or net realisable value whichever is less.

### **11** Trade Receivables

	As at		
	March 31, 2017	March 31, 2016	April 01, 2015
Current			
Unsecured, considered good			
Trade Receivables (Refer note : 11.1)	16,395.99	12,936.34	17,650.15
Total Current Trade Receivables	16,395.99	12,936.34	17,650.15
Total	16,395.99	12,936.34	17,65015

### 11.1 Includes ₹ 4,892.74 lakhs (P.Y ₹ 8,688.17 lakhs) due from company/Joint Ventures in which Company/ Directors are interested.

#### 12 Cash and Cash Equivalents

As at March 31, 2017 March 31, 2016 April 01, 2015 **Balances with banks:** In current accounts 1,037.65 352.70 299.65 In deposit accounts with original maturity of less 177.00 -than three months Cheques on hand 569.40 --Cash on hand (Refer note 12.1) 37.07 57.70 55.66 **Earmarked balances with Banks** Margin Money deposits (Refer note 12.2) 162.36 379.79 704.89 Un-claimed Dividend 2.68 4.89 3.61 Long Term Deposits 654.89 331.79 713.47 Total 2,464.05 1,508.55 1,572.60

12.1 Cash on hand includes ₹ 2.12 lakhs (P.Y ₹ 2.61 lakhs) held in Foreign Currencies

12.2 Margin Money Deposits have been lodged with Banks against Guarantees / Letters of credit issued by them.

### 12.3 Disclosure on Specified Bank notes (SBN)

During the year, the company had specified bank notes or other denomination notes as defined in the MCA notification GSR 308 (E) dated March 31, 2017 on the details of the Specified Bank Notes (SBN) held and transacted during the period from November 8, 2016 to December 30, 2016 the denomination wise SBNs and other notes as per the notification is given below:

			(Chi Eakis)
Particulars	Specified Bank Notes	Other Denomination Notes	Total
Closing Cash in hand as on November 8, 2016	71.57	39.71	111.28
(+) Permitted receipts	-	56.31	56.31
(+) Non-permitted receipts	12.08	-	12.08
(-) Permitted payments	-	55.32	55.32
(-)Non-permitted payments	77.63	-	77.63
(-) Amount deposited in Banks	6.02	-	6.02
Closing cash in hand as on December 30, 2016	-	40.70	40.70

For the purpose of this clause , the term 'Specified bank Notes' shall have the same meaning provided in the notification of the Government of India, in the Ministry of Finance, Department of Economic Affairs number S.O. 3407 (E), dated the 8th November, 2016.

#### 13 Other Bank Balances

	As at		
	March 31, 2017	March 31, 2016	April 01, 2015
Deposits with maturity more than 3 months but less than 12 months	-	105.25	-
Total	-	105.25	-

#### **14 Other Current Assets**

		As at	
	March 31, 2017	March 31, 2016	April 01, 2015
Un-secured Considered good			
Mobilization Advance paid to Sub Contractors	22.10	2,732.59	192.81
Advances to Sub-contractors	7,383.88	3,489.60	2,681.51
Advances to Suppliers (Other than capital advances)	1,599.11	1,423.94	79917
Staff Imprest & Salary Advances	130.85	145.85	85.07
Prepaid expenses	327.17	538.02	180.24
Due from Customers / Unbilled Revenue	8,366.20	8,560.40	8,626.55
Receivables from Others	9.00	285.66	373.77
Security Deposits	2.85	-	-
Considered doubtful			
Advances to Sub-contractors	200.00	-	-
Other Receivables	757.80	757.80	76911
Less: Provision for doubtful trade receivables	(957.80)	(757.80)	(76911)
Total	17,841.16	17,176.06	12,93912

(₹ in Lakhs)

(₹ in Lakhs)

### **15 Equity Share Capital**

	As at March	As at March 31, 2017		As at March 31, 2016		As at April 01, 2015		
	No.of Shares	Amount	No.of Shares	Amount	No.of Shares	Amount		
Equity Shares of ₹2/- each (P.Y ₹ 10/- each)	175,000,000*	3,500.00	35,000,000	3,500.00	35,000,000	3,500.00		
Issued, subscribed & fully paid up share capital								
Equity Shares of₹2/- each (P.Y ₹10/- each)	140,617,300*	2,812.35	28,123,460	2,812.35	28,123,460	2,812.35		
Total		2,812.35		2,812.35		2,812.35		

# 15.1 Reconciliation of the number of shares outstanding at the beginning and at the end of the year is set out below (₹ in Lakhs)

	As at March 31, 2017		As at March 31, 2016		As at April 1, 2015	
	No. of Shares (FV of₹2*)	Amount	No. of Shares (FV of ₹10)	Amount	No. of Shares (FV of ₹ 10)	Amount
Number of Equity Shares at the beginning	140,617,300	2,812.35	28,123,460	2,812.35	28,123,460	2,812.35
Add:- Number of Shares Issued	-	-	-	-	_	-
Less: Number of Shares Bought Back	-	-	-	-	-	-
Number of Equity Shares at the end of the year	140,617,300	2,812.35	28,123,460	2,812.35	28,123,460	2,812.35

\* The company's Equity shares has been split on December 14, 2016 (Record date) from face value of ₹10/- to ₹2/- each.

### Terms/ Rights attached to equity shares

The Company has only one class of shares referred to as equity shares having a par value of ₹2/-. Each holder of equity shares is entitled to one vote per share.

The Company declares and pays dividends in Indian rupees. The dividend proposed by the Board of Directors is subject to the approval of the shareholders in the ensuing Annual General Meeting.

The Board of Directors has proposed in their meeting held on May 30, 2017 dividend of ₹0.50/- per fully paid equity share.

The company's Equity shares has been split on December 14, 2016 (Record date) from face value of ₹10/- to ₹2/- each.

In the event of liquidation of the Company, the holders of equity shares will be entitled to receive remaining assets of the Company, after distribution of all preferential amounts. The distribution will be in proportion to the number of equity shares held by the shareholders.

# 15.2 The details of shareholder holding more than 5% shares as at March 31, 2017, March 31, 2016 and April 01, 2015 is set out below:

	As at March 31, 2017		As at March 31, 2016		As at April 1, 2015	
Name of the shareholder	No. of Shares (₹ 2/- each face value)	% holding	No. of Shares (₹ 10/- each face value)	% holding	No. of Shares (Rs. (₹ 10/- each face value)	% holding
Kamidi Narasimha Reddy	45,743,595	32.53	9,798,719	34.84	10,798,719	34.84
Kamidi Jalandhar Reddy	19,629,605	13.96	4,025,921	14.32	4,335,021	14.32
Kamidi Yashoda	8,807,505	6.26	1,761,501	6.26	1,761,501	6.26
Mereddy Rajesh Reddy	7,300,000	5.19	1,500,000	5.33	1,500,000	5.33
HDFC Trustee Company Ltd	10,473,985	7.45	2,347,797	8.35	2,347,797	8.35
ICICI Prudential Infrastructure Fund	8,041,032	5.72	-	-	_	-

### 16 Other Equity

			As at	
		March 31, 2017	March 31, 2016	April 01, 2015
a)	Securities premium reserve	12,599.31	12,599.31	12,599.31
b)	General reserve	2,849.00	2,849.00	2,849.00
c)	Foreign Currency Translation Reserve	-	-	(1.65)
d)	Surplus in the statement of profit and loss			
	Balance at the beginning of the period	55,524.67	40,094.29	33,000.91
	Add: Profit/(Loss) for the period	15,725.10	16,107.34	8,468.10
	Less: Depreciation on transition to SCH II of Companies act	-	-	(1,374.72)
	Proposed Dividend	-	(562.46)	-
	Dividend Tax	-	(114.50)	-
		71,249.77	55,524.67	40,094.29
e)	Other Comprehensive Income - Gratuity	37.01	(14.23)	11.91
	Total (a+b+c+d+e)	86,735.09	70,958.75	55,552.86

17	Borrowings	5

(₹ in Lakhs)

		As at		
	March 31, 2017	March 31, 2016	April 01, 2015	
Non-current				
Secured loans				
From banks				
- Equipment and vehicle loans (Refer note 17.1)	866.00	698.13	13.14	
	866.00	698.13	13.14	
Unsecured loans				
From related parties (Refer note 17.2)	12,161.50	7,850.00	2,800.00	
	12,161.50	7,850.00	2,800.00	
Total non-current borrowings	13,027.50	8,548.13	2,81314	
Current				
Secured loans				
From banks (Refer note 17.3 & 17.4)				
- Working capital demand loans	-	-	400.00	
- Cash credits	-	2,702.51	5,604.61	
Total current borrowings	-	2,702.51	6,004.61	
Total	13,027.50	11,250.64	8,817.75	

### 17.1 Details of Secured loans with rate of interest & Maturity Dates

	<b>Effective Interest</b>			As at	
	rate (p.a)	Maturity	March 31, 2017	March 31, 2016	April 01, 2015
Non-current Borrowings					
- From Banks					
- HDFC Bank Ltd	9.00% to 9.85%	15-Aug-18	418.47	213.85	13.14
- Axis Bank Ltd	9.01% to 10.01%	15-Feb-19	425.15	430.82	-
- ICICI Bank Ltd	9.50%	01-Nov-18	22.38	53.46	-
			866.00	698.13	13.14
Current maturities					
- From Banks					
- HDFC Bank Ltd	9.00% to 9.85%	15-Aug-18	725.89	158.45	114.13
- Axis Bank Ltd	9.01% to 10.01%	15-Feb-19	621.27	237.28	116.63
- ICICI Bank Ltd	9.50%	01-Nov-18	31.09	28.28	-
- From Others					
- L&T Finance Ltd	11.35%	10-Jun-15	-	-	581.36
			1,378.25	424.01	81212
Total Secured loans			2,244.25	1,122.14	825.26

### **Terms of Security**

### **From Banks**

- i) HDFC Bank Ltd.,
  - Secured by Hypothecation of specific assets purchased out of the loan, comprising Plant & Machinery
- ii) Axis Bank Ltd.,
  - Secured by Hypothecation of specific assets purchased out of the loan, comprising Plant & Machinery
- iii) ICICI Bank Ltd.,
  - Secured by Hypothecation of specific assets purchased out of the loan, comprising Plant & Machinery

# - S

#### L&T Finance Ltd.,

- Secured by Hypothecation of specific free hold Plant & Machinery

### 17.2 Un secured Loans

The company availed un-secured loan from directors, which are repayable on demand and carries interest at 8.50% p.a w.e.f Jan'2017 (10% p.a for the period Apr'2016 to Oct'2016 and 9.25% p.a for the period Nov'2016 to Dec'2016)

### 17.3 Working Capital Facilities: Cash Credit facilities from consortium of banks are secured by:

- a. Hypothecation of entire current assets on pari passu basis with other participating banks,
- b. First pari passu charge on equitable mortgage of land & buildings, valued at ₹ 99.83 Crores
- c. Hypothecation of certain equipment's of written down value as on March 31, 2017 is ₹ 45.03 Crores
- d. Personal guarantee of Director.
- **17.4** The interest rate for working capital demand loan and cash credit facilities varies from 8.60% to 11.90 % per annum

#### 18 Trade Payables

(₹ in Lakhs)

		As at		
	March 31, 2017	March 31, 2016	April 01, 2015	
Non-current				
Bills Payable (Sub-contractors/Labour/Service)	827.27	827.27	827.27	
Total non-current trade payables	827.27	827.27	827.27	
Current				
Sundry Creditors (Suppliers) (Refer Note 181)	5,916.48	4,072.02	3,066.42	
Bills Payable (Sub-contractors/Labour/Service)	7,522.35	6,308.96	3,156.82	
Total current trade payables	13,438.83	10,380.98	6,223.24	
Total	14,266.10	11,208.25	7,050.51	

18.1 There are no Micro, Small and Medium Enterprises as defined in the Micro, Small and Medium Enterprises Development Act, 2006 to whom the Company owes on account of principal amount together with interest and accordingly, no additional disclosures have been made. The above information regarding Micro, Small and Medium Enterprises has been determined to the extent such parties have been identified on the basis of information available with the Company. This has been relied upon by the auditors.

### **19 Other Financial Liabilities**

(₹ in Lakhs)

	As at		
	March 31, 2017	March 31, 2016	April 01, 2015
Non-current			
Retention Deposits and Withheld Amount	15.40	27.81	70.72
Advance Received From Related Parties (Refer note : 44)			
- Subsidiaries	256.91	256.91	242.06
Other Payables	48.88	48.89	48.89
Total non-current other financial liabilities	321.19	333.61	361.67
Current			
Current maturities of long-term debts:			
Equipment and vehicle loans - from banks (Refer note : 17.1)	1,378.25	424.01	230.76
Equipment and vehicle loans - from others (Refer note : 17.1)	-	-	581.36
Interest accrued but not due (Refer note 19.1)	38.50	51.93	9.79
Advance Received From Clients	8,030.70	10,555.68	-
Unclaimed dividend (Refer note 19.2)	2.76	4.97	3.68
Retention Deposits and With held	6,757.84	3,134.50	3,014.88
Security Deposits	278.69	277.75	-
Outstanding Expenses	813.76	808.66	665.88
Current account balances with JV's	544.93	949.59	777.89
Total current other financial liabilities	17,845.43	16,207.09	5,284.24
Total	18,166.62	16,540.70	5,645.91

19.1 Interest payable on Term Loans and on un-secured loans received from Directors ₹ 20.79 lakhs (March 31, 2016 ₹ 48.01 Lakhs and April 01, 2015 ₹ Nil)

19.2 During this period un-paid dividend amount transferred to IEPF A/c for an amount of ₹ 70,786/- for relating to F. Y 2008-09 dividend. The balance un-paid dividend is not due for payment to the Investor Education Protection Fund as at Balance Sheet date.

#### **Provisions** 20 As at March 31, 2017 March 31, 2016 April 01, 2015 **Non-current** Provision for employee benefits (Refer note : 39) - Gratuity 173.18 230.62 171.82 Total non -current provisions 173.18 230.62 171.82 Current Provision for Wealth Tax --4.13 Provision for Labour Cess 1,256.80 1,103.09 1,046.80 Provision for employee benefits (Refer note : 39) - Gratuity 24.39 15.80 12.70 **Total current provisions** 1,28119 1,118.89 1,063.63 Total 1,454.37 1,349.51 1,235.45

#### **Other Non-Current Liabilities** 21

As at March 31, 2017 March 31, 2016 April 01, 2015 Advance received from clients 1,557.06 1,557.06 1,557.06 Security Deposits 265.91 301.25 153.39 Total 1,822.97 1,858.31 1,710.45

#### 22 **Other Current Liabilities**

	As at		
	March 31, 2017	March 31, 2016	April 01, 2015
Advance received from clients	5,106.58	4,533.82	3,754.40
Due to Customers	15,874.01	3,639.82	12,235.30
Security deposits	969.99	642.17	728.45
Dues to statutory/government authorities	1,098.15	508.27	715.97
Others	459.30	552.75	165.45
Total	23,508.03	9,876.83	17,599.57

(₹ in Lakhs)

### (₹ in Lakhs)

23 Revenue From Operations		(₹ in Lakhs)
	Year Ended March 31, 2017	Year Ended March 31, 2016
Income from Contracts	153,254.15	88,510.69
Other Operating Income	851.11	1,744.05
Total	154,105.26	90,254.74

### 24 Other Income

(₹ in Lakhs)

	Year Ended March 31, 2017	Year Ended March 31, 2016
Interest Income	473.21	283.39
Interest on loans	44.71	61.54
Interest on Income tax refunds	-	1,172.40
Dividend Income	14.90	-
Other non-operating income		
Profit on Sale of Asset	296.33	323.04
Scrap Sales	0.23	150.74
Discount received from suppliers	155.68	64.56
Liabilities no longer required written back	349.66	500.86
Insurance claim received	128.67	90.49
Gain on Mutual Funds	6.68	-
Miscellaneous Income	1,557.50	525.16
Total	3,027.57	3,172.18

### 25 Cost of Materials Consumed

	Year Ended March 31, 2017	Year Ended March 31, 2016
Construction Materials, Stores & Spares		
Opening Stock	3,534.98	3,590.59
Add: Net Purchases	35,709.40	27,861.74
	39,244.38	31,452.33
Less: Closing Stock	5,735.51	3,534.98
Total Consumption	33,508.87	27,917.35

		Year Ended March 31, 2017	Year Ended March 31, 2016
Sub-contract expenses		54,054.18	16,836.98
Spreading & Assortment Exp.		23,887.54	15,874.93
Power and Fuel		335.18	183.17
Seigniorage charges / Royalty		1,217.03	597.44
Transport, Loading & Un loading charges		3,129.17	1,842.87
Recoveries by Clients		71.21	14.95
Value Added Tax		3,600.58	2,594.68
Repairs to Buildings & Others		94.06	56.44
Repairs to Machinery		175.76	183.34
Repairs to Vehicles		164.05	111.94
Miscellaneous expenses		2,575.97	1,837.44
Total		89,304.73	40,134.18

### 27 Employee Benefits Expense

26 Construction Expenses

	Year Ended March 31, 2017	Year Ended March 31, 2016
Salaries, Wages and Other Benefits	5,322.11	4,112.20
Contribution to Provident and Other Funds (Refere Note : 39)	10914	89.68
Staff welfare Expenses	92.47	109.95
Total	5,523.72	4,311.83

### 28 Finance Costs

	Year Ended March 31, 2017	Year Ended March 31, 2016
Interest Expense on		
Working Capital Demand Loans and Cash Credit	125.04	262.42
Term Loans	138.49	65.46
Suppliers Credit	2.84	7.02
Loan from Directors	1,026.08	458.30
Others	207.92	36.51
	1,500.37	829.71
Other Borrowing Costs		
Processing Charges	208.36	164.15
BG / LC Charges	439.54	276.27
Bank and Other Financial Charges	41.61	42.44
Net gain/loss on foreign currency transactions and translation	-	11.17
Total	2,189.88	1,323.74

### (₹ in Lakhs)

(₹ in Lakhs)

29 Depreciation and Amortization Expense		(₹ in Lakhs)
	Year Ended March 31, 2017	Year Ended March 31, 2016
Depreciation and Amortization	6,387.32	4,225.34
Total	6,387.32	4,225.34

### **30 Other Expenses**

	Year Ended March 31, 2017	Year Ended March 31, 2016
Travelling and Conveyance (includes Boarding & Lodging expenses)	220.52	216.09
Postage, Telegrams and Telephones	85.46	79.65
Business Promotion expenses	29.93	12.09
Advertisement and publicity	47.96	39.09
Legal & Professional charges	452.71	439.43
Insurance	292.34	283.71
Rates and taxes excluding taxes of Income	485.94	404.92
Auditor's Remuneration (Refer note : 37)	5.00	5.00
Printing & Stationery	78.64	75.38
Tender expenses	16.97	20.86
Office maintenance	55.44	59.76
Rent expenses	344.55	241.36
Electricity charges	126.11	184.45
Directors Sitting fees	25.75	20.50
Loss on sale of Assets	48.88	54.30
Bad Debts / Advances written off	54.64	262.77
Provision for Doubtful Advances, Receivables and Deposits	200.00	-
Donation	6.86	8.05
(Gain) / Loss on Fair value of Mutual Funds	-	1.95
CSR expenses (refer note : 30.1)	164.93	125.54
Forex loss	-	0.23
Miscellaneous expenses	67.35	66.00
Total	2,809.98	2,60113

### 30.1

As per Section 135 of Companies Act, 2013, a company, meeting the applicability threshold, needs to spend at least 2% of its average net profit for the immediately preceding three financial years on corporate social responsibility (CSR) activities.

A CSR committee has been formed by the company as per the act. The funds were primarily allocated to the corpus and utilized through out the year on these activities in schedule VII of the Companies Act, 2013.

- a) Gross amount required to be spent by the company during the year ₹ 175.12 Lakhs (P.Y ₹ 134.87 Lakhs)
- b) Amount spent during the year on :

(₹ in Lakhs)

	Year Ended	March 31, 2017	Year Ended March 31, 2016		
	In cash	Yet to be paid in cash	In cash	Yet to be paid in cash	
1. Construction/ acquisition of any assets	-	-	-	-	
2. On Purposes other than (1) above	164.93	147.98*	125.54	137.79*	
*Including cumulative un-spont amounts of	f provious voor	-			

\*Including cumulative un-spent amounts of previous years.

### 31 Exceptional Items

Year Ended<br/>March 31, 2017Year Ended<br/>March 31, 2016Provision for Impairment of Investments1,086.64-Total1,086.64-

### 32 Tax Expense

(₹ in Lakhs)

(₹ in Lakhs)

	Year Ended March 31, 2017	Year Ended March 31, 2016
A - Current Tax		
Current tax on profits for the year	3,580.69	2,456.66
MAT credit entitlement	(2,371.22)	(816.22)
Adjustments in respect of prior years (Refer note : 321)	(2.49)	(4,372.26)
Sub-Total	1,206.98	(2,731.82)
B - Deferred Tax		
Deferred Tax Liability / (Asset) due to timing difference	(610.39)	(462.17)
Sub-Total	(610.39)	(462.17)
Total	596.59	(3,193.99)

32.1 Adjustments in respect of prior years, includes share of Income Tax of JV ₹ 260.68 lakhs in the F.Y 15-16

32.2 Reconciliation of tax expenses to accounting profit		(₹ In Lakhs)
Accounting profit before tax	16,321.69	12,913.35
Tax @ 34.608%	5,648.61	4,469.05
Adjustments		
Effect of income exempt from taxation	(5,355.69)	(3,192.09)
Effect of expenses that are not deductible in determining taxable profit	912.65	363.48
Effect of capital gains	3.90	-
Earlier year taxes	(2.49)	(4,372.26)
Deferred tax	(610.39)	(462.17)
Tax Expenses recognised in the statement of profit and loss	596.59	(3,193.99)
Income tax credit/(expense) recognised in Other Comprehensive Income :		
Tax effect on actuarial gains/losses on defined benefit obligations	27.12	(13.83)

### 33 Other Comprehensive Income

(₹ in Lakhs)

		Year Ended March 31, 2017	Year Ended March 31, 2016
i)	Items that will not be reclassified to profit or loss		
	Actuarial Gains & Losses on plan benefits	78.36	(39.97)
ii)	Deferred Tax on above	(27,12)	13.83
	Total	51.24	(26.14)

### 34. Capital management

For the purpose of the Company's capital management, capital includes issued capital and all other equity reserves attributable to the equity shareholders of the Company, the company's policy is to maintain a strong capital base so as to safeguard its ability to continue as a going concern, so that it can continue to provide returns for shareholders and benefits for other stakeholders and for the future development of the Company. In order to maintain or achieve an optimal capital structure, the Company may adjust the amount of dividend payment, return on capital to shareholders or issue of new shares.

The Company's adjusted net debt to equity ratio at March 31, 2017, March 31, 2016 and April 01, 2015 was as follows

(₹		

	March 31, 2017	March 31, 2016	April 01, 2015
Total debt	14,405.75	11,674.65	9,629.87
Less: cash and cash equivalents	2,464.05	1,508.55	1,572.60
Adjusted net debt	11,941.70	10,16610	8,057.27
Total equity	89,547.44	73,771.10	58,365.21
Adjusted equity	89,547.44	73,771.10	58,365.21
Adjusted net debt to adjusted equity ratio	0.13	0.14	0.14

### 35 Financial instruments - Fair values and risk management

### A. Accounting fair values classifications and measurement

The following table shows the carrying amounts and fair values of financial assets and financial liabilities, including their levels in the fair value hierarchy.

### As at March 31, 2017

(₹ in Lakhs)

	C	arrying amou	nt	Fair Value						
Particulars	FVTPL	Amortised Cost	Total carrying amount		Level 1 (Quoted prices in active markets)	Level 2 (Significant observable inputs)	Level 3 (Significant un observable inputs)	Total		
Financial assets										
Investments in Associates	-	1,74516	1,745.16		-	-	-	-		
Other Investments	4,025.41	47,737.92	51,763.33		4,025.41	-	-	4,025.41		
Trade receivables	-	16,395.99	16,395.99		-	-	_	-		
Cash and cash equivalents	-	2,464.05	2,464.05		-	-	-	-		
Loans	-	3,490.50	3,490.50		-	-	_	-		
Other financials assets	-	14,544.14	14,544.14		-	-	-	-		
	4,025.41	86,377.76	90,403.17		4,025.41	-	-	4,025.41		
<b>Financial liabilities</b>										
Secured Bank loans	-	2,244.25	2,244.25		-	-	_	-		
Un Secured loans	-	12,161.50	12,161.50		-	-	-	-		
Trade payables	-	14,266.10	14,266.10		-	-	-	-		
Other financial liabilities	-	16,788.37	16,788.37		-	-	-	-		
	-	45,460.22	45,460.22		-	-	=	-		

The management assessed the financial assets and liabilities measured at amortised cost are approximate to the fair values since the Company does not anticipate that the carrying amounts would be significantly different from the values that would eventually be received or settled.

### As at March 31, 2016

(₹ in Lakhs)

	C	arrying amount			Fair Value					
Particulars	FVTPL	Amortised Cost	Total carrying amount	(C I in	evel 1 Quoted prices active arkets)	Level 2 (Significant observable inputs)	Level 3 (Significant un observable inputs)	Total		
Financial assets										
Investments in Associates	-	398.85	398.85		-	-	-	-		
Other Investments	25.84	38,098.45	38,124.29		25.84	-	-	25.84		
Trade receivables	-	12,936.34	12,936.34		-	-	-	-		
Cash and cash equivalents	-	1,508.55	1,508.55		-	-	-	-		
Bank deposits with maturity more than 3 months	-	105.25	105.25		-	-	-	-		
Loans	-	1,638.28	1,638.28		-	-	-	-		
Other financials assets	-	10,719.63	10,719.63		-	-	-	-		
	25.84	65,405.35	65,43119		25.84	-	-	25.84		
<b>Financial liabilities</b>										
Secured Bank loans	-	3,824.65	3,824.65		-	-	-	-		
Un Secured loans		7,850.00	7,850.00		-	-	-	-		
Trade payables	-	11,208.25	11,208.25		-	-	-	-		
Other financial liabilities	-	16,116.69	16,116.69		-	-	-	-		
	=	38,999.59	38,999.59		-	-	-	-		

The management assessed the financial assets and liabilities measured at amortised cost are approximate to the fair values since the Company does not anticipate that the carrying amounts would be significantly different from the values that would eventually be received or settled.

#### As at April 01, 2015

(₹ in Lakhs)

	C	arrying amou	nt	Fair Value						
Particulars	FVTPL	Amortised Cost	Total carrying amount		Level 1 (Quoted prices in active markets)	Level 2 (Significant observable inputs)	Level 3 (Significant un observable inputs)	Total		
Financial assets										
Investments in Associates	-	398.85	398.85		-	-	-	-		
Other Investments	27.80	18,312.83	18,340.63		27.80	-	-	27.80		
Trade receivables	-	17,65015	17,650.15		-	-	-	-		
Cash and cash equivalents	-	1,572.60	1,572.60		-	-	-	-		
Loans	-	1,750.64	1,750.64		-	-	-	-		
Other financials assets	-	10,49310	10,49310		-	-	-	-		
	27.80	50,178.17	50,205.97		27.80	-	-	27.80		
<b>Financial liabilities</b>				[						
Secured Bank loans	-	6,829.87	6,829.87		-	-	_	-		
Un Secured loans	-	2,800.00	2,800.00		-	-	-	-		
Trade payables	-	7,050.51	7,050.51		_	-	_	-		
Other financial liabilities	-	4,833.79	4,833.79		-	-	-	-		
	-	21,51417	21,514.17		-	-	=	-		

The management assessed the financial assets and liabilities measured at amortised cost are approximate to the fair values since the Company does not anticipate that the carrying amounts would be significantly different from the values that would eventually be received or settled.

### B. Financial risk management

The Company has exposure to the following risks arising from financial instruments:

- a) credit risk
- b) liquidity risk
- c) market risk

The company's focus is to estimate a vulnerability of financial risk and to address the issue to minimize the potential adverse effects of its financial performance.

### a) Credit risk

Credit risk is the risk of financial loss to the Company if a customer or counterparty to a financial instrument fails to meet its contractual obligations, and arises principally from the Company's receivables from customers; loans and investments in debt securities.

The carrying amounts of financial assets represent the maximum credit risk exposure.

Credit risk on trade receivables, is limited as the customers of the company mainly consists of the Government promoted entities having a strong credit worthiness.

#### Liquidity risk **b**)

Liquidity risk is the risk that the Company will encounter difficulty in meeting the obligations associated with its financial liabilities that are settled by delivering cash or another financial asset. The Company's approach to managing liquidity is to ensure, as far as possible, that it will have sufficient liquidity to meet its liabilities when they are due, under both normal and stressed conditions, without incurring unacceptable losses or risking damage to the Company's reputation.

### **Exposure to liquidity risk**

The following are the remaining contractual maturities of financial liabilities at the reporting date. The amounts are gross and undiscounted, and include contractual interest payments and exclude the impact of netting agreements.

### As at March 31, 2017

As at March 31, 2017								
		Contractua	l Cashflows					
Particulars	Carrying Amount	Upto 1 year	1 to 3 Years	More than 3 years	Total			
Non-derivative financial liabilities								
Secured Bank loans	2,244.25	1,378.25	866.00	_	2,244.25			
Un Secured loans	12,161.50	-	3,648.45	8,513.05	12,161.50			
Trade payables	14,266.10	9,986.27	3,452.56	827.27	14,266.10			
Other financial liabilities	16,788.37	3,357.67	6,351.67	7,079.03	16,788.37			
	45,460.22	14,722.19	14,318.68	16,419.35	45,460.22			

### As at March 31, 2016

(₹ in Lakhs)

Particulars	Carrying Amount	Upto 1 year	1 to 3 Years	More than 3 years	Total
Non-derivative financial liabilities					
Secured Bank loans	3,824.65	424.01	2,244.25	1,156.39	3,824.65
Un Secured loans	7,850.00	-	-	7,850.00	7,850.00
Trade payables	11,208.25	7,845.78	2,535.20	827.27	11,208.25
Other financial liabilities	16,116.69	3,223.34	9,425.24	3,468.11	16,116.69
	38,999.59	11,493.13	14,204.69	13,301.77	38,999.59

### As at April 01. 2015

Particulars	Carrying Amount	Upto 1 year	1 to 3 Years	More than 3 years	Total
Non-derivative financial liabilities					
Secured Bank loans	6,829.87	812.12	1,802.26	4,215.49	6,829.87
Un Secured loans	2,800.00	-	-	2,800.00	2,800.00
Trade payables	7,050.51	4,935.36	1,287.88	827.27	7,050.51
Other financial liabilities	4,833.79	966.76	490.48	3,376.55	4,833.79
	21,51417	6,714.24	3,580.62	11,219.31	21,51417

### c) Market risk

Market risk is the risk that changes in market prices – such as foreign exchange rates, interest rates and equity prices – will affect the Company's income or the value of its holdings of financial instruments. The objective of market risk management is to manage and control market risk exposures within acceptable parameters, while optimising the return.

### i) Foreign currency risk

Foreign Currency risk is the risk that fair value or future cash flow of a financial instrument will fluctuate because of changes in foreign exchange rate.

The Company is not exposed to foreign currency risk as it has no borrowing or no material payables in foreign currency

### ii) Interest rate risk

Interest rate risk is the risk that the fair value or future cash flows of a financial instrument will fluctuate because of changes in market interest rates. Since the Company has insignificant variable interest bearing borrowings, the exposure to risk of changes in market interest rates are minimal.

### iii) Price risk

Price risk is the risk that the fair value or future cash flows of a financial instrument will fluctuate because of changes in market prices (other than those arising from interest rate risk or currency risk).

The company is exposed to price risk due to investments in mutual funds and classified as fair value through profit and loss.

The company measures risk through sensitivity analysis.

The company's risk management policy is to mitigate the risk by investments in diversified mutual funds.

The company's exposure to price risk due to investments in mutual fund is as follows: (₹ in la
--

Particulars	Note	March 31, 2017	March 31, 2016	April 01, 2015
Investments in Mutual Funds	4	4,025.41	25.84	27.80

#### **Sensitivity analysis**

Impact on profit / loss after taxPrice Rate Risk AnalysisYear Ended<br/>March 31, 2017Year Ended<br/>March 31, 2016Increase or decrease in NAV by 2%80.510.52Note : In case of Decrease in NAV, Profit will reduce and vice versa50.510.52

(₹ in lakhs)

### 36 Contingent Liability and Commitments

(₹ in lakhs)

			As at	
		March 31, 2017	March 31, 2016	April 01, 2015
i)	Contingent Liabilities			
a)	Claims against the company not acknowledged as debt			
	1. Disputed Income tax and Interest on TDS	4,207.18*	4126.02*	1,752.46
	2. Disputed Sales tax/ VAT/ Entry tax	354.59	607.33	1,549.33
	3. Disputed Service tax	30.00	-	22312
	4. Others (Civil cases)	25.69	50.76	173.73
b)	Guarantees			
	Corporate guarantees given to banks and financial institutions for financial assistance extended to Subsidiaries, Associates and Joint Ventures	_	_	5,000.00
c)	Other money for which the company is contingently liable			
	Joint and several liabilities in respect of joint venture projects and liquidated damages in respect of delays in completion of projects.	Amount not ascertainable	Amount not ascertainable	Amount no ascertainable
	Total	4,617.46	4,784.11	8,698.64

under Income Tax Act for the A.Y 2006-07 to 2012-13 against our appeals filed at ITAT for an amount of  $\gtrless$  4,111.56 lakhs. The department has filed appeals against ITAT orders at the High Court of Judicature at Hyderabad for the States of Telangana and Andhra Pradesh. The Company considers it appropriate not to create a liability for the above said amount on the basis of legal opinion and decided cases.

ii)	Commitments			
a)	Estimated amount of contracts remaining to be executed on capital account and not provided for	1,613.43	1,580.51	8,316.78
b)	Other commitments			
	Estimated amount of committed funding by way of equity/loans to subsidiary companies	3,500.00	_	3,600.00
	Future Export commitments on account of import of machinery and equipment at concessional rate of duty under EPCG scheme	_	_	1,651.59
	Total	5,113.43	1580.51	13568.37

37 Remuneration paid to the Statutory Auditors		(₹ in lakhs)			
	Year Ended March 31, 2017	Year Ended March 31, 2016			
Statutory Audit Fees	2.00	2.00			
Taxation	1.00	1.00			
Other services	2.00	2.00			

### 38 Disclosure pursuant to Ind AS 33 "Earnings Per Share (EPS)"

(₹ in lakhs)

50	Discosure pursuant to ind AS 35 Earnings i er Share (Er S)		
		Year Ended March 31, 2017	Year Ended March 31, 2016
i.	Profit (loss) attributable to equity shareholders(basic)	15725:10	16107.34
ii.	Weighted average number of equity shares (basic)	140617	140617
	Basic EPS	11.18	11.45
i.	Profit (loss) attributable to equity shareholders(diluted)	1572510	16107.34
ii.	Weighted average number of equity shares (diluted)	1406.17	140617
	Diluted EPS	11.18	11.45

### **39 Employee Benefits**

The disclosure is pursuant to the requirements of Ind AS - 19

### **Defined Benefit plans:**

The Company operates gratuity plan through Life Insurance Corporation of India (LIC) wherein every employee is entitled to the benefit equivalent to fifteen days salary last drawn for each completed year of service. The same is payable on termination of service or retirement whichever is earlier. The benefit vests after five years of continuous service. During the period, the company has made a contribution to the provident fund for ₹ 98.17 lakhs (PY 2015-16 is ₹81.40 lakhs).

### Changes in the Present Value of Obligation

March 31, 2017 March 31, 2016 Present value of obligations as at beginning of the year 261.77 202.31 Interest cost 20.94 16.18 **Current Service cost** 18.59 14.30 (6.19) Benefits paid (10.98)Actuarial (gain)/loss on obligations (78.36)39.96 Present value of obligations as at end of year 216.75 261.77

### Changes in Fair value of plan assets

March 31, 2017 March 31, 2016 Fair value of plan assets at beginning of the year 15.35 17.80 Expected return on plan assets 1.59 1.47 Contributions 7.49 7.06 Benefits paid (5.25)(10.98)Actuarial gain/(loss) on obligation \_ Fair value of plan assets at the end of year 1918 15.35

(₹ In Lakhs)

Assets recognized in the Balance Sheet		
	March 31, 2017	March 31, 2016
Liability at the end of the period / year	216.75	261.77
Fair value of plan assets at the end of the period /year	(1918)	(15.35)
Amount to be recognised in Balance Sheet	197.57	246.42

### **Expenses recognized in the Statement of Profit & Loss**

	March 31, 2017	March 31, 2016
Current service cost	18.59	14.30
Interest cost	20.94	1618
Expected return on plan assets	(1.59)	(1.47)
Net Actuarial (gain)/loss recognized in the year	(78.36)	39.96
Expenses recognized in statement of profit and loss	(40.42)	68.97

### Amount recognised in statement of other comprehensive income (OCI)

(₹ In Lakhs)

(₹ In Lakhs)

	March 31, 2017	March 31, 2016
Opening amount recognised in OCI	39.97	45.46
Remeasurement for the period - Obligation (gain)/loss	(78.36)	39.97
Remeasurement for the period - plan assets (gain)/loss	-	-
Total Remeasurement cost / (credit) for the period recognised in OCI	(78.36)	39.97
Closing amount recognised in OCI	(78.36)	39.97

### Assumptions

Discount Rate	8%	8%
Salary Escalation	15%	10%
Mortality rate	Indian assured lives mortality (2006-08) ultimate	Indian assured lives mortality (2006-08) ultimate
Average future working life time	23.36 years	25.60 years
Attrition rate	13%	7%
The estimates of future salary increases, considered in act	uarial valuation, take account of	inflation, seniority,

promotion and other relevant factors, such as supply and demand in the employment market.

### Quantities sensitivity analysis for significant assumptions is as below:

(₹ In Lakhs)

1% i	ncrease	March 31, 2017	March 31, 2016	
i.	Discount rate	198.86	231.27	
ii.	Salary escalation rate- over a long-term	222.68	273.95	
iii.	Attrition rate	198.86	231.27	
1% (	lecrease			
i.	Discount rate	237.40	298.47	
ii.	Salary escalation rate- over a long-term	210.23	247.72	
iii.	Attrition rate	237.40	298.47	

Sensitivity for significant actuarial assumptions is computed by varying one actuarial assumption used for the valuation of the defined benefit obligation, keeping all other actuarial assumptions constant.

# 40 Particulars of Loans and Advances in the nature of loans as required by regulation 34(3) and 53(f) of SEBI (listing obligations and disclosure requirements) regulations, 2015.

S.	Name of the Company	Balance as at		Maximur	n outstandiı the year	ng during	
No.		March 31, 2017	March 31, 2016	April 01, 2015	March 31, 2017	March 31, 2016	April 01, 2015
<b>A</b> .	Subsidiaries and Associates						
1	KNR Agrotech & Beverages Pvt Ltd.,	194.41	422.51	388.96	422.51	422.51	388.96
2	KNR Energy Ltd.,	191.08	324.16	301.74	326.28	324.16	301.74
3	KNRC Holdings and Investments Pvt Ltd.,	168.85	271.37	249.31	274.68	271.37	249.31
4	KNR Walayar Tollways Pvt Ltd -	24.00	198.48	53.46	483.71	874.77	338.57
5	Patel KNR Heavy Infrastructures Ltd.,	5.97	4.04	3.10	15.31	4.04	3.10
6	KNR Muzaffarpur Barauni Tollway Pvt. Ltd.,	20.03	-	2.57	479.34	40.94	2.57
7	KNRCL - FZE	43.25	43.25	59.51	43.25	59.51	59.51
8	KNR Infrastructure Projects Pvt. Ltd.,	9.08	8.87	8.48	9.08	8.87	8.48
9	KNR Muzaffarpur Holdings Pvt. Ltd.,	1.83	1.47	0.72	1.83	1.47	0.72
<b>B.</b>	Loans and Advances where there	is no repayr	nent schedu	le			
1	KNR Agrotech & Beverages Pvt Ltd.,	194.41	422.51	388.96	422.51	422.51	388.96
2	KNR Energy Ltd.,	191.08	324.16	301.74	326.28	324.16	301.74
3	KNRC Holdings and Investments Pvt Ltd.,	168.85	271.37	249.31	274.68	271.37	249.31
4	KNR Walayar Tollways Pvt Ltd.,	24.00	198.48	53.46	483.71	874.77	338.57
5	Patel KNR Heavy Infrastructures Ltd.,	5.97	4.04	3.10	15.31	4.04	3.10
6	KNR Muzaffarpur Barauni Tollway Pvt. Ltd.	20.03	-	2.57	479.34	40.94	2.57
7	KNRCL - FZE	43.25	43.25	59.51	43.25	59.51	59.51
8	KNR Infrastructure Projects Pvt. Ltd.,	9.08	8.87	8.48	9.08	8.87	8.48
9	KNR Muzaffarpur Holdings Pvt. Ltd.,	1.83	1.47	0.72	1.83	1.47	0.72

41	Disclosure pursuant to Ind AS 11 "Construction Contracts"		(₹ In Lakhs)
		March 31, 2017	March 31, 2016
a	Contract Revenue recognised as revenue during the year	1,48,977.09	82,120.26
b	Aggregate Contract costs incurred and recognised Profits, (less recognised losses) up to the reporting date for contracts in progress	4,59,69916	3,18,340.20
с	Amount of advances received for contracts in progress	14,444.34	14,930.78
d	Amount of retention money for contracts in progress	10,573.56	5,056.94
е	Gross Amount due from customers for contracts in progress	8,366.20	8,560.40
f	Gross Amount due to customers for contracts in progress	15,874.01	3,639.82

### 42 Value of imports calculated on CIF basis

AMarch 31, 2017March 31, 2016aMaterial PurchasesMarch 31, 2016bStores & SparesMarch 31, 2016cCapital goods282.92444.86

### 43 Expenditure/Remittance in Foreign Currency

(₹ In Lakhs)

(₹ In Lakhs)

		March 31, 2017	March 31, 2016
a	On account of Travel/Other expenses		
	(including boarding & lodging expenses)	15.67	512
b	On account of Advance/Loan	-	-
с	Income/Advances received	-	-

### 44 Disclosure of Related Parties / Related Party Transactions pursuant to Ind As 24: Related party Disclosure"

### A Names of related parties and nature of relationship

S.	Particulars	Country	Holding as at		
No.	Particulars	Country	March 31, 2017	March 31, 2016	April 01, 2015
I)	Subsidiaries				
1	KNR Agrotech & Beverages Pvt Ltd.,	India	100%	100%	100%
2	KNR Infrastructure Projects Pvt Ltd.,	India	100%	100%	100%
3	KNR Energy Ltd.,	India	100%	100%	100%
4	KNR Walayar Tollways Pvt. Ltd.,	India	100%	100%	100%
5	KNR – FZE	UAE	100%	100%	100%
6	KNR Constructions LLC	Oman	65%	65%	65%
7	KNRC Holdings and Investments Pvt. Ltd.,	India	100%	100%	100%

**KNR Constructions Limited** 

S.				Holding as at	
No.	Particulars	Country	March 31, 2017	March 31, 2016	April 01, 2015
II)	Step-down Subsidiaries				
8	Mesmeric Software Solutions Pvt. Ltd.,	India	100%	100%	100%
9	Nag Talent Ventures & Infotech Pvt. Ltd.,	India	100%	100%	100%
10	Roche Polymers and Additives Pvt. Ltd.,	India	100%	100%	100%
11	Gradient Estates Pvt. Ltd.,	India	100%	100%	100%
12	Gradient Realty Ventures Pvt. Ltd.,	India	100%	100%	100%
13	Asara Construction & Projects Pvt. Ltd.,	India	100%	100%	100%
14	KNR Muzaffarpur Holdings Pvt. Ltd.,	India	100%	100%	100%
15	KNR Muzaffarpur-Barauni Tollway Pvt. Ltd.,	India	51%	51%	51%
III)	Associates				
1	Patel KNR Infrastructures Ltd.,	India	40%	40%	40%
2	Patel KNR Heavy Infrastructures Ltd.	India	40%	40%	40%
IV)	Joint Operations				
1	KNR – Patel JV	India	51%	51%	51%
2	Patel – KNR JV	India	50%	50%	50%
3	NCC-KNR JV	India	Project specific	Project specific	Project specific
4	KNR – SLEC JV	India	60%	60%	60%
5	KNR-BPL JV	India	49%	49%	49%
6	KNR-GVR JV	India	51%	51%	51%
7	KNR-JKM-Kamala JV	India	50%	50%	50%
8	KNR-JKM JV	India	51%	51%	51%
9	KNR-SLMI JV	India	Project specific	Project specific	Project specific
10	KNR-TBCPL-JV	India	51%	51%	51%
11	KNR-PBEPL-JV	India	75%	75%	75%
12	KNR-SEW-GVR-JV	India	51%	51%	51%
13	PSK-KNR-GVR-JV	India	51%	51%	51%
14	BSCPL-KNR-JV	India	50%	50%	50%
<b>V)</b>	Joint Controlled Entities				
1	SEL-KNR-JV	Bangladesh	49%	49%	49%

VI)	Key Management Personnel (KMP)				
	Name of the person	Designation			
1	Sri. K. Narasimha Reddy	Managing Director			
2	Sri K. Jalandhar Reddy	Executive Director & CFO			
3	Smt. K. Yashoda	Non-Executive Director			
4	Sri. B.V. Rama Rao	Independent Director			
5	Sri. L.B. Reddy	Independent Director			
6	Sri S. Vaikuntanathan (appointed w.e.f 07-01-2016)	Executive Officer - VP (F&A)			
7	Sri G. Sravana Kumar (resigned w.e.f 30-11-2015)	Executive Officer - CGM (F&A)			
8	Sri M. Venkata Rao	Company Secretary			
VII)	Relatives of Key Management Personnel				
1	Sri. V.Krishna Reddy	Project Co-Ordinator			
2	Sri. M.Rajesh Reddy (resigned w.e.f 12.01.2015)	Executive Director			

### B List of transaction with related parties are as follows :

S. No	Particulars	Nature of relation	Year Ended March 31, 2017	Year Ended March 31, 2016
1	KNR Walayar Tollways Pvt. Ltd.,	Subsidiary		
	EPC work contract receipts		1,437.06	8,075.03
	O&M work receipts		568.92	460.04
	Inter corporate Loans given/(repaid)		13,000.00	13,150.00
	Re-imbursement of expenditure incurred/(recovered)		(174.48)	145.02
	Withheld paid /(received)		-	(222.43)
2	KNR Muzaffarpur Barauni Tollway Pvt Ltd.,	Step down Subsidiary		
	Inter corporate Loans given/(repaid)		-	5,276.50
	Re-imbursement of expenditure/(recovered)		138.14	(120.68)
3	KNR Agrotech & Beverages Pvt Ltd.,	Subsidiary		
	Interest Income on Inter corporate loans		12.75	18.60
	Inter corporate Loans given/(repaid)		(219.50)	-
	Advance paid/(recovered)		(21.34)	14.94
4	KNR Energy Limited	Subsidiary		
	Interest Income on Inter corporate loans		16.79	22.25
	Inter corporate Loans given/(repaid)		(152.00)	-
	Advance paid/(recovered)		2.12	0.17

	(₹ In Lakhs)				
S. No	Particulars	Nature of relation	Year Ended March 31, 2017	Year Ended March 31, 2016	
5	KNRC Holdings and Investments Pvt Ltd	Subsidiary			
	Interest Income on Inter corporate loans		15.17	20.70	
	Inter corporate Loans given/(repaid)		(121.00)	-	
	Advance paid/(recovered)		3.31	1.37	
6	KNR Infrastructure Projects Pvt Ltd	Subsidiary			
	Advance paid/(recovered)		0.20	0.39	
7	KNR Constructions - LLC	Subsidiary			
	Advance paid (on translation amount)		-	14.84	
8	KNRCL - FZE	Subsidiary			
	Advance paid (on translation amount)		-	(16.26)	
9	KNR Muzaffarpur Barauni Holdings Pvt Ltd.,	Step down Subsidiary			
	Advance paid/(recovered)		0.36	0.75	
10	Patel KNR Heavy Infrastructures Ltd.,	Associate			
	O&M routine maintenance work receipts		515.72	492.04	
	O&M major maintenance work receipts		2,266.42	703.58	
	Mobilisation advance received/(recovered)		(158.73)	158.73	
	Re-imbursement of expenditure incurred/(recovered)		1.92	0.95	
11	Patel KNR Infrastructures Ltd.,	Associate			
	O&M routine maintenance work receipts		626.67	593.75	
	O&M Major maintenance work receipts		-	4,141.02	
	Mobilization advance (received)/recovered		-	320.00	
	Re-imbursement of expenditure incurred/(recovered)		-	0.49	
12	Patel-KNR-JV	Joint Operations			
	Sale of aggregates		583.48	391.95	
	Hire charges receipts		266.71	195.38	
	Sub-contract work receipts		54.08	-	
	Sub-contract work expenditure		2,221.09	4,747.71	
	Share of Profit/(Loss)		132.66	44.62	
	Current Account additions/(drawings)		115.14	(128.03)	
	Advance paid/(recovered)		(135.30)	155.80	
	Re-imbursement of expenditure incurred/(recovered)		57.65	40.39	
	Material Advance received/(recovered)		-	(36.56)	

				(₹ In Lakhs)
S. No	Particulars	Nature of relation	Year Ended March 31, 2017	Year Ended March 31, 2016
13	KNR-BPL-JV	Joint Operations		
	Sub-contract work receipts		1,463.86	281.95
	Material advanced received/(recovered)		(192.76)	(93.84)
	Retention deposit & Withheld deducted/(released)		73.60	(83.90)
	Share of TDS refund deducted/(released)		29.26	(4.95)
	Liquidity Damages deducted / (released)		(17.67)	-
14	KNR-SEW-GVR-JV	Joint Operations		
	Sub-contract work receipts		7,44213	-
	Retention deposit deducted/(released)		558.16	-
	Share of TDS refund deducted/(released)		92.29	-
	Re-imbursement of expenditure incurred/(recovered)		20.54	-
15	PSK-KNR-GVR-JV	Joint Operations		
	Sub-contract work receipts		4,342.69	-
	Retention deposit deducted/(released)		325.70	-
16	KNR-TBPCL-JV	Joint Operations		
	Share of Profit/(Loss)		166.71	134.93
	Current Account additions/(drawings)		(33.49)	(5.99)
	Interest received on Un secured loan		-	0.86
	BG Commission received		-	1.53
17	KNR-PBEPL-JV	Joint Operations		
	Share of profit/(loss)		42.21	(0.10)
	Current Account additions/(drawings)		(197.85)	299.41

<b>Notes forming</b>	part of the	financial	statements
----------------------	-------------	-----------	------------

	(₹ In Lakh			
S. No	Particulars	Nature of relation	Year Ended March 31, 2017	Year Ended March 31, 2016
18	KNR-SLMI-JV	Joint Operations		
	Share of profit/(loss)		0.12	15.71
	Current Account additions/(drawings)		26.51	(51.23)
	Sub-contract work receipts		233.22	2,246.69
	Share of TDS refund deducted/(released)		4.67	(11.72)
	Withheld deducted/(released)		-	0.93
	Interest received on Un secured loan		-	37.07
	Un-secured loan given		-	1,760.20
	Un-secured loan repaid		-	(1,760.20)
	Retention deposit deducted/(released)		-	(880.15)
	Material advance received/(repaid)		-	(206.66)
19	KNR-GVR-JV	Joint Operations		
	Share of profit/(loss)		29.03	9.41
	Current Account additions/(drawings)		-	(4.00)
20	KNR-PATEL-JV	Joint Operations		
	Share of profit/(loss)		260.80	1,287.75
	Share of Income Tax expenses/(income)		-	(260.68)
	Current Account additions/(drawings)		0.62	(1,906.86)
21	KNR-SLEC-JV	Joint Operations		
	Share of profit/(loss)		(0.03)	(0.03)
22	NCC-KNR-JV	Joint Operations		
	Share of profit/(loss)		(0.06)	(22.38)
	Current Account additions/(drawings)		0.10	91.92
23	KNR-JKM-JV	Joint Operations		
	Share of profit/(loss)		-	31.12
	Current Account additions/(drawings)		(1,065.37)	1,130.49

S.	Particulars	Nature of	Year Ended	Year Ended
No 24	SEL-KNR-JV (Bangladesh)	<b>relation</b> Joint Controlled Entity	March 31, 2017	March 31, 2016
	Re-imbursement of expenditure incurred/(recovered)		18.28	1.11
25	K.Narasimha Reddy	KMP - Managing Director		
	Short term employee benefits		360.00	240.00
	Post-employment Benefits		-	-
	Interest paid on un-secured loans		979.37	354.80
	Un-secured loan received		4,642.50	8,056.00
	Un-secured loan (repaid)		(292.50)	(2,206.00)
	Dividend paid		-	195.97
	Un-secured loan (Dubai branch) #		(3.23)	-
26	K.Jalandhar Reddy	KMP - Executive Director & CFO		
	Short term employee benefits		240.83	120.00
	Post-employment benefits		20.17	10.08
	Land lease rent paid		20.40	20.40
	Guest house rent paid		7.60	6.92
	Office rent paid		2.50	-
	Re-imbursement of locker rent		1.25	-
	Interest Paid on un-secured loans		46.72	62.21
	Un-secured loan received		-	515.00
	Un-secured loan (repaid)		(38.50)	(715.00)
	Dividend paid		-	80.52
27	K.Yashoda	KMP - Non- Executive Director		
	Un-secured loan received		-	175.00
	Un-secured loan (repaid)		-	(775.00)
	Interest Paid on un-secured loans		-	41.29
	Directors sitting fee paid		3.25	3.00
	Dividend paid		-	35.23

				(₹ In Lakhs)
S. No	Particulars	Nature of relation	Year Ended March 31, 2017	Year Ended March 31, 2016
28	S. Vaikuntanathan (appointed w.e.f 07-01-2016)	KMP - Executive Officer		
	Short term employee benefits		27.45	6.31
29	G.Sravana Kumar (resigned w.e.f 30-11-2015)	KMP - Executive Officer		
	Short term employee benefits		-	20.46
	Post-employment benefits		-	1.92
30	M.Venkata Rao	KMP - Company Secretary		
	Short term employee benefits		12.00	12.16
	Post-employment benefits		1.01	1.01
31	M.Rajesh Reddy (resigned w.e.f 12.01.2015)	Relative of KMP		
	Dividend paid		-	30.00
32	V.Krishna Reddy	Relative of KMP		
	Short term employee benefits		6.45	6.00
33	B.V.Rama Rao	KMP - Independent Director		
	Siting fee		11.25	8.50
34	L.B.Reddy	KMP - Independent Director		
	Siting fee		11.25	9.00

### C Outstanding balance with related parties are as follows :

S.		Nature of	As at March	As at March 31, 2017		31, 2016	As at April 01, 2015		
No	Particulars	Relation	Receivable from	Payable to	Receivable from	Payable to	Receivable from	Payable to	
1	KNR Walayar Tollways Pvt. Ltd.,	Subsidiary							
	Trade receivable (EPC)		-	-	19.50	-	7,065.79	-	
	Trade receivable (O&M)		46.46	-	219.69	-	-	-	
	Investment in equity		90.00	-	90.00	-	90.00	-	
	Inter corporate loans - (Investment)		39,651.00	-	26,651.00	-	13,501.00	-	
	Re-imbursement of expenses receivable		24.00	-	198.48	-	53.46	-	
	Withheld receivable		-	-	-	-	222.43		
2	KNR Muzaffarpur Barauni Tollways Pvt Ltd.,	Step down Subsidiary							
	Investment in equity		45.90	-	45.90	-	45.90	-	
	Inter corporate loans - (Investment)		5,276.50	-	5,276.50	-	-	-	
	Re-imbursement of expenses receivable		20.03	-	-	118.11	2.57	-	
3	KNR Agrotech & Beverage Pvt Ltd.,	Subsidiary							
	Investment in equity		1.00	-	1.00	-	1.00	-	
	Inter corporate loans <del>-</del> (Investment)		83.94	-	83.94	-	83.94	-	
	Inter corporate loans receivable		23.02	-	229.77	-	211.17	-	
	Advance receivable		171.39	-	192.73	-	177.79	-	

S.		Nature of	As at March	31, 2017	As at March	31, 2016	As at April 01, 201!	
No	Particulars	Articulars Relation	Receivable from	Payable to	Receivable from	Payable to	Receivable from	Payable to
4	KNR Energy Limited	Subsidiary						
	Investment in equity		5.00	-	5.00	-	5.00	-
	Inter corporate loans - (Investment)		9111	-	9111	-	91:11	-
	Inter corporate loans receivable		139.94	-	275.15	-	252.90	-
	Advance receivable		51.13	-	49.01	-	48.84	-
5	KNRC Holdings and Investments Pvt Ltd	Subsidiary						
	Investment in equity		1.00	-	1.00	-	1.00	-
	Inter corporate loans - (Investment)		93.37	-	93.37	-	93.37	-
	Inter corporate loans receivable		15018	-	256.01	-	235.31	-
	Advance receivable		18.68	-	15.37	-	14.00	-
6	KNR Infrastructure Projects Pvt Ltd	Subsidiary						
	Investment in equity		1.00	-	1.00	-	1.00	-
	Advance receivable		9.08	-	8.87	-	8.48	-
7	KNR Constructions - LLC	Subsidiary						
	Investment in equity		206.07	-	206.07	-	206.07	-
	Advance receivable (including translation		-	256.91	-	256.91	-	242.07

S.		Nature of	As at March	31, 2017	As at March 31, 2016		As at April 01, 2015	
No	Particulars	rticulars Relation	Receivable from	Payable to	Receivable from	Payable to	Receivable from	Payable to
8	KNRCL - FZE	Subsidiary						
	Investment in equity		48.88	-	48.88	-	48.88	-
	Advance receivable							
	(including translation amount)		43.25	-	43.25	-	59.51	-
9	KNR Muzaffarpur Barauni Holdings Pvt Ltd.,	Step down Subsidiary						
	Advance receivable		1.83	-	1.47		0.72	-
10	Patel KNR Heavy Infrastructures Ltd.,	Associate						
	Trade receivable (Routine maintenance)		43.30	-	41.64	-	39.67	-
	Trade receivable (Major maintenance)		4.57	-	-	-	-	-
	Mobilization advance payable		-	-	-	158.73	-	-
	Investment in equity *		952.95	-	952.95	-	952.95	-
	Inter corporate loans - (Investment) *		1,033.69	-	1,033.69	-	1,033.69	-
	Re-imbursement of expenses receivable		5.97	-	4.05	-	310	-

S.		Nature of	As at March	31, 2017	As at March	31, 2016	As at April	01, 2015
No	Particulars	Relation	Receivable from	Payable to	Receivable from	Payable to	Receivable from	Payable to
11	Patel KNR Infrastructures Ltd.,	Associate						
	Trade receivable (Routine maintenance)		-		250.40	-	-	_
	Trade receivable (Major maintenance)		-	-	98.00	-	-	_
	Mobilization advance payable		-	-	-	-	-	320.00
	Investment in equity *		1,480.00	-	1,480.00	-	1,480.00	-
12	Patel-KNR-JV	Joint Operations						
	Other receivables (Sale of Aggregates)		447.03	-	134.38	-	-	-
	Other receivables (Hire charges)		350.58	-	149.05	-	-	-
	Trade receivables		670.18	-	627.18	-	62718	-
	Trade payables		-	101.67	-	197.71	-	101.67
	Current account		1,038.44	-	790.64	-	874.05	
	Advance receivable		20.50	-	155.80	-	-	-
	Re-imbursement of expenses recoverable		98.04	-	40.39	-	-	_
	Retention deposit receivable		1,450.37	-	1,450.37	-	1,450.37	-
	Material advance recoverable		-	272.75	-	272.75	-	309.31
	Corporate guarantee given		-	-	-	-	5,000.00	-

(₹ In Lakhs)

S As at March 31, 2017 As at March 31, 2016 As at A										
S.	Particulars	Nature of					As at April			
No	rai liculais	Relation	Receivable from	Payable to	Receivable from	Payable to	Receivable from	Payable to		
13	KNR-BPL-JV	Joint Operations								
	Material advanced receivable		-	103.68	-	296.44	-	390.27		
	Current account		1.93	-	1.93	-	1.93	-		
	Retention deposit and Withheld receivable		97.49	-	23.89	-	107.79	_		
	Share of TDS refund receivable		117.90	-	88.64	-	93.59	-		
	Liquidity damages receivable		-	-	17.67	-	17.67	-		
14	KNR-SEW-GVR-JV	Joint Operations								
	Trade receivables		1,807.85	-	-	-	-	-		
	Retention deposit receivable		55816	-	-	-	-	-		
	Share of TDS refund receivable		92.29	-	-	-	-	-		
	Re-imbursement of expenses recoverable		20.54	-	-	-	-	-		
15	PSK-KNR-GVR-JV	Joint Operations								
	Trade receivables		509.96	-	-	-	-	-		
	Retention deposit receivable		325.70	-	-	-	-	-		
16	KNR-TBPCL-JV	Joint Operations								
	Current account		1.04	-	(132.18)	-	(261.12)	-		
17	KNR-PBEPL-JV	Joint Operations								
	Current account		143.67	-	299.31	-	-	-		

~			As at March	31. 2017	As at March 31, 2016		As at April 01, 2015	
S. No	Particulars	Nature of Relation	Receivable from	Payable to	Receivable from	Payable to	Receivable from	Payable to
18	KNR-SLMI-JV	Joint Operations						
	Current account		15.53	-	(1110)	-	24.42	-
	Trade receivables		-	-	-	-	955.53	-
	Share of TDS refund receivable		272.86	-	268.19	-	279.91	-
	With held receivable		0.93	-	0.93	-	-	-
	Retention deposit receivable		-	-	-	-	88015	-
	Material advance recoverable		-	-	-	-	-	206.66
19	KNR-GVR-JV	Joint Operations						
	Current account		34.44	-	5.41	-	-	-
20	KNR-PATEL-JV	Joint Operations						
	Current account		(512.47)		(773.89)		(415.46)	
21	KNR-SLEC-JV	Joint Operations						
	Current account		(32.45)		(32.42)	-	(32.39)	-
22	NCC-KNR-JV	Joint Operations						
	Current account		0.66		0.62	-	(68.92)	-
	BG Commission received							
23	KNR-JKM-JV	Joint Operations						
	Current account		147.58	-	1,212.95	-	51.34	-
24	KNR-JKM- Kamala-JV	Joint Operations						
	Current account		125.03	-	125.03	-	125.03	-

(₹ In Lakhs)

S.	Particulars	Nature of	As at March	As at March 31, 2017		31, 2016	As at April	01, 2015
No		Relation	Receivable from	Payable to	Receivable from	Payable to	Receivable from	Payable to
25	SEL-KNR-JV (Bangladesh)	Joint Controlled Entity						
	Advance receivable		19.39		111	-	-	-
26	K.Narasimha Reddy	KMP-Managing Director						
	Remuneration payable		-	19.52	-	12.72	-	0.05
	Interest payable		-	20.08	-	44.97	-	-
	Un-secured loan received		-	11,700.00	-	7,350.00	-	1,500.00
	Un-secured loan (Dubai) #		-	-	-	3.23	-	3.23
27	K.Jalandhar Reddy	KMP-Executive Director & CFO						
	Remuneration payable		-	11.67	-	5.75	-	6.07
	Post-employment benefits payable		-	4615	-	2019	-	17.31
	Land lease rent payable		-	1.55	-	1.55	-	1.53
	Guest house rent payable		-	0.61	-	0.66	-	0.51
	Office rent payable		-	0.23	-	-	-	-
	Interest payable		-	0.71	-	3.04	-	-
	Un-secured loan received		-	461.50	-	500.00	-	700.00

(₹ In Lakhs)

s.		Nature of	As at March	31, 2017	As at March	31, 2016	As at April	01, 2015
s. No	Particulars	Relation	Receivable from	Payable to	Receivable from	Payable to	Receivable from	Payable to
28	K.Yashoda	KMP - Non Executive Director						
	Un-secured loan received		-	-	-	-	-	600.00
29	S.Vaikuntanathan (appointed w.e.f 07-01-2016)	KMP - Executive Officer						
	Remuneration Payable		-	1.65	-	0.70	-	-
30	G.Sravana Kumar (resigned w.e.f 30- 11-2015)	KMP - Executive Officer						
	Remuneration payable		-	-	-	-	-	1.21
	Post-employment benefits payable		-	-	-	6.49	-	415
31	M.Venkata Rao	KMP - Company Secretary						
	Remuneration payable		-	0.88	-	0.80	-	0.54
	Post-employment benefits payable		-	2.88	-	2.31	-	1.62
32	V. Krishna Reddy	Relatives of KMP						
	Remuneration payable		-	0.48	-	0.40	-	0.39

### Terms and conditions of transactions with related parties

All Related Party Transactions entered during the year were in ordinary course of the business and are on arm's length basis.

\* For the year ended March 31, 2017, the Company has made provision for impairment of investments of ₹ 1086.64 lakhs and for the F.Y 15-16 ₹ Nil.

# During the F.Y 16-17 written back of ₹3.23 lakhs in books of accounts.

45 During the year the company has entered an agreement to sell its share in two Associate BOT (Annuity) projects, for which the company has made an impairment of ₹ 1,086.64 lakhs towards sale of its investment which is shown under exceptional items in the statement of profit and loss.

#### 46 Segment Information

The Company's operations predominantly consist of construction / project activities. Hence there are no reportable segments under Ind AS 108. During the year under report, substantial part of the Company's business has been carried out in India. The conditions prevailing in India being uniform, no separate geographical disclosures are considered necessary.

### 47 Disclosures as required by Indian Accounting standard (Ind AS) 101 First time adoption of Indian accounting standard

As stated in Note 2, these are the Company's first financial statements prepared in accordance with Ind AS. For the year ended March 31, 2016 the Company had prepared its standalone financial statements in accordance with Companies (Accounting Standards) Rules, 2006, notified under Section 133 of the Act and other relevant provisions of the Act ('IGAAP').

The accounting policies set out in Note 2 have been applied in preparing these financial statements for the year ended March 31, 2017 including the comparative information for the year ended March 31, 2016 and the opening Ind AS balance sheet on the date of transition i.e. April 01, 2015.

In preparing Ind AS Financial Statements as at April 01, 2015 and in presenting the comparative information for the year ended March 31, 2016 the Company has adjusted amounts reported previously in financial statements prepared in accordance with IGAAP. This note explains the principal adjustments made by the Company in restating its financial statements prepared in accordance with IGAAP, and how the transition from IGAAP to Ind AS has affected the Company's financial position, financial performance and cash flows.

# Optional exemptions and mandatory exceptions availed

In preparing these standalone financial statements, the Company has applied the below mentioned optional exemptions and mandatory exceptions.

### **Optional Exemptions**

Property plant and equipment, capital work-inprogress, Investment Property and intangible assets

The company has elected to avail exemption under Ind AS 101, to use Indian GAAP carrying value as deemed cost at the date of transition for all the items of property, plant and equipment, as per the statement of financial position prepared in accordance with previous GAAP.

# Investments in Subsidiaries, Joint ventures and Associates

The company has elected to continue with the carrying value for all its investments in subsidiaries, joint ventures and associates as of transition date measured under Indian GAAP as Deemed cost as on transition date except certain investments where fair value has been considered as deemed cost.

### Mandatory exceptions

### Estimates

As per Ind AS 101, an entity's estimates in accordance with Ind AS at the date of transition shall be consistent with estimates made for the same date in accordance with the previous GAAP unless there is objective evidence that those estimates were in error.

### De recognition of financial assets and liabilities

As per Ind AS 101, an entity should apply the de-recognition requirements in Ind AS 109, Financial Instruments, prospectively for transactions occurring on or after the date of transition to Ind AS. However, an entity may apply the de-recognition requirements retrospectively from a date chosen by it if the information needed to apply Ind AS 109 to financial assets and financial liabilities derecognized as a result of past transactions was obtained at the time of initially accounting for those transactions.

The Company has elected to apply the de-recognition principles of Ind AS 109 prospectively for transactions occurring on or after the date of transition to Ind AS.

### **Classification and measurement of financial assets**

Ind AS 101 requires an entity to assess classification of financial assets on the basis of facts and circumstances existing as on the date of transition. Further, the standard permits measurement of financial assets accounted at amortized cost based on facts and circumstances existing at the date of transition if retrospective application is impracticable.

#### Reconciliation of Total Equity as at March 31, 2016 and April 01, 2015 a) (₹ In Lakhs) **Particulars** Notes As at March 31, 2016 As at April 01, 2015 Net Equity as per IGAAP 72,696.05 56,920.55 Interest on fair value of Financial instruments 1&2 185.89 126.31 **Prior Period Adjustments** 3 288.22 Proposed dividend and related distribution tax 4 338.48 Preliminary Expenses (Unamortized) - Miscellaneous 3 (89.09)(178.19)Asset 5 Deferred tax adjustments 978.25 869.84 Equity reportable under Ind AS 73,771.10 58,365.21

### b) Reconciliation of Statement of Profit and Loss and Other Comprehensive Income

(₹ In Lakhs)

Particulars	Notes	Year ended March 31, 2016
Net Profit under IGAAP		16,112.33
Finance Income on Financial Instruments	1 & 2	59.59
Remeasurement of defined benefit plans	6	39.97
Prior Period Items	3	(288.22)
Reversal of Preliminary Expenses (Unamortized)	3	89.09
Deferred tax on above adjustments (net)	5	94.58
Net Profit under Ind AS		16,107.34
Other comprehensive income (net of tax)	6	(26.14)
Total comprehensive income as per Ind AS		16,081.20

### **Notes to Reconciliation**

- 1) Under Ind AS, loans are measured at fair value (Amortised cost) as compared to being carried at cost in the IGAAP. This Ind As adjustment includes the difference between the book value and the fair value of an interest free loan given to a subsidiary, which is treated as investment in that subsidiary. The interest on the present value of this loan is recognised over the tenure of the loan using the Effective interest rate (EIR) method.
- 2) Under Ind AS, investments in Mutual funds are carried at fair value through profit and loss as compared to being carried at cost under IGAAP. This Ind AS adjustment represents the difference in the fair value (Market value) and the cost of investments in Mutual funds.

- 3) Under Ind AS, prior period expenses and income need to be restated to the year which it belongs to, the said Ind AS adjustment represents the restatement of prior period expenses, and the outstanding preliminary expenses not written off as per IGAAP has been written off on transition to IndAS.
- 4) Under Indian GAAP, dividends on equity shares recommended by the board of directors after the end of the reporting period but before the financial statements were approved for issue, were recognised in the financial statements as a liability, under Ind AS, such dividends along with the dividend distribution tax there on are to be recognised as a liability when approved by the members in a general meeting
- 5) Deferred tax has been recognised on all the adjustments made on transition to Ind AS.
- 6) As per Ind As, actuarial gains and losses, return on plan asset and any change in the effect of the asset to be recognized in other comprehensive income. So, during Financial Year 2015-16, the actuarial gain/ (loss) on gratuity has been reclassified to Other Comprehensive Income from gratuity expense.

### c) Changes in Statement of cashflow for the year ended March 31, 2016

There are no material adjustments in the statement of cash flow due to adoption of Ind As.

### 48 Approval of Financial Statements

The financial statements were approved for issue by the Board of Directors on May 30, 2017

49 Previous year's figures have been regrouped/reclassified/rearranged wherever considered necessary.

As per our report of even date attached

For Sukumar Babu & Co., Chartered Accountants (Firm Regn. No. 004188S)

#### C.Sukumar Babu

Partner Membership No: 024293

Place : Hyderabad Date : 30-05-2017 K.Narasimha Reddy Managing Director DIN: 00382412

For and on behalf of the Board

**S.Vaikuntanathan** Vice President (F&A) K. Jalandhar Reddy Executive Director & CFO DIN: 00434911

> M.V.Venkata Rao Company Secretary

# **Independent Auditors' Report**

To The Members of KNR Constructions Limited

# Report on the Consolidated Ind AS Financial Statements

We have audited the accompanying consolidated Ind AS financial statements of KNR Constructions Limited (hereinafter referred to as "the Holding Company") and its Subsidiaries (the Holding Company and its subsidiaries together referred to as "the Group"), its joint operations, associates and joint controlled entities, comprising the Consolidated Balance Sheet as at March 31, 2017, the Consolidated Statement of Profit and Loss (including other comprehensive income), the Consolidated Cash Flow Statement, the Consolidated Statement of Changes in Equity, for the year then ended, and a summary of the significant accounting policies and other explanatory information (hereinafter referred to as "the consolidated Ind AS financial statements")

### Management's Responsibility for the Consolidated Ind AS Financial Statements

Holding Company's Board of The Directors is responsible for the preparation of these consolidated Ind AS financial statements in terms of the requirements of the Companies Act, 2013 (hereinafter referred to as "the Act") that give a true and fair view of the consolidated financial position, consolidated financial performance (including other comprehensive income), consolidated cash flows and consolidated statement of changes in equity of the Group including its joint operations, associates and joint controlled entities in accordance with the accounting principles generally accepted in India, including the Indian Accounting Standards prescribed under Section 133 of the Act. read with relevant rules issued thereunder. The respective Board of Directors of the companies included in the Group and of its joint operations, associates and joint controlled entities are responsible for maintenance of adequate accounting records in accordance with the provisions of the Act for safeguarding the assets of the Group and its joint operations, associates and its joint controlled entities and for preventing and detecting frauds and other irregularities; the selection and application of appropriate accounting policies; making judgments and estimates that are reasonable and prudent; and the design, implementation and maintenance of adequate internal financial controls, that were

operating effectively for ensuring the accuracy and completeness of the accounting records, relevant to the preparation and presentation of the financial statements that give a true and fair view and are free from material misstatement, whether due to fraud or error, which have been used for the purpose of preparation of the consolidated financial statements by the Directors of the Holding Company, as aforesaid.

#### **Auditor's Responsibility**

Our responsibility is to express an opinion on these consolidated financial statements based on our audit. While conducting the audit, we have taken into account the provisions of the Act, the accounting and auditing standards and matters which are required to be included in the audit report under the provisions of the Act and the Rules made thereunder.

We conducted our audit in accordance with the Standards on Auditing specified under Section 143(10) of the Act. Those Standards require that we comply with ethical requirements and plan and perform the audit to obtain reasonable assurance about whether the consolidated financial statements are free from material misstatement.

An audit involves performing procedures to obtain audit evidence about the amounts and the disclosures in the consolidated Ind AS financial statements. The procedures selected depend on the auditor's judgment, including the assessment of the risks of material misstatement of the consolidated Ind AS financial statements, whether due to fraud or error. In making those risk assessments, the auditor considers internal financial control relevant to the Holding Company's preparation of the consolidated Ind AS financial statements that give a true and fair view in order to design audit procedures that are appropriate in the circumstances. An audit also includes evaluating the appropriateness of the accounting policies used and the reasonableness of the accounting estimates made by the Holding Company's Board of Directors, as well as evaluating the overall presentation of the consolidated Ind AS financial statements.

We believe that the audit evidence obtained by us and the audit evidence obtained by the other auditors in terms of their reports referred to in subparagraph (a) of the Other Matters paragraph below, is sufficient and appropriate to provide a basis for our audit opinion on the consolidated Ind AS financial statements.

### **Basis for Qualified Opinion**

The Consolidated financial statements include:

- The unaudited financial statements of two (2) a) subsidiaries, whose financial statements reflect total assets of ₹ 147.62 Lakhs as at March 31, 2017, total revenue of ₹ Nil, total net profit after tax of ₹ Nil and total comprehensive income of ₹ Nil for the year ended March 31. 2017. and six (6) joint operations, whose financial statements reflect total assets of ₹ 5,673.28 Lakhs as at March 31, 2017, total revenue of ₹ 3,920.50 Lakhs, total net (loss) after tax of ₹ 563.25 Lakhs and total comprehensive loss of ₹ 563.25 Lakhs as considered in the consolidated financial results. in respect of one (1) joint controlled entity is based on financial results prepared by the management and not audited by their auditors.
- b) The comparative financial information for the year ended March 31, 2016 and the transition date opening balance sheet as at April 01, 2015 in respect of two (2) subsidiaries, six (6) joint operations and one (1) joint controlled entity included in this statement are prepared in accordance with the Ind AS have not been audited by their auditors.

### **Qualified Opinion**

In our opinion and to the best of our information and according to the explanations given to us, and based on the consideration of reports of other auditors on separate financial statements and on the other financial information of the subsidiaries, joint operations, associates and joint controlled entities, referred to below in Other matters paragraph, except for the effects of the matters described in the Basis for Qualified opinion paragraph above, the aforesaid consolidated financial statements give the information required by the Act in the manner so required and give a true and fair view in conformity with the accounting principles generally accepted in India, of the consolidated state of affairs (financial position) of the Group, its joint operations, associates and joint controlled entity as at March 31, 2017, and their consolidated profit (financial performance including other comprehensive income), their consolidated cash flows and consolidated statement of changes in equity for the year ended on that date.

### **Other Matters**

a. We did not audit the financial statements of six (6) joint operations included in the consolidated financial results, whose financial statements reflect total assets of ₹4,494.06 lakhs as at March 31, 2017, total revenues of ₹ 989.68 lakhs, total net profit of ₹ 42.12 lakhs

and total comprehensive income of ₹ 42.12 lakhs for the year ended on that date, and two (2) subsidiaries which reflects total assets of ₹102,587.63 lakhs for the year ended on that date, total revenues of ₹ 10,006.72 lakhs, net loss of ₹4,030.64 lakhs and total comprehensive loss of ₹ 4033.03 lakhs for the year ended March 31, 2017. and two (2) associates in respect of and the consolidated financial results also include the Group's share of net profit of ₹ 405.86 and total comprehensive income of ₹ 405.86 lakhs for the year ended March 31, 2017, as considered in the consolidated financial results, in respect of, whose financial statements have not been audited by us. These financial statements have been audited by other auditors whose reports have been furnished to us by the Management and our opinion on the consolidated financial results, in so far as it relates to the amounts and disclosures included in respect of these subsidiaries and associates, is based solely on the reports of the other auditors.

Our opinion on the Statement is not modified in respect of the above matters with respect to our reliance on the financial statements certified by the Management.

b. The consolidated financial results includes the unaudited financial statements of two (2) subsidiaries, whose financial statements reflect total assets of ₹147.62 lakhs as at March 31, 2017, total revenue of ₹ Nil, total net loss after tax of ₹ Nil and total comprehensive loss of ₹ Nil for the year ended March 31, 2017, and six (6) joint operations, whose financial statements reflect total assets of ₹ 5,673.28 lakhs as at March 31, 2017. total revenue of ₹ 3.920.50 lakhs. total net loss after tax of ₹ 563.25 lakhs and total comprehensive loss of ₹ 563.25 lakhs for the year ended March 31, 2017, as considered in the consolidated financial results, whose financial statements have not been audited by us. These financial statements are have been furnished to us by the Management and our opinion on the Statement, in so far as it relates to the amounts and disclosures included in respect of these joint operations, is based solely on such unaudited financial statements. In our opinion and according to the information and explanations given to us by the Management, these financial statements are not material to the Group.

Our opinion on the Statement is not modified in respect of the above matters with respect to our reliance on the financial statements certified by the Management.

- c. The comparative financial information for the year ended March 31, 2017 respect of:
- i. Two (2) Subsidiaries; six (6) Joint Operations, and two (2) associates included in this Statement prepared in accordance with the Ind AS have been audited by other auditors and have been relied upon by us.
- ii. Two (2) Subsidiaries and one (1) Joint controlled entity, included in this Statement prepared in accordance accounting principles generally accepted in their respective countries and which have been un-audited. The parent's management has converted the financial statements of such joint controlled entity operations located outside India from accounting principles generally accepted in their respective countries to accounting principles generally accepted in India. We have audited these conversion adjustments made by the Parent's management. Our opinion in so far as it relates to the balances and affairs of such subsidiary located outside India and the conversion adjustments prepared by the management of the parent and audited by us is not modified.
- iii. One (1) joint operation included in this Statement prepared in accordance Ind AS have not been audited by their auditors. According to the information and explanations given to us by the Management, these financial statements are not material to the Group.

### **Report on Other Legal and Regulatory Requirements**

- As required by Section143(3) of the Act, based on our audit and on the consideration of report of the other auditors on separate financial statements and the other financial information of subsidiaries, joint operations, associates and joint controlled entities as noted in the 'other matter' paragraph, we report, to the extent applicable, that:
  - (a) We have sought and except for the matter described in sub-paragraph (a) and (b) of the Basis for Qualified opinion above obtained all the information and explanations which to the best of our knowledge and belief were necessary for the purposes of our audit of the aforesaid consolidated Ind AS financial statements.
  - (b) In our opinion, except for the effect of the matters described in sub-paragraph
     (a) and (b) of the Basis for Qualified opinion above proper books of account as required by law relating to preparation

of the aforesaid consolidated Ind AS financial statements have been kept so far as it appears from our examination of those books and the reports of the other auditors.

- (c) The Consolidated Balance Sheet, the Consolidated Statement of Profit and Loss (including other comprehensive income), the Consolidated Cash Flow Statement and Consolidated Statement of Changes in Equity dealt with by this Report are in agreement with the relevant books of account maintained for the purpose of preparation of the consolidated financial statements.
- (d) In our opinion, except for the effect of the matters described in sub-paragraph (a) and (b) of the Basis for Qualified opinion above the aforesaid consolidated financial statements comply with the Indian Accounting Standards specified under Section 133 of the Act, read with relevant rules issued thereunder.
- (e) On the basis of the written representations received from the directors of the Holding Company as on March 31, 2017 taken on record by the Board of Directors of the Holding Company and the reports of the statutory auditors of its subsidiary companies, joint operation, associate companies and joint controlled entities incorporated in India, none of the directors of the Group companies, its joint operations, associate companies and joint controlled entities incorporated in India is disgualified as on March 31, 2017 from being appointed as a director in terms of Section 164 (2) of the Act.
- (f) With respect to the adequacy of the internal financial controls over financial reporting of the Holding Company, its subsidiary companies, joint operations, associate companies and joint controlled entities incorporated in India and the operating effectiveness of such controls, refer to our separate Report in "Annexure A".
- (g) With respect to the other matters to be included in the Auditor's Report in accordance with Rule 11 of the Companies (Audit and Auditor's) Rules, 2014, in our opinion and to the best of our information and according to the explanations given to us and based on the consideration of the

report of the other auditors on separate financial statements as also the other financial information of the subsidiaries, joint operations, associates and joint controlled entities, as noted in the 'Other matter' paragraph:

- i. Except for the possible effect of the matters described in sub-paragraph (a) and (b) of the Basis for Qualified opinion above, there were no pending litigations as at March 31, 2017 which would impact the consolidated financial position of the Group, its joint operations, associates and joint controlled entities.
- ii. The Group, its joint operations, associates and joint controlled entities did not have any material foreseeable losses on long-term contracts including derivative contracts during the year ended March 31, 2017.
- iii. There has been no delay in transferring amounts to the Investor Education and Protection Fund by the Holding Company and its subsidiary companies, joint operations, associate companies and joint controlled entities incorporated in India during the year ended March 31, 2017.
- iv. The requisite disclosures in Consolidated Ind AS financial statements for holdings as well as dealings in Specified Bank Notes

as defined in the Notification S.O. 3407(E) during the period from November 8, 2016 to December 30, 2016 have been provided with respect to Holding Company and subsidiaries incorporated in India. Based on audit procedures and reliance on management representation, we report that the disclosures are in accordance with books of account and other records maintained by the Holding Company and its Subsidiaries incorporated in India and as produced to us by the Management of the Holding Company. However, as stated in Note 11.3 to the financial statements and as represented to us by the Management during the aforesaid period ₹ 77.63 lakhs has been utilized for other than permitted transactions and ₹ 12.08 lakhs has been received from other than permitted transactions.

> For Sukumar Babu & Co., Chartered Accountants (Firm Regn. No.004188S)

Place: Hyderabad Date: 30-05-2017 C. Sukumar Babu Partner Membership No: 024293

### Annexure-"A" To The Independent Auditors' Report

(Referred to in paragraph 2 (f) under the heading "Report on Other Legal and Regulatory Requirements" of our report on even date)

### Report on the Internal Financial Controls Over Financial Reporting under Clause (i) of Sub-section 3 of Section 143 of the Companies Act, 2013 ("the Act")

In conjunction with our audit of consolidated Ind AS financial statements of the Company as of and for the year ended March 31, 2017, we have audited the internal financial controls over financial reporting of KNR Constructions Limited ("the Company") and its subsidiary companies, which are companies incorporated in India, as of that date.

### Management's Responsibility for Internal Financial Controls

The Company's management is responsible for establishing and maintaining internal financial controls based on the internal control over financial reporting criteria established by the Company considering the essential components of internal control stated in the Guidance Note on Audit of Internal Financial Controls over Financial Reporting issued by the Institute of Chartered Accountants of India. These responsibilities include the design, implementation and maintenance of adequate internal financial controls that were operating effectively for ensuring the orderly and efficient conduct of its business, including adherence to company's policies, the safeguarding of its assets, the prevention and detection of frauds and errors, the accuracy and completeness of the accounting records, and the timely preparation of reliable financial information, as required under the Companies Act, 2013.

### Auditors' Responsibility

Our responsibility is to express an opinion on the Company's internal financial controls over financial reporting based on our audit. We conducted our audit in accordance with the Guidance Note on Audit of Internal Financial Controls Over Financial Reporting (the "Guidance Note") and the Standards on Auditing, issued by ICAI and deemed to be prescribed under section 143(10) of the Companies Act, 2013, to the extent applicable to an audit of internal financial controls, both applicable to an audit of Internal Financial Controls and, both issued by the Institute of Chartered Accountants of India. Those Standards and the Guidance Note require that we comply with ethical requirements and plan and perform the audit to obtain reasonable assurance about whether adequate internal financial controls over financial reporting was established and maintained and if such controls operated effectively in all material respects.

Our audit involves performing procedures to obtain audit evidence about the adequacy of the internal financial controls system over financial reporting and their operating effectiveness.

Our audit of internal financial controls over financial reporting included obtaining an understanding of internal financial controls over financial reporting, assessing the risk that a material weakness exists, and testing and evaluating the design and operating effectiveness of internal control based on the assessed risk. The procedures selected depend on the auditor's judgment, including the assessment of the risks of material misstatement of the financial statements, whether due to fraud or error.

We believe that the audit evidence we have obtained is sufficient and appropriate to provide a basis for our audit opinion on the Company's internal financial controls system over financial reporting.

### Meaning of Internal Financial Controls over Financial Reporting

A company's internal financial control over financial reporting is a process designed to provide reasonable assurance regarding the reliability of financial reporting and the preparation of financial statements for external purposes in accordance with generally accepted accounting principles. A company's internal financial control over financial reporting includes those policies and procedures that (1) pertain to the maintenance of records that, in reasonable detail, accurately and fairly reflect the transactions and dispositions of the assets of the company; (2) provide reasonable assurance that transactions are recorded as necessary to permit preparation of financial statements in accordance with generally accepted accounting principles, and that receipts and expenditures of the company are being made only in accordance with authorizations of management and directors of the company; and (3) provide reasonable assurance regarding prevention or timely detection of un authorized acquisition, use, or disposition of the company's assets that could have a material effect on the financial statements.

# Inherent Limitations of Internal Financial Controls over Financial Reporting

Because of the inherent limitations of internal financial controls over financial reporting, including the possibility of collusion or improper management override of controls, material misstatements due to error or fraud may occur and not be detected. Also, projections of any evaluation of the internal financial controls over financial reporting to future periods are subject to the risk that the internal financial control over financial reporting may become inadequate because of changes in conditions, or that the degree of compliance with the policies or procedures may deteriorate.

### **Basis for Qualified Opinion**

The Parent has consolidated financial statements of two (2) subsidiaries, six (6) joint operations and one (1) joint entity, which has been included in the consolidated financial statements based on unaudited financial statements. Hence, we are unable to comment on the adequacy and operating effectiveness of the internal financial controls over financial reporting related to the consolidation of the said entities and consequently the items of revenues, expenses, assets, liabilities and net cash flows from the said subsidiaries and Joint operations which are incorporated in the consolidated financial statements of the Parent have not been audited and therefore not reported by us.

A 'material weakness' is a deficiency, or a combination of deficiencies, in internal financial control over financial reporting, such that there is a reasonable possibility that a material misstatement of the company's annual financial statements will not be prevented or detected on a timely basis.

### **Qualified Opinion**

In our opinion to the best of our information and according to the explanations given to us and based on the consideration of the reports of the other auditors referred to in the Other Matters

paragraph below, the Parent and its associate companies, which are companies incorporated in India, except for the possible effects of the matters described in the Basis for Qualified Opinion paragraph above on the achievement of the objectives of the control criteria, the Group has maintained, in all material respects, an adequate internal financial controls system over financial reporting and such internal financial controls over financial reporting were operating effectively as at March 31, 2017, based on the internal control over financial reporting criteria established by the respective companies considering the essential components of internal control stated in the Guidance Note on Audit of Internal Financial Controls Over Financial Reporting issued by the Institute of Chartered Accountants of India.

We have considered the material weakness identified and reported above in determining the nature, timing, and extent of audit tests applied in our audit of the consolidated Ind AS financial statements of the Company for the year ended March 31, 2017, and this has affected our opinion on the said consolidated Ind AS financial statements of the Company.

### **Other Matters**

Our aforesaid report under Section 143(3)(i) of the Act on the adequacy and operating effectiveness of the internal financial controls over financial reporting insofar as it relates two (2) subsidiaries and six (6) joint operations which are incorporated in India, is based solely on the corresponding reports of the auditors of such companies incorporated in India.

Our opinion is not modified in respect of the above matter.

For Sukumar Babu & Co., Chartered Accountants (Firm Regn. No.004188S)

Place: Hyderabad Date: 30-05-2017 C. Sukumar Babu Partner Membership No: 024293

# Consolidated Balance Sheet as at March 31, 2017

(₹ in Lakhs)

Particulars	Note	As At March 31, 2017	As At March 31, 2016	As At April 01, 2015
ASSETS				
1) Non-current assets				
a) Property, plant and equipment	3	26,308.87	18,066.37	16,557.1
b) Capital work-in-progress	3.1	266.25	710.65	383.4
c) Investment Property	3.2	6,445.41	7,063.94	6,934.4
d) Other Intangible assets	3.3	90,090.09	55,712.67	0.7
e) Intangible assets under development	3.3	8,859.73	42,160.79	88,794.5
f) Financial Assets				
i) Investments	4	1,033.69	1,033.69	1,033.6
ii) Other Financial Asset	5	1,389.01	2,256.49	2,226.3
g) Deferred tax assets (Net)	6	4,425.91	3,812.86	3,336.8
h) Non-Current tax assets (Net)	7	8,578.54	4,662.85	3,914.0
i) Other non-current assets	8	3,201.57	2,946.37	2,579.
Total Non-current assets		150,599.07	138,426.68	125,760.3
2) Current assets				
a) Inventories	9	8,053.96	6,183.34	5,572.
b) Financial assets				
<ol> <li>Investments in Associates held for sale</li> </ol>	4	1,782.55	-	
ii) Other Investment	4	4,542.76	2,489.17	2,162.
iii) Trade receivables	10	18,169.06	13,459.80	11,013.
iv) Cash and cash equivalents	11	3,360.36	4,395.35	4,354.
v) Bank balances, other than (iv) above	12	20.89	126.14	
vi) Loans	13	3,177.35	877.35	1,051.
vii) Other Financial Asset	5	13,245.30	7,910.56	10,173.
c) Current tax assets (Net)	7	1,168.30	4,572.73	2,248
d) Other current assets	14	20,099.53	20,121.25	15,084
Total Current assets		73,620.06	60,135.69	51,661.
TOTAL ASSETS		224,219.13	198,562.37	177,421.
EQUITY AND LIABILITIES				
Equity				
a) Equity Share capital	15	2,812.35	2,812.35	2,812.
b) Other equity	16	78,580.28	67,049.84	56,524.
Equity attributable to the share holders of the company		81,392.63	69,862.19	59,337.
Non-Controlling Interests		6,458.88	8,073.72	9,060.
Total Equity		87,851.51	77,935.91	68,397.
Liabilities			77,935.91	68,397.
Liabilities 1) Non-current liabilities			77,935.91	68,397.
Liabilities 1) Non-current liabilities a) Financial liabilities		87,851.51		
Liabilities 1) Non-current liabilities a) Financial liabilities i) Borrowings	17	<b>87,851.51</b> 66,618.30	69,895.40	65,481.
Liabilities 1) Non-current liabilities a) Financial liabilities i) Borrowings ii) Trade Payables	18	87,851.51 66,618.30 827.27	69,895.40 827.27	65,481. 827.
Liabilities 1) Non-current liabilities a) Financial liabilities i) Borrowings ii) Trade Payables iii) Other financial liabilities	18 19	87,851.51 66,618.30 827.27 3,283.78	69,895.40 827.27 98.87	65,481. 827. 141.
Liabilities          Non-current liabilities         a)       Financial liabilities         i)       Borrowings         ii)       Trade Payables         iii)       Other financial liabilities         b)       Provisions	18 19 20	87,851.51 66,618.30 827.27 3,283.78 604.25	69,895.40 827.27 98.87 233.99	65,481. 827. 141. 171.
Liabilities          Non-current liabilities         a)       Financial liabilities         i)       Borrowings         ii)       Trade Payables         iii)       Other financial liabilities         b)       Provisions         c)       Other non-current liabilities	18 19	87,851.51 66,618.30 827.27 3,283.78 604.25 1,822.97	69,895.40 827.27 98.87 233.99 1,858.31	65,481. 827 141. 171. 1,710.
Liabilities          Non-current liabilities         a)       Financial liabilities         i)       Borrowings         ii)       Trade Payables         iii)       Other financial liabilities         b)       Provisions         c)       Other non-current liabilities         Total non-current liabilities	18 19 20	87,851.51 66,618.30 827.27 3,283.78 604.25	69,895.40 827.27 98.87 233.99	65,481. 827. 141. 171. 1,710.
Liabilities          Non-current liabilities         a) Financial liabilities         i) Borrowings         ii) Trade Payables         iii) Other financial liabilities         b) Provisions         c) Other non-current liabilities         Total non-current liabilities         2) Current liabilities	18 19 20	87,851.51 66,618.30 827.27 3,283.78 604.25 1,822.97	69,895.40 827.27 98.87 233.99 1,858.31	65,481. 827. 141. 171. 1,710.
Liabilities         1)       Non-current liabilities         a)       Financial liabilities         ii)       Borrowings         iii)       Trade Payables         iiii)       Other financial liabilities         b)       Provisions         c)       Other non-current liabilities         Total non-current liabilities         2)       Current liabilities         a)       Financial liabilities	18 19 20 21	87,851.51 66,618.30 827.27 3,283.78 604.25 1,822.97 73,156.57	69,895.40 827.27 98.87 233.99 1,858.31 <b>72,913.84</b>	65,481. 827. 141. 171. 1,710. <b>68,332.</b>
Liabilities         1) Non-current liabilities         a) Financial liabilities         i) Borrowings         ii) Trade Payables         iii) Other financial liabilities         b) Provisions         c) Other non-current liabilities         Total non-current liabilities         2) Current liabilities         a) Financial liabilities         i) Borrowings	18 19 20 21 	87,851.51 66,618.30 827.27 3,283.78 604.25 1,822.97 73,156.57	69,895.40 827.27 98.87 233.99 1,858.31 <b>72,913.84</b> 2,702.51	65,481. 827. 141. 171. 1,710. 68,332. 6,004.
Liabilities         1) Non-current liabilities         a) Financial liabilities         i) Borrowings         ii) Trade Payables         iii) Other financial liabilities         b) Provisions         c) Other non-current liabilities         c) Other non-current liabilities         c) Other non-current liabilities         a) Financial liabilities         a) Financial liabilities         ii) Borrowings         iii) Trade Payables	18           19           20           21	87,851.51 66,618.30 827.27 3,283.78 604.25 1,822.97 73,156.57 - 16,462.12	69,895.40 827.27 98.87 233.99 1,858.31 <b>72,913.84</b> 2,702.51 11,062.86	65,481. 827. 141. 171. 1,710. 68,332. 6,004. 6,717.
Liabilities         1) Non-current liabilities         a) Financial liabilities         i) Borrowings         ii) Trade Payables         iii) Other financial liabilities         b) Provisions         c) Other non-current liabilities         Total non-current liabilities         2) Current liabilities         i) Borrowings         ii) Trade Payables         iii) Trade Payables         iii) Trade Payables         iii) Other financial liabilities         iii) Other financial liabilities         iii) Other financial liabilities	18           19           20           21           17           18           19	87,851.51 66,618.30 827.27 3,283.78 604.25 1,822.97 73,156.57 - 16,462.12 20,391.88	69,895.40 827.27 98.87 233.99 1,858.31 <b>72,913.84</b> 2,702.51 11,062.86 21,186.25	65,481. 827. 141. 171. 1,710. 68,332. 6,004. 6,717. 7,500.
Liabilities          Liabilities         1) Non-current liabilities         a) Financial liabilities         i) Borrowings         ii) Trade Payables         iii) Other financial liabilities         b) Provisions         c) Other non-current liabilities         Total non-current liabilities         Total non-current liabilities         a) Financial liabilities         a) Financial liabilities         ii) Borrowings         iii) Trade Payables         iii) Other financial liabilities         b) Provisions	18           19           20           21           17           18           19           20	87,851.51 66,618.30 827.27 3,283.78 604.25 1,822.97 73,156.57 - 16,462.12 20,391.88 1,281.19	69,895.40 827.27 98.87 233.99 1,858.31 <b>72,913.84</b> 2,702.51 11,062.86	65,481. 827. 141. 171. 1,710. 68,332. 6,004. 6,717. 7,500.
Liabilities         1) Non-current liabilities         a) Financial liabilities         i) Borrowings         ii) Trade Payables         iii) Other financial liabilities         b) Provisions         c) Other non-current liabilities         Total non-current liabilities         2) Current liabilities         i) Borrowings         ii) Trade Payables         iii) Trade Payables         iii) Trade Payables         iii) Other financial liabilities         b) Provisions         c) Current Tiabilities         c) Other non-current liabilities         c) Current Liabilities         c) Current Liabilities         c) Current Tiabilities         c) Current Tax Liabilities (Net)	18           19           20           21           17           18           19           20           21	87,851.51 66,618.30 827.27 3,283.78 604.25 1,822.97 73,156.57 73,156.57 - 16,462.12 20,391.88 1,281.19 5.71	69,895.40 827.27 98.87 233.99 1,858.31 <b>72,913.84</b> 2,702.51 11,062.86 21,186.25 1,118.89	65,481. 827 141. 171. 1,710. 68,332. 6,004. 6,717. 7,500. 1,063.
Liabilities         1) Non-current liabilities         a) Financial liabilities         i) Borrowings         ii) Trade Payables         iii) Other financial liabilities         b) Provisions         c) Other non-current liabilities         Total non-current liabilities         2) Current liabilities         ii) Borrowings         iii) Trade Payables         iii) Borrowings         iii) Trade Payables         iii) Other financial liabilities         b) Provisions         c) Current Tinacial liabilities         iii) Other financial liabilities         c) Other non-current liabilities         ii) Borrowings         iii) Other financial liabilities         c) Current Tax Liabilities (Net)         d) Other current liabilities	18           19           20           21           17           18           19           20	87,851.51 66,618.30 827.27 3,283.78 604.25 1,822.97 73,156.57 73,156.57 - 16,462.12 20,391.88 1,281.19 5.71 25,070.15	69,895.40 827.27 98.87 233.99 1,858.31 <b>72,913.84</b> 2,702.51 11,062.86 21,186.25 1,118.89 - 11,642.11	65,481. 827. 141. 171. 1,710. 68,332. 6,004. 6,717. 7,500. 1,063. 19,405.
Liabilities         1) Non-current liabilities         a) Financial liabilities         i) Borrowings         ii) Trade Payables         iii) Other financial liabilities         b) Provisions         c) Other non-current liabilities         Total non-current liabilities         2) Current liabilities         i) Borrowings         ii) Trade Payables         iii) Trade Payables         iii) Trade Payables         iii) Other financial liabilities         b) Provisions         c) Current Tiabilities         c) Other non-current liabilities         a) Financial liabilities         b) Provisions         c) Current Tiabilities         c) Current Tax Liabilities (Net)	18           19           20           21           17           18           19           20           21	87,851.51 66,618.30 827.27 3,283.78 604.25 1,822.97 73,156.57 73,156.57 - 16,462.12 20,391.88 1,281.19 5.71	69,895.40 827.27 98.87 233.99 1,858.31 <b>72,913.84</b> 2,702.51 11,062.86 21,186.25 1,118.89	65,481. 827 141. 171. 1,710. 68,332. 6,004. 6,717. 7,500. 1,063.

See accompanying notes forming part of financial statements

As per our report of even date attached

#### For Sukumar Babu & Co.,

Chartered Accountants (Firm Regn. No. 004188S)

#### C.Sukumar Babu

Partner Membership No: 024293 Place : Hyderabad Date : 30-05-2017 K.Narasimha Reddy Managing Director DIN: 00382412

S.Vaikuntanathan Vice President (F&A) K. Jalandhar Reddy Executive Director & CFO DIN: 00434911

For and on behalf of the Board

M.V.Venkata Rao Company Secretary

# Consolidated Statement of Profit and Loss for the year Ended March 31, 2017

(₹ In Lakhs)

			Year Ended March	Year Ended March
	Particulars	Note	31. 2017	31, 2016
1	Gross Revenue from Operations	24	167,958.83	119,167.60
1	Other income	25	3,295.56	4,302.36
	Total Revenue (I + II)		171,254.39	123,469.96
IV	Expenses			
	Cost of materials consumed	26	36,184.72	31,786.16
	Construction Expenses	27	92,427.68	43,608.34
	Change in Work in Progress		240.60	(632.96)
	Construction Cost under Service Concession Arrangements		3,707.85	19,655.19
	Employee benefits expense	28	5,855.81	4,625.59
	Finance costs	29	7,266.89	5,699.70
	Depreciation and amortization expense	30	11,562.62	7,085.77
	Other expenses	31	3,145.98	2,950.28
	Total expenses (IV)		160,392.15	114,778.07
V	Profit/(Loss) before share of (Profit)/Loss from investment in Associates and Joint Controlled entities (III-IV)		10,862.24	8,691.89
VI	Share of Profit/(Loss) from Associates and joint controlled entities		797.57	328.89
VII	Profit/(Loss) before exceptional items and tax (V + VI)		11,659.81	9.020.78
VIII	Exceptional items	32	1,086.64	
IX	Profit/(Loss) before tax (VII-VIII)		10,573.17	9,020.78
X	Tax expense	33		
	1) Current tax		1.311.07	2,384.10
	2) Adjustment of tax relating to earlier periods		(2.49)	(4,111.58)
	3) Deferred tax		(610.39)	(462.17)
			698.19	(2,189.65)
XI	Profit/(Loss) for the year( IX-X )		9,874.98	11,210.43
XII	Other comprehensive income/(loss)	34	2,07 1.20	11,210110
a)	Items that will not be reclassified to profit or loss	51		
α/	Remeasurements of the defined benefit plans		75.16	(42.98)
	Deferred Tax on above items		(27.12)	13.83
b)	Items that will be reclassified to profit or loss		-	
XIII	Total Comprehensive Income for the period (XI+XII) (Comprising Profit(Loss) and Other Comprehensive Income for the period)		9,923.02	11,181.28
	Profit /(Loss) attributable to (XI):			
	Owners of the Company		11,489.82	11,213.01
	Non-controlling interests		(1,614.84)	(2.58)
	Total comprehensive income attributable to (XIII):			
	Owners of the Company		11,537.86	11,183.86
	Non-controlling interests		(1,614.84)	(2.58)
	Ŭ Ŭ			,,
XIV	Earnings per equity share: (In ₹)			
	1) Basic	38	8.17	7.97
	2) Diluted		8.17	7.97
	Corporate information and Significant accounting policies	1 & 2		

See accompanying notes forming part of financial statements

As per our report of even date attached

For Sukumar Babu & Co., Chartered Accountants (Firm Regn. No. 004188S)

C.Sukumar Babu Partner

Membership No: 024293

Place: Hyderabad Date: 30-05-2017

#### For and on behalf of the Board

K.Narasimha Reddy Managing Director DIN: 00382412

S.Vaikuntanathan Vice President (F&A) K. Jalandhar Reddy Executive Director & CFO DIN: 00434911

M.V.Venkata Rao Company Secretary

#### **KNR Constructions Limited**

## **Consolidated Statement of Changes In Equity**

for the year Ended March 31, 2017

#### A Equity Share Capital

Particulars	Number	Amount
As at April 01, 2015	28,123,460	2,812.35
Issue of equity shares	-	-
As at March 31, 2016	28,123,460	2,812.35
Issue of equity shares	-	-
As at March 31, 2017*	140,617,300	2,812.35

\*The company's Equity shares has been split on December 14, 2016 (record date) from face value of ₹ 10/- to ₹ 2/- each.

#### **B** Other Equity

Attributable to the shareholders of the Company Items of other **Reserves and Surplus** comprehen-Total sive income/ Non-Attributable (loss) Particulars controlling Total to the Exchange interests shareholders difference Other items of the Securities Capital Retained of Other General on Company Premium Reserve Reserves transaction Earnings Comprehen-Reserve sive Income & translation 11.91 Balance as at 1st, April, 2015 850.00 12,599.31 2,849.00 51.08 9,060.47 65,585.39 40,163.62 56,524.92 Profit for the year 11,213.01 11,213.01 (2.58) 11,210.43 Other comprehensive (29.15)(29.15)(29.15)income/(loss) for the year Dividends & Dividend tax paid (676.96) (676.96)(676.96)Exchange Differences 18.02 18.02 18.02 on translation of foreign operations Other items (984.17) (984.17) Balance as at March 31, 2016 850.00 12,599.31 2,849.00 69.10 50,699.67 (17.24) 67,049.84 8,073.72 75,123.56 850.00 Balance as at 1st, April, 2016 12.599.31 2.849.00 69.10 50.699.67 (17.24) 67.049.84 8,073.72 75,123.56 Profit for the year 11,489.82 11,489.82 (1614.84)9,874.98 Other comprehensive 48.04 48.04 48.04 income/(loss) for the year Dividends & Dividend tax paid Exchange Differences (7.42)(7.42)(7.42) on translation of foreign operations Balance as at March 31, 2017 850.00 12,599.31 2,849.00 61.68 62,189.49 30.80 78,580.28 6,458.88 89,039.16

See accompanying notes forming part of financial statements

As per our report of even date attached

For Sukumar Babu & Co., Chartered Accountants (Firm Regn. No. 004188S)

C.Sukumar Babu Partner

Membership No: 024293

Place : Hyderabad Date : 30-05-2017 For and on behalf of the Board

K.Narasimha Reddy Managing Director DIN: 00382412

S.Vaikuntanathan Vice President (F&A) K. Jalandhar Reddy Executive Director & CFO DIN: 00434911

M.V.Venkata Rao Company Secretary

(₹ In Lakhs)

# **Consolidated Cash Flow Statement** for the Year Ended March 31, 2017

			(₹ In Lakhs)
	Particulars	Year Ended March 31, 2017	Year Ended March 31, 2016
A)	Cash flow from Operating Activities		
	Profit before tax	10,573.17	9,020.78
	Adjustments for :		
	Depreciation and Amortisation expense	11,562.62	7,085.77
	Liabilities no longer required written back	(349.70)	(500.99)
	Bad debts/advaces written off	54.81	283.07
	(Gain)/Loss on disposal of property, plant and equipment	(454.72)	(268.74)
	(Gain) / Loss on Fair value of Financial instruments	(10.22)	1.95
	Provision for Impairment of investments	1,086.64	-
	Provision for Doubtful Advances and Other Receivables	200.00	(11.31)
	Dividend received on current investments	(14.90)	-
	Finance costs	7,266.89	5,688.53
	Interest Income	(539.07)	(1,572.14)
		18,802.35	10,706.14
	Operating profit before working capital changes	29,375.52	19,726.92
	Working capital adjustments:		
	(Increase)/Decrease in Trade and Other Receivables and prepayments	(9,571.54)	(9,011.31)
	(Increase)/Decrease in Inventories	(1,870.62)	(610.76)
	Increase/(Decrease) in Trade and other Payables	21,227.02	16,080.29
	Cash generated / (used in) from Operations	39,160.38	26,185.14
	Share of profit/(loss) of an associate and a joint venture	(797.57)	(331.47)
	Income Taxes (paid) / Refunds	(1,795.33)	(1,268.99)
	Net Cash Flows from / (used in) Operating Activities - (A)	36,567.48	24,584.68
B)	Cash Flow from Investing Activities		
	Proceeds from sale of property, plant and equipment	1,546.00	467.67
	Purchase of property, plant and equipment and Capital Work-in- Progress	(20,906.29)	(25,737.54)
	Purchase of investments	(4,114.99)	-
	Interest Received	445.80	1,575.79
	Bank Balances not considered as cash and cash equivalents	383.47	166.00
	Loans to Joint Venture Partners	(2,300.00)	173.91
	Foreign Exchange Translation	(7.42)	18.01
	Non Controlling Interest	-	(986.75)
	Dividend received on current investments	14.90	_

			(₹ In Lakhs)
	Particulars	Year Ended March 31, 2017	Year Ended March 31, 2016
	TDS on Interest Received	(24.51)	(76.12)
	Net cash flow from / (used in) investing Activities - (B)	(24,963.04)	(24,399.03)
<b>C)</b>	Cash flow from Financing Activities		
	Proceeds/(Repayment) from long term borrowings	5,765.74	5,066.14
	Repayment of borrowings	(10,291.11)	(3,937.71)
	Finance cost paid	(7,835.84)	(5,294.15)
	Grant Amount received	-	4,989.94
	Dividends paid and Dividend Tax Paid	-	(676.96)
	Net cash from / (used in) Financing Activities - ( C)	(12,361.21)	147.26
	Net increase (decrease) in cash and cash equivalents - (A+B+C)	(756.77)	332.91
	Cash & Cash Equivalents at the beginning of the year	3,279.35	2,946.44
	Cash &Cash Equivalents as at the end of the year (Refer note:1)	2,522.58	3,279.35
Not	te:		
1	Cash & Cash equivalents includes:		
	Cash in Hand	103.80	98.84
	Bank Balance -Current Account	2,418.78	3,180.51
2	The Cash flow statement is prepared in accordance with the Indirect Me Flow Statements and presents the cash flows by operating, investing and		
3	Previous year's figures have been regrouped, wherever necessary.		
4	Figures in brackets represent cash outflows.		

As per our report of even date attached

#### For Sukumar Babu & Co., Chartered Accountants

(Firm Regn. No. 004188S)

**C.Sukumar Babu** Partner Membership No: 024293

Place : Hyderabad Date : 30-05-2017

#### For and on behalf of the Board

K.Narasimha Reddy Managing Director DIN: 00382412

**S.Vaikuntanathan** Vice President (F&A) K. Jalandhar Reddy Executive Director & CFO DIN: 00434911

> M.V.Venkata Rao Company Secretary

#### 1) Corporate Information:

KNR Constructions Limited ('the Company') is a company domiciled in India with its registered office at C- 125, Anand Niketan, New Delhi. The Company has been incorporated under the provisions of Indian Companies Act in 1995. The shares of the Company are listed on the both the stock exchanges (BSE & NSE) in India in 2008 pursuant to the Public offer of equity shares The Company, its subsidiaries and Associates collectively referred to as the "Group" is engaged in the infrastructure sector and is undertaking Turn key EPC contracts and BOT projects on public-private partnership basis, group activities are primarily in the construction of roads, bridges, flyovers and irrigation projects.

#### 2) Significant Accounting Policies

#### 2.1 Statement of Compliance

These financial statements are the Consolidated financial statements of the Group prepared in accordance with Indian Accounting Standards ("Ind AS") as per the Rule 3 of Companies (Indian Accounting Standards) Rules, 2015 and Companies (Indian Accounting Standards) Rules, 2016 notified under the Companies Act, 2013, (the 'Act') and other relevant provisions of the Act.

The Group's consolidated financial statements up to and for the year ended March 31, 2016 were prepared in accordance with the Companies (Accounting Standards) Rules, 2006, notified under the Act and other relevant provisions of the Act.

As these are the Group's first consolidated financial statements prepared in accordance with Indian Accounting Standards (Ind AS), Ind AS 101, First-time Adoption of Indian Accounting Standards has been applied. An explanation of how the transition to Ind AS has affected the previously reported financial position, financial performance and cash flows of the Company is provided in Note 46.

#### 2.2 Basis of Preparation & Presentation

These consolidated financial statements are prepared in accordance with Indian Accounting Standards (Ind AS) under the historical cost convention on the accrual basis except for certain financial instruments which are measured at fair values, the provisions of the Companies Act, 2013 ('Act') (to the extent notified) and guidelines issued by the Securities and Exchange Board of India (SEBI). The Ind AS are prescribed under Section 133 of the Act read with Rule 3 of the Companies (Indian Accounting Standards) Rules, 2015 and Companies (Indian Accounting Standards) Amendment Rules, 2016.

#### 2.3 Basis of Consolidation

The consolidated financial statements have been prepared on the following basis:

#### i) Subsidiaries

The consolidated financial statements comprise the financial statements of the Holding Company and its subsidiaries as disclosed in Note 40. Subsidiaries are consolidated from the date control commences until the date control ceases. Subsidiaries are consolidated on a line-by-line basis by adding together the book values of like items of assets, liabilities, income and expenses, after fully eliminating intra-group balances, intra-group transactions and resulting unrealized profits or losses on intra-group transactions as per Indian Accounting Standard 110.

#### ii) Associates

Associates are entities over which the Group has significant influence but not control. Investments in associates are accounted for using the equity method of accounting. The investment is initially recognized at cost, and the carrying amount is increased or decreased to recognize the investor's share of the profit or loss of the investee after the acquisition date.

#### iii) Joint arrangements

Under Ind AS 111 Joint Arrangements, investments in joint arrangements are classified as either joint operations or joint ventures; the classification depends on the contractual rights and obligations of each investor, rather than the legal

structure of the joint arrangement.

For joint operations, the group recognizes its direct right to the assets, liabilities, contingent liabilities, revenues and expenses of joint operations and its share of any jointly held or incurred assets, liabilities, revenues and expenses. These have been incorporated in the financial statements under the appropriate headings

For joint venture, A Joint Venture is a joint arrangement whereby the parties that have joint control of the arrangement, have rights to the net assets of the joint arrangement. Investments in Joint Venture are accounted for using the equity method after initially recognised at cost.

- iv) The financial statements of the Subsidiaries, Associates and the Joint ventures used in the consolidation are drawn up to the same reporting date as that of the Holding Company, i.e. March 31, 2017.
- Non-controlling interests in the net assets of the consolidated subsidiaries is identified and presented in consolidated balance sheet under the Total Equity.
- vi) Non-controlling interests in the net assets of consolidated subsidiaries consists of:
  - The amount of equity attributable to Non-controlling holders at the date on which investment in a subsidiary is made; and
  - b) The Non-controlling holders share of movements in the equity since the date the parent subsidiary relationship came into existence.
- vii) The consolidated financial statements are prepared to the extent possible using uniform accounting policies for like transactions and other events in similar circumstances and are presented to extent possible, in the same manner as the Company's separate financial statements. The Subsidiaries and Associate Companies are considered for consolidated financial statements are given in Note 43.

# 2.4 Changes in the Group's ownership interest in existing subsidiaries

Changes in the Group's ownership interests in subsidiaries that do not result in the Group losing control over the subsidiaries are accounted for as equity transactions. The carrying amounts of the Group's interest and the non-controlling interests are adjusted to reflect the changes in their relative interests in the subsidiaries. Any difference between the amount by which the non-controlling interests are adjusted and the fair value of the consideration paid or received is recognised directly in equity and attributed to shareholders of the Group.

When the Group loses control of a subsidiary, a gain or loss is recognised in profit or loss and is calculated as the difference between (i) the aggregate of the fair value of the consideration received and (ii) the previous carrying amount of the assets (including goodwill), and liabilities of the subsidiary and any non-controlling interest. All amounts previously recognised in other comprehensive income in relation to that subsidiary are accounted for as if the Group had directly disposed of the related assets or liabilities of the subsidiary (i.e. reclassified to profit or loss or transferred to another category of equity as specified/ permitted by applicable Ind AS). The fair value of any investment retained in the former subsidiary at the date when control is lost is regarded as the fair value on initial recognition for subsequent accounting under Ind AS 109, or when applicable, the cost on initial recognition of an investment in an associate or a joint venture.

#### 2.5 Current and Non-Current classification

The group has classified all its assets and liabilities as current or non-current, wherever applicable, as per the operating cycle of the group as per Schedule III to the Act. Operating cycle for the business activities of the group covers the duration of the project/ contract/ service including the defect liability period,

wherever applicable, and extends up to the realization of receivables (including retention monies) within the credit period normally applicable to the respective project.

#### 2.6 Fair Value Measurement

The group measures certain financial instruments, such as derivatives and other items in its financial statements at fair value at each balance sheet date.

All assets and liabilities for which fair value is measured or disclosed in the financial statements are categorized within fair value hierarchy based on the low-level of input that is significant to the fair value measurement as a whole:

Level 1 – Quoted prices (unadjusted) in active markets for identical assets and liabilities.

Level 2 – Inputs other than quoted prices included within level 1 that are observable for the asset or liability, either directly (i.e. as prices) or indirectly (observable input).

Level 3 – Inputs for the assets and liabilities that are not based on observable market data (unobservable inputs).

When measuring the fair value of an asset or a liability, the group uses observable market data as far as possible. If the inputs used to measure the fair value of an asset or a liability fall into different levels of the fair value hierarchy, then the fair value measurement is categorized in its entirety in the same level of the fair value hierarchy as the lowest level input that is significant to the entire measurement.

The Group recognizes transfers between levels of the fair value hierarchy at the end of the reporting period during which the change has occurred.

#### 2.7 Property, plant and equipment (PPE)

Items of property, plant and equipment are measured at cost, which includes capitalized borrowing costs, less accumulated depreciation and accumulated impairment losses, if any Cost of an item of property, plant and equipment comprises its purchase price, including import duties and non-refundable purchase taxes, after deducting trade discounts and rebates, any directly attributable cost of bringing the item to its working condition for its intended use and estimated costs of dismantling and removing the item and restoring the site on which it is located.

The cost of a self-constructed item of property, plant and equipment comprises the cost of materials and direct labor, any other costs directly attributable to bringing the item to working condition for its intended use, and estimated costs of dismantling and removing the item and restoring the site on which it is located.

If significant parts of an item of property, plant and equipment have different useful lives, then they are accounted for as separate items (major components) of property, plant and equipment.

Any gain or loss on disposal of an item of property, plant and equipment is recognized in profit or loss.

Subsequent expenditure is capitalized only if it is probable that the future economic benefits associated with the expenditure will flow to the Group.

Depreciation is calculated on cost of items of property, plant and equipment in the manner and as per the useful life prescribed under Schedule-II to the Act except the below mentioned assets, and is generally recognized in the statement of profit and loss. Depreciation on additions (disposals) is provided on a pro-rata basis i.e. from (up to) the date on which asset is ready for use (disposed of).

Depreciation method, useful lives and residual values are reviewed at each financial year-end and adjusted if appropriate.

For the Assets costing up to ₹ 5,000 are depreciated fully in the year of purchase.

The following asset category has useful life different from the life specified in Schedule II of the Companies Act, 2013 based on the management's assessment

S. No.	Description	Useful life given as per Companies Act 2013	Company's estimated useful life
1.	Buildings		
	- RCC structure	60 years	60 years
	- Temporary structure	3 Years	3 Years
2.	Plant and Machinery		
	- Concreting, crushing, piling equipment's and road making equipment's	12 Years	7 Years *
	Heavy Lift equipment's		
	- Cranes < 100 tons	15 Years	7 Years *
	- Earth-moving equipment's	9 Years	7 Years *
	- Construction Accessories	12 Years	3 Years **
	- Others including Material Handling / Pipeline / Welding Equipment's	12 Years	7 Years *
3.	Furniture and fittings	10 Years	10 Years
4.	Motor Vehicles		
	- Motor cycles, Scooters and other mopeds	10 Years	10 Years
	- Motor buses, motor lorries, motor cars and motor taxies	8 Years	8 Years
5	Office equipment's	5 Years	5 Years
6.	Computers and data processing units		
	- Servers and networks	6 Years	6 Years
	- End user devices, such as, desktops, laptop etc.,	3 Years	3 Years
	Intangible Assets		
	- Computer Software's	As per accounting standard	3 Years
7.	Laboratory equipment's	10 years	7 years *

\* The Company estimated life of the asset as 7 years.

\*\* The Company estimated life of the asset as 3 years as the assets have been used for more number of times / shifts as compared to the other ones.

Where cost of a part of the asset ("asset component") is significant to total cost of the asset and useful life of that part is different from the useful life of the remaining asset, useful life of that significant part is determined separately and such asset component is depreciated over its separate useful life.

Gains or losses arising from the retirement or disposal of property, plant and equipment are determined as the difference between the estimated net disposal proceeds and the carrying amount of the asset and are recognised in the income statement on the date of retirement or disposal.

#### 2.8 Capital Work-in-progress

Capital work-in-progress are carried at cost, comprising direct cost, related incidental expenses and attributable borrowing cost less refundable taxes.

#### 2.9 Intangible Asset under Service Concession Arrangements (SCA)

The Group recognizes an intangible asset arising from a service concession arrangement to the extent it has a right to charge for use of the concession infrastructure. The fair value, at the time of initial recognition of such an intangible asset received as consideration for providing construction or upgrade services in a service concession arrangement, is regarded to be its cost. Subsequent to initial recognition the intangible asset is measured at cost. less any accumulated amortization and accumulated impairment losses.

Subsequent expenditure is capitalized only when it increases the future economic benefits embodied in the specific asset to which it relates.

The Group has followed life based amortization for intangible assets which are recognized under service concession arrangements, over the balance concession period.

#### Government grants – Viability Gap Funding (VGF)

Any VGF in the form of equity support in connection with project construction is accounted as a receivable and is adjusted to the extent of actual receipt.

#### Accounting for negative grants

The Group is required to make payments to the authority during the period of SCA which is called negative grant as per appendix to Ind-As 11, and the payment is in the form of fixed payment (annual throughout the SCA) and the Group has recognized as a liability with a present value of annual payments payable during the SCA. And the same was capitalized to the intangible assets.

#### 2.10 Investment Property

Investment properties are properties held to earn rentals and/or for capital appreciation (including property under construction for such purposes). Investment properties are measured initially at cost, including transaction costs. Subsequent to initial recognition, investment properties are measured in accordance with the Ind AS 16's requirement for cost model.

An investment property is derecognized upon disposal or when the investment property is permanently withdrawn from use and no further economic benefits expected from disposal. Any gain or loss arising on derecognition of the property is included in profit or loss in the period in which the property is derecognized.

#### 2.11 Other Intangible Assets

Other Intangible assets are stated at original cost net of tax/duty credits availed. if any, less accumulated amortization and cumulative impairment. Intangible assets are recognised when it is probable that the future economic benefits that are attributable to the asset will flow to the enterprise and the cost of the asset can be measured reliably. Pre-operative expenses including administrative and other general overhead expenses that are specifically attributable to acquisition of intangible assets are allocated and capitalized as a part of the cost of the intangible assets. Intangible assets are amortized over their useful life.

Asset	Useful life
Computer Software	3 years

# 2.12 Investment in Associates and Joint Ventures and Mutual Funds

Investments in mutual funds are carried at fair value through profit and loss.

Investments are classified as 'held for sale' when all of the following criterias are met:

- (i) decision has been made to sell,
- (ii) the assets are available for immediate sale in its present condition,
- (iii) the assets are being actively marketed and

(iv) Sale has been agreed or is expected to be concluded within 12 months of the Balance Sheet date.

Subsequently, such investments classified as held for sale are measured at the lower of its carrying value and fair value less impairment.

Investments in joint venture are recognised at cost with adjustment to respective share of profit/loss.

#### 2.13 Inventories

Raw Materials, construction materials and stores & spares are valued at weighted average cost or net realizable value whichever is less. Cost includes all charges in bringing the materials to the place of usage, excluding refundable duties and taxes.

#### 2.14 Financial Instruments

i. Classification and subsequent measurement

#### **Financial assets**

Financial asset is

- Cash / Equity Instrument of another Entity,
- Contractual right to
  - a) receive Cash / another Financial Asset from another Entity, or
  - b) exchange Financial Assets or Financial Liabilities with another Entity under conditions that are potentially favourable to the Entity.

On initial recognition, a financial asset is classified as measured at

- Amortized cost;
- FVTOCI debt investment;
- FVTOCI equity investment; or
- FVTPL

Financial assets are not reclassified subsequent to their initial recognition, except if and in the period the Group changes its business model for managing financial assets. A financial asset is measured at amortized cost if it meets both of the following conditions and is not designated as at FVTPL:

- the asset is held within a business model whose objective is to hold assets to collect contractual cash flows; and
- The contractual terms of the financial asset give rise on specified dates to cash flows that are solely payments of principal and interest on the principal amount outstanding.

A debt investment is measured at FVTOCI if it meets both of the following conditions and is not designated as at FVTPL:

- the asset is held within a business model whose objective is achieved by both collecting contractual cash flows and selling financial assets; and
- The contractual terms of the financial asset give rise on specified dates to cash flows that are solely payments of principal and interest on the principal amount outstanding.

All financial assets not classified as measured at amortized cost or FVTOCI as described above are measured at FVTPL. This includes all derivative financial assets. On initial recognition, the Group may irrevocably designate a financial asset that otherwise meets the requirements to be measured at amortized cost or at FVTOCI or at FVTPL if doing so eliminates or significantly reduces an accounting mismatch that would otherwise arise.

#### **Financial liabilities**

Financial liability is Contractual Obligation to

- deliver Cash or another Financial Asset to another Entity, or
- exchange Financial Assets or Financial Liabilities with another Entity under conditions that are potentially unfavourable to the Entity

Financial liabilities are classified as measured at amortized cost or FVTPL. A financial liability is classified as at FVTPL if it is classified as held for trading, or

it is a derivative or it is designated as such on initial recognition. Financial liabilities at FVTPL are measured at fair value and net gains and losses, including any interest expense, are recognized in profit or loss. Other financial liabilities are subsequently measured at amortized cost using the effective interest method. Interest expense and foreign exchange gains and losses are recognized in profit or loss. Any gain or loss on de-recognition is also recognized in profit or loss.

#### ii. De-recognition

#### Financial assets

The Group derecognizes a financial asset when the contractual rights to the cash flows from the financial asset expire, or it transfers the rights to receive the contractual cash flows in a transaction in which substantially all of the risks and rewards of ownership of the financial asset are transferred or in which the Group neither transfers nor retains substantially all of the risks and rewards of ownership and does not retain control of the financial asset.

#### **Financial liabilities**

The Group derecognizes a financial liability when its contractual obligations are discharged or cancelled, or expire.

The Group also derecognizes a financial liability when its terms are modified and the cash flows under the modified terms are substantially different. In this case, a new financial liability based on the modified terms is recognized at fair value. The difference between the carrying amount of the financial liability extinguished and the new financial liability with modified terms is recognized in profit or loss.

#### iii. Impairment

#### Impairment of financial assets

In accordance with Ind AS 109, the Group applies Expected Credit Loss (ECL) model for measurement and recognition of impairment loss on the following financial assets and credit risk exposure:

Financial assets that are measured

at amortized cost

• Trade receivables

The Group follows 'simplified approach' for recognition of impairment loss allowance on trade receivables which do not contain a significant financing component. The application of simplified approach does not require the Group to track changes in credit risk. Rather, it recognizes impairment loss allowance based on lifetime ECLs at each reporting date, right from its initial recognition

Expected credit losses are a probability weighted estimate of credit losses. Credit losses are measured as the present value of all cash shortfalls (i.e. the difference between the cash flows due to the Group in accordance with the contract and the cash flows that the Group expects to receive).

#### Impairment of non-financial assets

The Group's non-financial assets, other than deferred tax assets are reviewed at each reporting date to determine whether there is any indication of impairment. If any such indication exists, then the asset's recoverable amount is estimated.

For impairment testing, assets that do not generate independent cash inflows are grouped together into cash-generating units (CGUs). Each CGU represents the smallest group of assets that generates cash inflows that are largely independent of the cash inflows of other assets or CGUs.

The recoverable amount of a CGU (or an individual asset) is the higher of its value in use and its fair value less costs to sell. Value in use is based on the estimated future cash flows, discounted to their present value using a pre-tax discount rate that reflects current market assessments of the time value of money and the risks specific to the CGU (or the asset).

An impairment loss is recognized, if the carrying amount of an asset or CGU exceeds its estimated recoverable amount. Impairment losses are recognized in the statement of profit and loss. Impairment loss recognized in respect of a CGU is

allocated first to reduce the carrying amount of any goodwill allocated to the CGU, and then to reduce the carrying amounts of the other assets of the CGU (or group of CGUs) on a pro rata basis.

#### 2.15 Cash and cash equivalents

Cash and bank balances also include fixed deposits, margin money deposits, earmarked balances with banks and other bank balances which have restrictions on repatriation. Short term and liquid investments being not free from more than insignificant risk of change in value, are not included as part of cash and cash equivalents.

#### 2.16 **Provisions**

Provisions are recognised only when:

- An entity has a present obligation (legal or constructive) as a result of a past event
- b) It is probable that an outflow of resources embodying economic benefits will be required to settle the obligation; and
- c) A reliable estimate can be made of the amount of the obligation.

Reimbursement expected in respect of expenditure required to settle a provision is recognised only when it is virtually certain that the reimbursement will be received.

Provisions are measured at the present value of management's best estimate of the expenditure required to settle the present obligation at the end of the reporting period. The discount rate used to determine the present value is a pretax rate that reflects current market assessments of the time value of money and the risks specific to the liability. The increase in the provision due to the passage of time is recognised as interest expense.

# 2.17 Contingent liability, Contingent Assets and Commitments

Contingent liability is disclosed in case of

a) A present obligation arising from past events, when it is not probable

that an outflow of resources will be required to settle the obligation

b) A present obligation arising from past events, when no reliable estimate is possible.

Contingent assets are disclosed where an inflow of economic benefits is probable.

Commitments are future liabilities for contractual expenditure. Commitments are classified and disclosed as follows:

- a) Estimated amount of contracts remaining to be executed on capital account and not provided for
- b) Other non-cancellable commitments, if any, to the extent they are considered material and relevant in the opinion of management.
- c) Other commitments related to sales/procurements made in the normal course of business are not disclosed to avoid excessive details.

Contingent liabilities, Contingent assets and Commitments are reviewed at each Balance Sheet date.

#### 2.18 Revenue Recognition

#### Accounting for Construction contracts

The Group follows the percentage completion method, based on the proportion that contract cost incurred as on reporting date to the total estimated contract cost including escalations/ variations as per Ind AS 11, Construction Contracts.

An expected loss on the construction contract shall be recognised as an expense immediately in accordance with Ind AS – 11.

#### Accounting for Claims

Claims are accounted as income in the period of receipt of arbitration award or acceptance by client or evidence of acceptance received. Interest awarded, being in the nature of additional compensation under the terms of the contract, is accounted as other income on receipt of favourable arbitration award

#### Service concession arrangements (SCA)

Revenue related to construction or upgrade services provided under a service concession arrangement is recognized based on the stage of completion of the work performed, consistent with the Group's accounting policy on recognizing revenue on construction contacts, and the toll revenue is recognized as and when the amount is due and recovery is certain.

#### **Other Income**

**Interest income:** Finance income is accrued on a time proportion basis, by reference to the principal outstanding and the applicable Effective interest rate (EIR). Other income is accounted for on accrual basis. Where the receipt of income is uncertain, it is accounted for on receipt basis

**Dividend income:** Dividends are recognised in profit or loss only when the right to receive payment is established, it is probable that the economic benefits associated with the dividend will flow to the Group, and the amount of the dividend can be measured reliably.

**Other Items of Income:** Other items of income are accounted as and when the right to receive arises and it is probable that the economic benefits will flow to the Group and the amount of income can be measured reliably

#### 2.19 Employee Benefits

#### a) Short term employee benefits:

All employee benefits falling due wholly within twelve months of rendering the service are classified as short-term employee benefits. The benefits like salaries, wages, and short term compensated absences etc. Expenses on non-accumulating compensated absences are recognised in the period in which the absences occur.

#### b) Post-employment benefits:

i. Defined contribution plans: The state governed provident fund scheme, employee state insurance scheme and employee pension scheme are defined contribution plans. The contribution paid/ payable under the schemes is recognised during the period in which the employee renders the related service.

ii. Defined benefit plans: The employees' group gratuity fund schemes are managed by Life Insurance Corporation of India (L.I.C), and post-retirement provident fund scheme are the Group's defined benefit plans. The present value of the obligation under such defined benefit plans is determined based on actuarial valuation using the Projected Unit Credit Method.

> The obligation is measured at the present value of the estimated future cash flows. The discount rate used for determining the present value of the obligation under defined benefit plans, is based on the market yield on government securities of a maturity period equivalent to the weighted average maturity profile of the related obligations at the Balance Sheet date.

> Re measurement, comprising actuarial gains and losses, the return on plan assets (excluding net interest) and any change in the effect of asset ceiling (wherever applicable) are recognised in other comprehensive income and is reflected immediately in retained earnings and is not reclassified to profit and loss.

The net interest cost is calculated by applying the discount rate to the net balance of the defined benefit obligation and the fair value of plan assets. This cost is included in employee benefit expense in the statement of

profit and loss.

In case of funded plans, the fair value of the plan assets is reduced from the gross obligation under the defined benefit plans to recognize the obligation on a net basis.

Gains or losses on the curtailment or settlement of any defined benefit plan are recognised when the curtailment or settlement occurs. Past service cost is recognised as expense at the earlier of the plan amendment or curtailment and when the Group recognizes related restructuring costs or termination benefits.

#### 2.20 Taxes on Income

Income tax comprises of current and deferred tax. It is recognized in profit or loss except to the extent that it relates to an item recognized directly in equity or in other comprehensive income.

i. Current tax

Current tax comprises the expected tax payable or receivable on the taxable income or loss for the year and any adjustment to the tax payable or receivable in respect of previous years. The amount of current tax reflects the best estimate of the tax amount expected to be paid or received after considering the uncertainty, if any, related to income taxes. It is measured using tax rates (and tax laws) enacted or substantively enacted by the reporting date.

Current tax assets and current tax liabilities are offset only if there is a legally enforceable right to set off the recognised amounts, and it is intended to realize the asset and settle the liability on a net basis or simultaneously.

#### ii. Deferred tax

Deferred tax is recognised on temporary differences between

the carrying amounts of assets and liabilities in the consolidated financial statements and the corresponding tax bases used in the computation of taxable profit. Deferred tax liabilities are generally recognised for all taxable temporary differences. Deferred tax assets are generally recognised for all deductible temporary differences to the extent that it is probable that taxable profits will be available against which those deductible temporary differences can be utilized. Such deferred tax assets and liabilities are not recognised if the temporary differences arise from the initial recognition (other than in a business combination) of assets and liabilities in a transaction that affects neither the taxable profit nor the accounting profit. In addition, deferred tax liabilities are not recognised if the temporary difference arises from the initial recognition of goodwill.

The carrying amount of deferred tax assets is reviewed at the end of each reporting period and reduced to the extent that it is no longer probable that sufficient taxable profits will be available to allow all or part of the asset to be recovered. Deferred tax assets and liabilities are measured at the tax rates that are expected to apply in the period in which the liability is settled or the asset realised, based on tax rates (and tax laws) that have been enacted or substantively enacted by the end of the reporting period.

#### iii. Minimum Alternate Tax (MAT)

Minimum Alternative Tax ("MAT") under the provisions of the Incometax Act, 1961 is recognised as current tax in the statement of profit and loss. The credit available under the Act in respect of MAT paid is recognised as an asset only when and to the extent there is convincing evidence that the Group will pay normal income tax during the

period for which the MAT credit can be carried forward for set-off against the normal tax liability. MAT credit recognised as an asset is reviewed at each balance sheet date and written down to the extent the aforesaid convincing evidence no longer exists.

#### 2.21 Leases

Leases in which a substantial portion of risks and rewards of ownership are retained by the lessor are classified as operating leases. Payments and receipts under such leases are recognised to the Statement of Profit and loss on a straightline basis over the term of the lease unless the lease payments to the lessor are structured to increase in line with expected general inflation to compensate for the lessor's expected inflationary cost increase, in which case the same are recognised as an expense in line with the contractual term.

#### 2.22 Foreign Currencies

Foreign Currency transaction and translation expenditure

- a) The Functional Currency of the Group is Indian Rupees(INR), and these financial statements are presented in Indian rupees(Lakhs)
- Foreign Currency transactions are recorded on initial recognition in the reporting currency, using the exchange rate on the date of the transaction.
- c) At each Balance Sheet date, foreign currency monetary items are reported using the closing rate or at amount likely to be realized from or required to disburse. Exchange differences that arise on settlement of Long Term monetary items or on reporting of Long Term Monetary items at each Balance sheet date, at the closing rate are charged to Statement of Profit and loss.

#### 2.23 Cash flow statement

The Consolidated Cash flow statement is prepared in accordance with Ind AS 7 by using indirect method by segregating as cash flows from operating, investing and financing activities. Under the Cash flow from operating activities, the net profit is adjusted for the effects of Non-cash items, Changes in working capital and other items for which the cash effects are investing or financing cash flows.

Cash and cash equivalents (including bank balances) are reflected as such in the Cash Flow Statement. Those amounts which are not considered in cash and cash equivalents as on the date of Balance Sheet are included in investing activities.

Cash comprises cash on hand and demand deposits with banks. Cash equivalents are short-term balances (with an original maturity of three months or less from the date of acquisition).

#### 2.24 Dividend to equity shareholders

Dividend to equity shareholders is recognised as a liability and deducted from shareholders equity, in period in which the dividends are approved by the equity shareholders in general meeting.

#### 2.25 Earnings per share

#### a) Earnings per share

Basic earnings per share is calculated by dividing:

- the profit attributable to owners of the Group
- by the weighted average number of equity shares outstanding during the financial year, adjusted for bonus elements in equity shares issued during the year and excluding treasury share.

#### b) Diluted earnings per share

Diluted earnings per share adjusts the figures used in the determination of basic earnings per share to take into account:

- the after income tax effect of interest and other financing costs associated with dilutive potential equity shares, and
- The weighted average number of additional equity shares that

would have been outstanding assuming the conversion of all dilutive potential equity shares.

#### 2.26 Borrowing Costs

Borrowing costs include interest expense calculated using the effective interest method. Borrowing costs that are attributable to the acquisition, construction or production of a qualifying asset are capitalized as part of cost of such asset till such time the asset is ready for its intended use or sale. A qualifying asset is an asset that necessarily requires a substantial period of time to get ready for its intended use or sale. All other borrowing costs are recognised in profit or loss in the period in which they are incurred.

#### 2.27 Exceptional Items

Exceptional Items represents the nature of transactions which are not in recurring nature during the ordinary course of business but lead to increase / decrease in profit / loss for the year.

#### 2.28 Key accounting estimates and judgements

The preparation of these consolidated financial statements in conformity with Ind AS requires the management to make estimates and assumptions considered in the reported amounts of assets, liabilities (including contingent liabilities), income and expenses. The Management believes that the estimates used in preparation of the financial statements are prudent and reasonable. Actual results could differ due to these estimates and the differences between the actual results and the estimates are recognized in the periods in which the results are known / materialize. Estimates include the property plant and equipment, inventory, future obligations in respect of retirement benefit plans, provisions, fair value measurement and taxes etc.

#### a) Revenue Recognition

The Group follows the percentage completion method, based on the proportion that contract cost incurred as on reporting date to the total estimated contract cost including escalations/variations. this method is followed when reasonably dependable estimates of costs applicable to various elements of the contract can be made. Key factors that are reviewed in estimating the future costs to complete include estimates of future labor costs and productivity efficiencies. Because the financial reporting of these contracts depends on estimates that are assessed continually during the term of these contracts, recognized revenue and profit are subject to revisions as the contract progresses to completion. When estimates indicate that a loss will be incurred, the loss is provided for in the period in which the loss becomes probable.

#### b) Property, plant and equipment

The Group reviews the estimated useful lives of property plant and equipment at the end of each reporting period. During the current year, there has been no change in life considered for the assets.

# c) Fair value measurement of financial instruments

When the fair values of financials assets and financial liabilities recorded in the Balance Sheet cannot be measured based on quoted prices in active markets, their fair value is measured using valuation techniques, including the discounted cash flow model, which involve various judgements and assumptions.

#### d) **Provision for employee benefits**

The Group uses actuarial assumptions to determine the obligations for employee benefits at each reporting period. These assumptions include the discount rate, expected long-term rate of return on plan assets, rate of increase in compensation levels and mortality rates.

#### e) Income Taxes

Significant judgments are required in determining the provision for income taxes, including the amount expected to be paid/ recovered for uncertain tax positions.

# f) Estimation of net realisable value of inventories

In estimating the net realisable value of Inventories the Group makes an estimate of future selling prices and costs necessary to make the sale

# 2.29 New standards and interpretations not yet adopted

Standards) (Amendments) Rules, 2017, notifying amendments to Ind AS 7, 'Statement of cash flows', The amendments are applicable to the Group from April 1, 2017.

#### Amendment to Ind AS 7:

The amendment to Ind AS 7 requires the entities to provide disclosures that enable users of financial statements to evaluate changes in liabilities arising from financing activities, including both changes arising from cash flows and noncash changes, suggesting inclusion of a reconciliation between the opening and closing balances in the balance sheet for liabilities arising from financing activities, to meet the disclosure requirement. The effect on the financial statements is being evaluated by the Group

### 3 **Property, Plant and Equipment**

	As at March 31, 2017	As at March 31, 2016	As at April 01, 2015
Land - Free Hold *	902.73	758.21	434.33
Buildings	1,452.08	1,451.58	1,438.65
Plant and Equipment	23,079.32	15,181.52	14,052.98
Furniture and Fixtures	76.40	81.20	93.24
Vehicles	711.62	535.84	478.39
Office equipment	67.60	37.59	40.49
Computers & Accessories	19.12	20.43	19.03
	26,308.87	18,066.37	16,557.11

(₹ in Lakhs)

(₹ in Lakhs)

	Land - Free Hold*	Build- ings	Plant and Equipment	Furniture and Fixtures	Vehicles	Office equipment	Computers & Accessories	Total
Cost / Deemed cost								
As at April 01, 2015	434.33	1,954.60	45,127.06	259.91	1,159.06	145.05	118.77	49,198.78
Additions	323.88	131.25	5,177.42	18.08	274.57	25.01	18.06	5,968.27
Disposals/ adjustments	-	-	(2,882.63)	(26.79)	(80.92)	(42.92)	(29.18)	(3,062.44)
As at March 31, 2016	758.21	2,085.85	47,421.85	251.20	1,352.71	127.14	107.65	52,104.61
Depreciation								
As at April 01, 2015	-	515.95	31,074.08	166.67	680.67	104.56	99.74	32,641.67
Charge for the period #	-	118.32	3,875.88	28.33	196.77	24.74	16.03	4,260.07
Disposals/ adjustments	-	-	(2,709.63)	(25.00)	(60.57)	(39.75)	(28.55)	(2,863.50)
As at March 31, 2016	-	634.27	32,240.33	170.00	816.87	89.55	87.22	34,038.24
Net block								
As at March 31, 2016	758.21	1,451.58	15,181.52	81.20	535.84	37.59	20.43	18,066.37
As at April 01, 2015	434.33	1,438.65	14,052.98	93.24	478.39	40.49	19.03	16,557.11

# Includes ₹ 0.31 Lakhs of depreciation pertaining to one of the subsidiary, which has been capitalised.

(₹ in Lakhs)

	Land - Free Hold*	Buildings	Plant and Equipment	Furniture and Fixtures	Vehicles	Office equipment	Computers & Accessories	Total
Cost/deemed cost								
As at April 01, 2016	758.21	2,085.85	47,421.85	251.20	1,352.71	127.14	107.65	52,104.61
Additions	297.12	195.15	14,045.06	20.47	440.36	51.12	15.50	15,064.78
Disposals/ adjustments	(152.60)	-	(2,224.14)	-	(199.16)	(2.13)	(10.21)	(2,588.24)
As at March 31, 2017	902.73	2,281.00	59,242.77	271.67	1,593.91	176.13	112.94	64,581.15
Depreciation								
As at April 01, 2016	-	634.27	32,240.33	170.00	816.87	89.55	87.22	34,038.24
Charge for the period **	-	194.65	5,944.26	25.27	218.40	21.00	16.74	6,420.32
Disposals/ adjustments	-	-	(2,021.14)	-	(152.98)	(2.02)	(10.14)	(2,186.28)
As at March 31, 2017	-	828.92	36,163.45	195.27	882.29	108.53	93.82	38,272.28
Net block								
As at March 31, 2017	902.73	1,452.08	23,079.32	76.40	711.62	67.60	19.12	26,308.87
As at March 31, 2016	758.21	1,451.58	15,181.52	81.20	535.84	37.59	20.43	18,066.37

\*\* Includes depreciation of ₹ 7.06 Lakhs (PY Nil) related to machineries used for CSR activities, hence transferred to CSR expenses.

Note: Refer note 17 for details of assets pledged.

3.1 Capital work-in-progress			(₹ in Lakhs)
	As at March 31, 2017	As at March 31, 2016	As at April 01, 2015
Capital work-in-progress	266.25	710.65	383.44
	266.25	710.65	383.44

Particulars	Amount
Cost or deemed cost	
As at April 01, 2015	383.44
Additions	330.75
Disposal/capitalized	-
As at March 31, 2016	714.19
Depreciation	
As at April 01, 2015	-
Charge for the period	3.54
Disposal/adjusted	-
As at March 31, 2016	3.54
Net block	
As at March 31, 2016	710.65
As at April 01, 2015	383.44
Cost or deemed cost	
As at April 01, 2016	714.19
Additions	-
Disposal/capitalized	(440.86)
As at March 31, 2017	273.33
Depreciation	
As at April 01, 2016	3.54
Charge for the period	3.54
Disposal/adjusted	-
As at March 31, 2017	7.08
Net block	
As at March 31, 2017	266.25
As at March 31, 2016	710.65

3.2 Investment Property			(₹ in Lakhs)
	As at March 31, 2017	As at March 31, 2016	As at April 01, 2015
Investment Property *	6,445.41	7,063.94	6,934.44
	6,445.41	7,063.94	6,934.44

\*Land and investment property includes ₹ 660.64 lakhs (P.Y ₹ 841.90 lakhs) held in the name of Directors, relatives of Directors for and on behalf of the Company.

Note: Refer note 17 for details of assets pledged.

	(₹ in Lakhs)
Particulars	Amount
Cost/deemed cost	
As at April 01, 2015	6,934.44
Additions	129.50
Disposals	-
As at March 31, 2016	7,063.94
Depreciation	
As at April 01, 2015	
Charge for the period	-
As at March 31, 2016	-
Net block	
As at March 31, 2016	7,063.94
As at April 01, 2015	6,934.44
Cost/deemed cost	
As at April 01, 2016	7,063.94
Additions	70.79
Disposals	(689.32)
As at March 31, 2017	6,445.41
Depreciation	
As at April 01, 2016	-
Charge for the period	-
As at March 31, 2017	_
Net block	
As at March 31, 2017	6,445.41
As at March 31, 2016	7,063.94

#### Fair Value of Investment Property

Details and fair value of the investment property as on March 31, 2017 and March 31, 2016 and April 01, 2015 is given below (₹ in Lakhs)

	Fair value Hierarchy	As at March 31, 2017	As at March 31, 2016	As at April 01, 2015
Investment Property	Level 3	11,329.67	11,689.23	10,950.25
		11,329.67	11,689.23	10,950.25

The Company has no restrictions on the realisability of its investment properties and no contractual obligations to purchase, construct or develop investment properties or for repairs, maintenance and enhancements.

#### 3.3 Other Intangible assets

0			· · · · ·
	As at March 31, 2017	As at March 31, 2016	As at April 01, 2015
Computer Software	1.76	3.45	0.70
Carriage way	90,088.33	55,709.22	-
Intangible assets under development	8,859.73	42,160.79	88,794.58
Total	98,949.82	97,873.46	88,795.28

	Computer software	Carriage way	Intangible assets under development	Total
Cost or deemed cost				
As at April 01, 2015	12.70	-	88,794.58	88,807.28
Additions	4.26	58,530.16	11,896.37	70,430.79
Disposals/adjustments	(6.85)	-	(58,530.16)	(58,537.01)
As at March 31, 2016	10.11	58,530.16	42,160.79	100,701.06
Depreciation				
As at April 01, 2015	12.00	-	-	12.00
Charge for the period	1.52	2,820.94	-	2,822.46
Disposals/adjustments	(6.86)	-	-	(6.86)
As at March 31, 2016	6.66	2,820.94	-	2,827.60
Net block				
As at March 31, 2016	3.45	55,709.22	42,160.79	97,873.46
As at April 01, 2015	0.70	-	88,794.58	88,795.28

10,930.23

	Computer software	Carriage way	Intangible assets under development	Total
Cost/deemed cost				
As at April 01, 2016	10.11	58,530.16	42,160.79	100,701.06
Additions	0.71	39,522.53	6,221.46	45,744.70
Disposals/adjustments	-	-	(39,522.52)	(39,522.52)
As at March 31, 2017	10.82	98,052.69	8,859.73	106,923.24
Depreciation				
As at April 01, 2016	6.66	2,820.94	-	2,827.60
Charge for the period	2.40	5,143.42	-	5,145.82
Disposals/adjustments	-	-	-	-
As at March 31, 2017	9.06	7,964.36	-	7,973.42
Net block				
As at March 31, 2017	1.76	90,088.33	8,859.73	98,949.82
As at April 01, 2016	3.45	55,709.22	42,160.79	97,873.46

#### 4 Investments

	As at		
	March 31, 2017	March 31, 2016	April 01, 2015
Non-current			
Trade - Unquoted			
a) Investment In Associate (Fair Value of Inter corporate Loans)			
Patel KNR Heavy Infrastructures Ltd.,	1,033.69	1,033.69	1,033.69
Total non current investments	1,033.69	1,033.69	1,033.69
Current			
Trade - Unquoted			
b) Equity instruments of associates( held for sale):			
Patel KNR Infrastructures Ltd.			
1,48,00,000 (1,48,00,000) equity shares of ₹ 10/- each, fully paid	1,480.00	-	-
Add/(Less): Cumulative Share of Profit	5.72	-	-
Net Investment (I)	1,485.72	-	-
Patel KNR Heavy Infrastructures Ltd.,			
95,29,500 (95,29,500) equity shares of ₹ 10/- each, fully paid	952.95	-	-
Add/(Less): Cumulative Share of Profit	430.52	-	
Net Investment (II)	1,383.47	-	-

<b>Notes forming part</b>	of the Consolidate	d financial statements
---------------------------	--------------------	------------------------

Total Equity investment on associates (I + II)	2,869.19	-	-
Less : Impairment Made	1,086.64	_	_
Total Investment held for sale	1,782.55	-	-
Trade - Unquoted			
c) Equity instruments of associates			
Patel KNR Infrastructures Ltd.			
1,48,00,000 (1,48,00,000) equity shares of ₹ 10/- each fully paid	-	1,480.00	1,480.00
Add/(Less): Cumulative Share of Profit	-	11.99	(133.23)
Net Investment (I)	-	1,491.99	1,346.77
Patel KNR Heavy Infrastructure Ltd			
95,29,500 (95,29,500) equity shares of ₹ 10/- each, fully paid		952.95	952.95
Add/(Less): Cumulative Share of Profit	-	18.39	(165.27)
Net Investment (II)	-	971.34	787.68
Total Equity investment on Associates (I + II)	-	2,463.33	2,134.45

			As at		
			March 31, 2017	March 31, 2016	April 01, 2015
Tra	de - Quoted - at fair value				
d)	Investments in Mutual Funds	Units			
	SBI Infrastructure Fund	50,000 (PY 50,000)	132.45	5.40	5.96
	SBI Magnum Comma Fund	Nil (PY 50,000)	-	11.73	12.29
	SBI PSU Fund	50,000 (PY 50,000)	5.82	4.22	4.74
	SBI Equity Opportunities Fund - Series I	50,000 (PY 50,000)	5.68	4.49	4.81
	IDBI Liquid Fund - Regular - Daily Dividend -Reinvestment	99,616 (PY Nil)	4,007.09	-	-
	Total current investments		4,151.04	25.84	27.80
Tra	de - Unquoted				
e)	Current Accounts in Joint Controll	ed Entity			
	SEL - KNR JV		391.72	-	-
	Total other investments (c+d+e)		4,542.76	2,489.17	2,162.25
	Total current investments (b+c+d+	e)	6,325.31	2,489.17	2,162.25

				(₹ in Lakhs)
Tota	l Investments			
i)	Aggregate amount of amortised cost of unquoted investments - Non Currrent (a)	1,033.69	1,033.69	1,033.69
ii)	Aggregate amount of unquoted investments - Current (c+e)	391.72	2,463.33	2,134.45
iii)	Aggregate book value of quoted investments - Current (d)	4,151.04	25.84	27.80
iv)	Aggregate amount of unquoted investments held for sale - Current (b)	2,869.19	-	-
v)	Aggregate amount of impairment in value of investments (b)	(1,086.64)	-	-
		7,359.00	3,522.86	3,195.94

Note : Aggregate market value of quoted investments is ₹ 4,151.04 lakhs (March 31, 2016 ₹ 25.84 lakhs and April 01, 2015 ₹ 27.80 lakhs)

#### 5 Other Financial Asset

		As at		
	March 31, 2017	March 31, 2016	April 01, 2015	
Non-current				
Mobilization Advance paid to Sub Contractors	258.06	385.52	385.52	
Retention deposit & With Held	59.50	59.50	59.50	
Advances to Sub-contractors	1,027.13	1,745.31	1,727.59	
Others	39.46	39.46	28.15	
Security Deposits	4.86	26.70	25.59	
Total Non-current Other Financial Asset	1,389.01	2,256.49	2,226.35	
Current				
Advances to related parties (Refer note : 40)	59.04	4.05	3.10	
Retention Deposits & Withheld	11,317.88	7,089.87	7,115.11	
Advances to sub-contractors	-	-	107.40	
Interest receivable	138.21	44.94	48.59	
Security Deposits	602.27	227.47	87.11	
Others Receivable	904.87	178.86	2,430.54	
TDS Refund Receivable from Joint Ventures	223.03	365.37	382.04	
Total Current Other Financial Asset	13,245.30	7,910.56	10,173.89	
Total	14,634.31	10,167.05	12,400.24	

#### 6 Deferred Tax Assets, Net

		As at			
	March 31, 2017	March 31, 2016	April 01, 2015		
Deferred tax assets					
Disallowances under the Income Tax Act, 1961	2,915.53	885.86	637.30		
	2,915.53	885.86	637.30		
Deferred tax liability					
Fixed assets & Ind AS Adjustments	(1,510.38)	(2,927.00)	(2,699.56)		
	(1,510.38)	(2,927.00)	(2,699.56)		
Total	4,425.91	3,812.86	3,336.86		

#### 7 Tax Assets (Net)

		As at			
	March 31, 2017	March 31, 2016	April 01, 2015		
Non-current					
Advance Tax	4,744.89	3,202.39	3,240.52		
MAT Credit	3,833.65	1,460.46	673.50		
Total Non-current tax asset	8,578.54	4,662.85	3,914.02		
Current					
Advance Tax	6,511.35	7,682.32	4,270.74		
Less: Provision for Income Tax	(6,036.82)	(5,674.34)	(2,578.61)		
Income Tax Refund Receivable	693.77	2,564.75	556.84		
Total current tax asset	1,168.30	4,572.73	2,248.97		
Total	9,746.84	9,235.58	6,162.99		

#### 8 Other Non-Current Assets

(₹ in Lakhs)

		As at	
	March 31, 2017	March 31, 2016	April 01, 2015
Un-secured Considered good			
Capital advances	264.92	102.12	102.19
Security Deposits	154.57	875.99	796.79
WCT Receivable	2,622.84	1,788.19	1,512.08
TDS Receivable	6.94	6.94	6.94
Other Receivables	152.30	173.13	161.12
Total	3,201.57	2,946.37	2,579.12

(₹ in Lakhs)

9 Inventories

(₹ in Lakhs)

	As at			
	March 31, 2017	March 31, 2016	April 01, 2015	
Raw materials	3,656.17	1,912.02	2,808.47	
Goods-in transit	188.85	187.21	69.86	
Stores and spares	1,940.59	1,485.36	630.59	
Goods-in transit	18.35	29.19	127.06	
Work in Progress	2,250.00	2,569.56	1,936.60	
Total	8,053.96	6,183.34	5,572.58	

#### **10 Trade Receivables**

(₹ in Lakhs)

(₹ in Lakhs)

	As at			
	March 31, 2017	March 31, 2016	April 01, 2015	
Current				
Unsecured, considered good				
Trade Receivables	18,169.06	13,459.80	11,013.29	
Total Current Trade Receivables	18,169.06	13,459.80	11,013.29	
Total	18,169.06	13,459.80	11,013.29	

#### 11 Cash And Cash Equivalents

	As at			
	March 31, 2017	March 31, 2016	April 01, 2015	
Balances with banks:				
in current accounts	1,647.28	2,171.87	2,694.34	
in deposit accounts	37.00	1,008.64	177.00	
Cheques on hand	734.50	-	-	
Cash on hand (Refer note : 11.1)	103.80	98.84	75.10	
Earmarked balances with Banks				
Margin Money deposits (Refer note : 11.2)	180.21	397.64	722.74	
Un-claimed Dividend	2.68	4.89	3.61	
Long Term Deposits	654.89	713.47	681.79	
Total	3,360.36	4,395.35	4,354.58	

#### 11.1 Cash on hand includes ₹ 2.12 lakhs (P.Y ₹ 2.61 lakhs) held in Foreign Currencies

11.2 Margin Money Deposits have been lodged with Banks against Guarantees / Letters of credit issued by them.

#### 11.3 Disclosure of Specified Bank Notes (SBNs)

As per MCA notification G.S.R. 308 (E) dated March 31, 2017, the details of Specified Bank Notes (SBN) held and transacted during the period from November 8, 2016 to December 30, 2016, are given below:

(₹ in Lakhs)

Particulars	SBN's	Other denomination notes	Total
Closing cash in hand as on November 8, 2016	87.97	67.66	155.63
(+) Permitted receipts	10.65	551.80	562.45
(+) Non-permitted receipts	12.08	-	12.08
(-) Permitted payments	-	56.70	56.70
(-) Non-permitted payments	77.63	-	77.63
(-) Amount deposited in Banks	33.07	461.26	494.33
Closing cash in hand as on December 30, 2016	-	101.50	101.50

For the purpose of this clause, the term 'Specified bank Notes' shall have the same meaning provided in the notification of the Government of India, in the Ministry of Finance, Department of Economic Affairs number S.O. 3407 (E), dated the 8th November, 2016

In some of the BOT subsidiaries, the amount disclosed as 'permitted receipts' in other than SBNs denote the net income to the company from toll collection through cash mode, irrespective of the denomination in which the amount is received and amount which was returned as change to the users, the amount disclosed will contain only the net amount accounted by the company as toll collected through cash.

#### 12 Other Bank Balances

 As at

 March 31, 2017
 March 31, 2016
 April 01, 2015

 Deposits with maturity more than 3 months but less than 12 months
 20.89
 126.14

 Total
 20.89
 126.14

#### 13 Loans

		As at			
	March 31, 2017	March 31, 2016	April 01, 2015		
Current					
Unsecured, considered good:					
- Joint Venture Partners ( Refer note : 13.1)	3,177.35	877.35	1,051.26		
Total Current Loans	3,177.35	877.35	1,051.26		
Total	3,177.35	877.35	1,051.26		

13.1 All the loans from joint venture partners are interest bearing

(₹ in Lakhs)

#### **14 Other Current Assets**

(₹ in Lakhs)

		As at	
	March 31, 2017	March 31, 2016	April 01, 2015
Un-secured Considered good			
Mobilization & Material Advance paid to Sub Contractors	777.69	4,629.25	2,139.70
Advances to Sub-contractors	8,718.40	4,280.28	2,786.10
Advances to Suppliers (Other than capital advances)	1,661.42	1,617.54	859.20
Staff Imprest & Salary Advances	158.78	164.59	97.31
Prepaid expenses	352.69	542.78	197.19
Due from Customers / Unbilled Revenue	8,366.20	8,560.40	8,626.55
Receivables from Others	64.35	326.41	378.14
Considered doubtful			
Advances to Sub-contractors	200.00	-	-
Other Receivables	757.80	757.80	769.11
Less: Provision for doubtful trade receivables	(957.80)	(757.80)	(769.11)
Total	20,099.53	20,121.25	15,084.19

#### 15 Equity Share Capital

	As at March 31, 2017		As at March 31, 2016		As at April 01, 2015	
	No.of Shares	Amount	No.of Shares	Amount	No.of Shares	Amount
Authorised Share capital						
Equity Shares of ₹ 2/- each (P.Y ₹ 10/- each)	175,000,000	3,500.00	35,000,000	3,500.00	35,000,000	3,500.00
Issued, subscribed & fully paid up share capital						
Equity Shares of ₹ 2/- each (P.Y ₹ 10/- each)	140,617,300*	2,812.35	28,123,460	2,812.35	28,123,460	2,812.35
Total		2,812.35		2,812.35		2,812.35

# 15.1 The reconciliation of the number of shares outstanding at the beginning and at the end of the year is set out below

	As at March 31, 2017		As at March 31, 2016		As at April 01, 201!	
	No. of Shares (FV of ₹ 2*)	Amount in Lakhs	No. of Shares (FV of ₹ 10)	Amount in Lakhs	No. of Shares (FV of ₹ 10)	Amount in Lakhs
Number of Equity Shares at the beginning of the year	140,617,300	2,812.35	28,123,460	2,812.35	28,123,460	2812.35
Add:- Number of Shares Issued	-	-	-	-	-	-
Less: Number of Shares Brought Back	-	-	-	-	-	-
Number of Equity Shares at the end of the year	140,617,300	2,812.35	28,123,460	2,812.35	28,123,460	2812.35

\*The company's Equity shares has been split on December 14, 2016 (record date) from face value of ₹ 10/- to ₹ 2/- each.

#### Terms/ Rights attached to equity shares

The Company has only one class of shares referred to as equity shares having a par value of ₹ 2/-. Each holder of equity shares is entitled to one vote per share.

The Company declares and pays dividends in Indian rupees. The dividend proposed by the Board of Directors is subject to the approval of the shareholders in the ensuring Annual General Meeting.

The Board of Directors has proposed in their meeting held on May 30, 2017 dividend of ₹ 0.50/- per fully paid equity share.

The company's Equity shares has been split on December 14, 2016 (record date) from face value of ₹ 10/- to ₹ 2/- each.

In the event of liquidation of the Company, the holders of equity shares will be entitled to receive remaining assets of the Company, after distribution of all preferential amounts. The distribution will be in proportion to the number of equity shares held by the shareholders.

# 15.2 The details of shareholder holding more than 5% shares as at March 31, 2017, March 31, 2016 and April 01, 2015 set out below:

	As at March 31, 2017		As at March	31, 2016	As at April 01, 2015		
Name of the shareholder	No. of Shares held	% holding	No. of Shares held	% holding	No. of Shares held	% holding	
Kamidi Narasimha Reddy	48,993,595	32.53	9,798,719	34.84	9,798,719	34.84	
Kamidi Jalandhar Reddy	20,129,605	13.96	4,025,921	14.32	4,025,921	14.32	
Kamidi Yashoda	8,807,505	6.26	1,761,501	6.26	1,761,501	6.26	
Mereddy Rajesh Reddy	7,300,000	5.19	1,500,000	5.33	1,500,000	5.33	
HDFC Trustee Company Ltd	10,473,985	8.35	2,347,797	8.35	2,347,797	8.35	
ICICI Prudential Infrastructure Fund	8,041,032	5.72	-	-	-	-	

1

### 16 Other Equity

(₹ in Lakhs)

March 31, 2017		
Marcii 31, 2017	March 31, 2016	April 01, 2015
12,599.31	12,599.31	12,599.31
2,849.00	2,849.00	2,849.00
850.00	850.00	850.00
61.68	69.10	51.08
50,699.67	40,163.62	33,646.80
11,489.82	11,213.01	7,891.54
-	-	(1,374.72)
-	(562.46)	-
-	(114.50)	-
62,189.49	50,699.67	40,163.62
30.80	(17.24)	11.91
78,580.28	67,049.84	56,524.92
	2,849.00 850.00 61.68 50,699.67 11,489.82 - - - <b>62,189.49</b> 30.80	2,849.00       2,849.00         850.00       850.00         61.68       69.10         50,699.67       40,163.62         11,489.82       11,213.01         11,489.82       11,213.01         (562.46)       -         (114.50)       (114.50)         62,189.49       50,699.67

### 17 Borrowings

	As at		
	March 31, 2017	March 31, 2016	April 01, 2015
Non-current			
Secured loans			
From banks			
Term loans (Refer note : 17.5)	53,590.80	61,346.43	62,667.04
Equipment and vehicle loans (Refer note : 17.1)	866.00	698.13	13.13
From Others			
Term loans	-	0.84	0.84
	54,456.80	62,045.40	62,681.01
Unsecured loans			
From related parties (Refer note : 17.2)	12,161.50	7,850.00	2,800.00
	12,161.50	7,850.00	2,800.00
Total non-current borrowings	66,618.30	69,895.40	65,481.01

		As at		
	March 31, 2017	March 31, 2016	April 01, 2015	
Current				
Secured loans				
From banks (Refer Note : 17.3 and 17.4)				
Working capital demand loans	-	-	400.00	
Cash credits	-	2,702.51	5,604.61	
Total current borrowings	-	2,702.51	6,004.61	
Total	66,618.30	72,597.91	71,485.62	

#### 17.1 Details of Secured loans with Rate of interest (ROI) & Maturirty Dates

(₹ in Lakhs)

	Effective Interest rate (p.a)			As at	
		te Maturity	March 31, 2017	March 31, 2016	April 01, 2015
Non-current Borrowings					
- From Banks					
- HDFC Bank Ltd	9.00% to 9.85%	15-Aug-18	418.49	213.85	13.13
- Axis Bank Ltd	9.01% to 10.01%	15-Feb-19	425.15	430.82	-
- ICICI Bank Ltd	9.50%	01-Nov-18	22.36	53.46	-
			866.00	698.13	13.13
<b>Current maturities</b>					
- From Banks					
- HDFC Bank Ltd	9.00% to 9.85%	15-Aug-18	725.88	158.45	114.13
- Axis Bank Ltd	9.01% to 10.01%	15-Feb-19	621.27	237.28	116.63
- ICICI Bank Ltd	9.50%	01-Nov-18	31.10	28.28	-
- From Others					
- L&T Finance Ltd	11.35%	10-Jun-15	-	-	581.36
			1,378.25	424.01	812.12
Total Secured loans			2,244.25	1,122.14	825.25

#### **Terms of Security**

#### From Banks

- i) HDFC Bank Ltd.,
  - Secured by Hypothecation of specific assets purchased out of the loan, comprising Plant & Machinery
- ii) Axis Bank Ltd.,
  - Secured by Hypothecation of specific assets purchased out of the loan, comprising Plant & Machinery

- iii) ICICI Bank Ltd.,
  - Secured by Hypothecation of specific assets purchased out of the loan, comprising Plant & Machinery

#### **From Others**

#### L&T Finance Ltd.,

- Secured by Hypothecation of specific free hold Plant & Machinery

#### 17.2 Un secured Loans

The company availed un-secured loan from directors, which are repayable on demand and carries interest at 8.50% p.a w.e.f Jan'17 (10% p.a for the period Apr'16 to Oct'16 and 9.25% p.a for the period Nov'16 to Dec'16)

# 17.3 Working Capital Facilities: Cash Credit facilities from consortium of banks are secured by:

- a. Hypothecation of entire current assets on pari passu basis with other participating banks,Hypothecation of entire current assets on pari passu basis with other participating banks,
- b. First pari passu charge on equitable mortgage of land & buildings, valued at ₹ 99.83 Crores
- c. Hypothecation of certain equipment's of written down value as on March 31, 2017 is ₹ 45.03 Crores
- d. Personal guarantee of Director.
- 17.4 The interest rate for working capital demand loan and cash credit facilities varies from 8.60% to 11.90 % per annum

#### 17.5 Term Loans of Subsidiaries:

#### for KNR Muzaffarpur Barauni Tollway Private Limited

Project Loan of ₹ 31,800 lakhs sanctioned by banks to this fellow subsidiary, and as on March 31, 2017 the total amount availed is ₹ 31,225 lakhs and sanctioned an additional loan of ₹ 3,500 lakhs for Change of scope(COS) and ₹ 2,500 lakhs has been availed, and the outstanding amount as on March, 2017 is ₹ 33,571.66 lakhs (including loan for COS of ₹ 2,366.66 lakhs) and during this financial year, the company has commenced its commercial operations,

#### Terms of security and repayment

- Mortgage /charge over the company's immovable and movable properties (other than project assets but including all receivables) both present and future;
- b. Charge/assignment of revenues receivables
- c. Charge over /assignment of the rights, titles and interests of the company in to and in respect of all project agreements (in accordance with concession agreement).
- d. Assignment of insurance policies, interest, benefits, claims, guarantees ,performance bonds and liquidated damages;
- e. Pledge of 51% of the fully paid up Equity share capital of the company;
- f. The aforesaid charge will rank Pari Passu with the mortgages and charges created/ to be created in favor of participating institutions/banks.

The above term loan is repayable in fifty quarterly unequal installments ranging from ₹ 16 lakhs to ₹ 1094 lakhs beginning from 1st January, 2017 to 1st April, 2029. The numbers of balance installments as on March 31, 2017 are 49. The interest charged by the lenders is at 12%. Interest is payable monthly.

#### for KNR Walayar Tollways Private Limited

Project Loan of ₹ 50,000 lakhs sanctioned by banks, and the outstanding as on March 31, 2017 is ₹ 21,150 lakhs and the company has commenced its commercial operations in the FY 2015-16. During the FY 2015-16 and 2016-17 the company has repaid its debt of ₹ 26,150 lakhs by taking an unsecured loan in the form of Subordinated debt from its holding company.

#### Terms of security and repayment

a. A first mortgage on all immovable assets (if any) and first charge by way of hypothecation on all moveable assets (including but not limited to all current/ non-current assets)both present and future ,ranking Pari-Passu with other lenders save and except assets forming part of the project assets as defined in the Concession Agreement

- b. First-charge /assignment on all intangible assets (other than Project Assets as defined in the concession agreement) including but not limited to the goodwill,rights,undertakings and uncalled capital both present and future,raniking pari-passu with other lenders to be availed in the manner and to the extent permissible under the Concession Agreement save and except assets forming part of the Project Assets as defined in the Concession Agreement
- c. First-charge on all bank accounts including ,without limitation, TRA/Escrow Account, and any other bank account to be established by company and each of the other accounts required to created by the company. Provided that the charge on the retension account and other bank accounts as mentioned above shall always be subject to and the payments from the accounts shall always be in the manner and only to the extent of order of priorities of payments as permitted under the Escrow Agreement
- d. A first Charge over all rights, title and interest of the Company related to the project from all contracts, insurances, licenses in to and under all project agreement (including the Concession Agreement) to which the borrower is party to including contractor guarantees, liquidated damages and all other contracts relating to the project ,provided such charge shall be limited to and to arise to the extent provided under Substitution agreement.
- e. A pledge of 51% (fifty one percent) of the total issued, paid up and voting equity share capital of the Company held by the Sponsor till final settlement date.

All term loans from banks are repayable in 48 balloned quarterly installments ranging from ₹ 100 Lakhs to ₹ 1,750 Lakhs beginning from 1st April 2016 to 31st March 2028. The number of Installments outstanding as on 31st March 2017 are 38. The rate of interest is lead bank 1 year MCLR rate + 0.15% i.e. 9.50% p.a.

#### **18 Trade Payables**

(₹ in Lakhs)

		As at		
	March 31, 2017	March 31, 2016	April 01, 2015	
Non-current				
Bills Payable (Sub-contractors/Labour/Service)	827.27	827.27	827.27	
Total non-current trade payables	827.27	827.27	827.27	
Current				
Sundry Creditors (Suppliers) ( Refer note : 18.1)	6,461.34	3,858.01	2,523.75	
Bills Payable (Sub-contractors/Labour/Service)	10,000.78	7,204.85	4,193.25	
Total current trade payables	16,462.12	11,062.86	6,717.00	
Total	17,289.39	11,890.13	7,544.27	

18.1 There are no Micro, Small and Medium Enterprises as defined in the Micro, Small and Medium Enterprises Development Act, 2006 to whom the Company owes on account of principal amount together with interest and accordingly, no additional disclosures have been made. The above information regarding Micro, Small and Medium Enterprises has been determined to the extent such parties have been identified on the basis of information available with the Company. This has been relied upon by the auditors.

#### **19 Other Financial Liabilities**

(₹ in Lakhs)

	As at		
	March 31, 2017	March 31, 2016	April 01, 2015
Non-current			
Retention Deposits and Withheld Amount	15.40	27.81	70.72
Premium Payable	3,197.33	-	-
Other Payables	71.05	71.06	71.06
Total non-current other financial liabilities	3,283.78	98.87	141.78
Current			
Current maturities of long-term debts:			
- Term loans - Banks (Refer note : 17.5)	920.00	420.00	15.75
- Equipment and vehicle loans - from banks (Refer note : 17.1)	1,378.25	424.01	230.76
- Equipment and vehicle loans - from others (Refer note : 17.1)	-	-	581.36
Interest accrued but not due (Refer note 19.1)	80.18	663.80	656.56
Interest accrued and due (Refer note 19.1)	14.67	-	202.59
Advance Received from Clients	8,030.70	10,555.68	-
Advance Received from Related Parties (Refer note : 40)	26.50	2,802.98	764.15
Unclaimed dividend (Refer note : 19.2)	2.76	4.97	3.68
Retention Deposits and With held	8,289.03	4,240.90	3,755.61
Security Deposits	493.62	470.98	447.02
Outstanding Expenses	1,156.17	1,602.93	843.49
Total current other financial liabilities	20,391.88	21,186.25	7,500.97
Total	23,675.66	21,285.12	7,642.75

#### 19.1 Interest payable on Term Loans and un-secured loans received from Directors

19.2 During this period un-paid dividend amount transferred to IEPF A/c for an amount of ₹ 70,786/- for relating to F.Y 2008-09 dividend. The balance un-paid dividend is not due for payment to the Investor Education Protection Fund as at Balance Sheet date.

#### 20 **Provisions**

	As at		
	March 31, 2017	March 31, 2016	April 01, 2015
Non-current			
Provision for employee benefits			
Gratuity (Refer note : 39)	180.76	233.99	171.82
Provision for contractual obligations (Refer note : 20.1)	423.49	-	-
Total non -current provisions	604.25	233.99	171.82
Current			
Provision for Wealth Tax	-	-	4.13
Provision for Labour Cess	1,256.80	1,103.09	1,046.80
Provision for employee benefits: Gratuity (Refer note : 39)	24.39	15.80	12.70
Total current provisions	1,281.19	1,118.89	1,063.63
Total	1,885.44	1,352.88	1,235.45

**20.1** In respect of subsidiaries, KNR Walayar tollways private limited has made provision for various contractual obligations based on its assessment of the amount it estimates to incur to meet such obligations, details of which are given below

Movement of Provision	(₹ in lak	
	As at	
	March 31, 2017 March 31, 201	
Balance as on begining of the year	-	
Provision made during the year	423.49	
Provision utilised during the year	-	
Provision reversed during the year	-	
Balance as at the end of the year	423.49	

#### 21 Other Non-Current Liabilities

	As at		
	March 31, 2017	March 31, 2016	April 01, 2015
Security Deposits	265.91	301.25	153.39
Advance received from clients	1,557.06	1,557.06	1,557.06
Total	1,822.97	1,858.31	1,710.45

### 22 Current Tax Liability

	As at		
	March 31, 2017	March 31, 2016	April 01, 2015
Tax Liability (Net)	5.71	-	-
Total	5.71	-	-

#### 23 Other Current Liabilities

		As at		
	March 31, 2017	March 31, 2016	April 01, 2015	
Advance received from clients	6,208.60	5,605.84	4,746.79	
Due to Customers	15,874.01	3,639.82	12,235.30	
Security deposits	969.99	642.17	728.45	
Retention Deposits and Withheld Amount	0.34	-	-	
Mobilisation Advance	276.16	276.16	-	
Dues to statutory/government authorities	1,281.57	802.55	1,421.59	
Others	459.48	675.57	272.91	
Total	25,070.15	11,642.11	19,405.04	

(₹ in Lakhs)

(₹ in Lakhs)

24 Revenue From Operations		(₹ in Lakhs)
	Year Ended March 31, 2017	Year Ended March 31, 2016
Income from Contracts & Services	167,842.52	118,995.16
Other Operating Income	116.31	172.44
Total	167,958.83	119,167.60

## 25 Other Income

(₹ in Lakhs)

	Year Ended March 31, 2017	Year Ended March 31, 2016
Interest Income	539.07	1,572.14
Interest on Income Tax refunds	1.21	1,172.40
Dividend Income	14.90	-
Other non-operating income		
Profit on Sale of Asset	503.60	323.04
Scrap Sales	0.23	150.74
Discount Received from suppliers	200.77	65.65
Liabilities no longer required Written back	349.70	500.99
Insurance Claim received	128.67	90.49
Gain on Mutual funds	10.22	-
Miscellaneous Income	1,547.19	426.91
Total	3,295.56	4,302.36

# 26 Cost of Materials Consumed

	Year Ended March 31, 2017	Year Ended March 31, 2016
Construction Materials, Stores & Spares		
Opening Stock	3,613.78	3,635.98
Add: Net Purchases	38,308.75	31,763.96
	41,922.53	35,399.94
Less: Closing Stock	5,737.81	3,613.78
Total consumption	36,184.72	31,786.16

27 Construction Expenses		(₹ in Lakhs)	
	Year Ended March 31, 2017	Year Ended March 31, 2016	
Sub-contract expenses	54,177.71	18,242.66	
Spreading & Assortment exp.	24,619.45	16,488.73	
Power and Fuel	388.74	190.90	
Seigniorage charges / Royalty	1,233.12	624.64	
Transport, Loading & Un loading charges	3,258.45	1,937.74	
Recoveries by clients	71.21	14.95	
Value Added Tax	3,746.04	2,896.52	
Repairs to Buildings & Others	96.44	60.41	
Repairs to machinery	311.31	391.80	
Repairs to vehicles	199.27	168.22	
Operation & Maintenance	737.53	460.04	
Periodic maintenance expenditure	423.49	-	
Premium expenses	329.17	-	
Miscellaneous expenses	2,835.75	2,131.73	
Total	92,427.68	43,608.34	

# 28 Employee Benefits Expense

	Year Ended March 31, 2017	Year Ended March 31, 2016
Salaries, Wages and Other Benefits	5,632.97	4,404.17
Contribution to Provident and Other Funds (Refer Note : 39)	115.04	89.68
Staff welfare Expenses	107.80	131.74
Total	5,855.81	4,625.59

# 29 Finance Costs

	Year Ended March 31, 2017	Year Ended March 31, 2016
Interest Expense on		
Working Capital Demand Loans and Cash Credit	125.04	262.42
Term Loans	4,893.08	4,392.55
Loan from Directors	1,026.08	458.30
Others	490.93	81.24
	6,535.13	5,194.51
Other Borrowing Costs		
Processing charges	208.36	166.45
BG / LC charges	440.07	287.20
Bank and Other Financial charges	83.33	40.37
Net gain/loss on foreign currency transactions and translation	-	11.17
Total	7,266.89	5,699.70

(₹ in Lakhs)

30 Depreciation And Amortization Expense		(₹ in Lakhs)
	Year Ended March 31, 2017	Year Ended March 31, 2016
Depreciation and Amortization	11,562.62	7,085.77
Total	11,562.62	7,085.77

# 31 Other Expenses

(₹ in Lakhs)

	(< III Lak	
	Year Ended March 31, 2017	Year Ended March 31, 2016
Travelling & Conveyance (includes Boarding & Lodging Expenses)	257.31	223.51
Postage, Telegrams and Telephones	97.73	81.19
Business Promotion expenses	29.93	12.09
Advertisement and publicity	54.24	45.91
Legal & Professional charges	640.97	693.10
Insurance	320.90	287.63
Rates and taxes excluding taxes of Income	495.83	415.27
Payments to the Auditor	19.60	17.08
Printing & Stationery	84.31	78.21
Tender expenses	16.97	20.86
Office maintenance	55.53	59.76
Rent expenses	344.55	245.85
Electricity charges	130.34	184.50
Directors Sitting fees	25.75	20.50
Loss on sale of Assets	48.88	54.30
Bad Debts / Advances written off	54.81	283.07
Provision for Doubtful Advances, Receivables and Deposits	200.00	-
Forex loss	-	0.23
Donation	6.86	8.12
(Gain) / Loss on Fair value of Mutual funds	-	1.95
CSR expenses (Refere note : 31.1)	164.93	125.54
Miscellaneous expenses	96.54	91.61
Total	3,145.98	2,950.28

**31.1** As per Section 135 of Companies Act, 2013, a company, meeting the applicability threshold, needs to spend at least 2% of its average net profit for the immediately preceding three financial years on corporate social responsibility (CSR) activities.

A CSR committee has been formed by the company as per the act. The funds were primarily allocated to the corpus and utilized through out the year on these activities in schedule VII of the Companies Act, 2013.

a) Gross amount required to be spent by the company during the year ₹ 175.12 Lakhs (P.Y ₹ 134.87 Lakhs)

b) Amount spent during the year on :				(₹ in Lakhs)
	Year Ended	March 31, 2017	Year Ended	larch 31, 2016
	In cash	Yet to be paid in cash	In cash	Yet to be paid in cash
1. Construction/ acquisition of any assets	-	-	-	-
2. On Purposes other than (1) above	164.93	147.98*	125.54	137.79*

\* Including cumulative un-spent amounts of previous years.

# 32 Exceptional Items

32 Exceptional Items		(₹ in Lakhs)
	Year Ended March 31, 2017	Year Ended March 31, 2016
Provision for Impairment of Investments	1,086.64	-
Total	1,086.64	-

## 33 Tax Expense

	Year Ended March 31, 2017	Year Ended March 31, 2016
A - Current Tax		
Current tax on profits for the year	3,682.29	3,200.32
MAT credit entitlement	(2,371.22)	(816.22)
Adjustments in respect of prior years (Refer note 33.1)	(2.49)	(4,111.58)
Sub-Total	1,308.58	(1,727.48)
B - Deferred Tax		
Deferred Tax Liability / (Asset) due to timing difference	(610.39)	(462.17)
Sub-Total	(610.39)	(462.17)
Total	698.19	(2,189.65)

#### in respect of prior years, includes share of Income Tay · • f IV ₹ 200 00 labba in the EV 4E 40

33.2 Reconciliation of tax expenses to accounting profit		(₹ in Lakhs
	Year Ended March 31, 2017	Year Ended March 31, 2016
Accounting profit before tax	10,573.17	9,020.78
Tax @ 34.608%	3,659.16	3,121.91
Adjustments		
Effect of income exempt from taxation	(4,940.23)	(2,091.22)
Effect of expenses that are not deductible in determining taxable profit	2,647.45	1,353.41
Effect of capital gains	3.90	-
Earlier year taxes	(2.49)	(4,111.58)
Deferred tax	(610.39)	(462.17)
Others	(59.21)	-
Tax Expenses recognised in the statement of profit and loss	698.19	(2,189.65)
Income tax credit/(expense) recognised in Other Comprehensive Income :		
Tax effect on actuarial gains/losses on defined benefit obligations	27.12	(13.83)

#### **34 Other Comprehensive Income**

			(() 11 24(115)
		Year Ended March 31, 2017	Year Ended March 31, 2016
i)	Items that will not be reclassified to profit or loss		
	Actuarial Gains & Losses	75.16	(42.98)
ii)	Deferred tax	(27.12)	13.83
	Total	48.04	(29.15)

#### 35. Capital management

For the purpose of the Group's capital management, capital includes issued capital and all other equity reserves attributable to the equity shareholders of the group, the groups policy is to maintain a strong capital base so as to safeguard its ability to continue as a going concern, so that it can continue to provide returns for shareholders and benefits for other stakeholders and for the future development of the Company. In order to maintain or achieve an optimal capital structure, the Company may adjust the amount of dividend payment, return on capital to shareholders or issue of new shares.

The Company's adjusted net debt to equity ratio at March 31, 2017, March 31, 2016 and April 01, 2015 was as follows

(₹ in Lakhs)

	March 31, 2017	March 31, 2016	April 1, 2015
Total debt	68,916.55	70,739.41	66,308.88
Less: cash and cash equivalents	3,360.36	4,395.35	4,354.58
Adjusted net debt	65,556.19	66,344.06	61,954.30
Total equity	81,392.63	69,862.19	59,337.27
Adjusted equity	81,392.63	69,862.19	59,337.27
Adjusted net debt to adjusted equity ratio	0.81	0.95	1.04

# 36. Financial instruments - Fair values and risk management

## A. Accounting classifications and fair values

The following table shows the carrying amounts and fair values of financial assets and financial liabilities, including their levels in the fair value hierarchy.

## As at March 31, 2017

		•	-		<u> </u>			
	C	arrying amo	unt		Fair \	/alue		
Particulars	FVTPL	Amortised Cost	Total carrying amount	Level 1	Level 2	Level 3	Total	
Financial assets								
Investments in Associates	-	2,816.24	2,816.24	-	-	-	-	
Other Investments	4,151.04	391.72	4,542.76	4,151.04	-	-	4,151.04	
Trade receivables	-	18,169.06	18,169.06	-	-	-	-	
Cash and cash equivalents	-	3,360.36	3,360.36	-	-	-	-	
Bank deposits with maturity more than 3 months	-	20.89	20.89	-	-	-	-	
Loans	-	3,177.35	3,177.35	-	-	-	-	
Other financials assets	-	14,634.31	14,634.31	-	-	-	-	
	4,151.04	42,569.93	46,720.97	4,151.04	-	-	4,151.04	
Financial liabilities								
Secured Bank loans	-	56,755.05	56,755.05	-	-	-	-	
Un Secured loans	-	12,161.50	12,161.50	-	-	-	-	
Trade payables	-	17,289.39	17,289.39	-	-	-	-	
Other financial liabilities	-	21,377.41	21,377.41	-	-	-	-	
	-	107,583.35	107,583.35	-	-	-	-	

The management assessed the financial assets and liabilities measured at amortised cost are approximate to the fair values since the Group does not anticipate that the carrying amounts would be significantly different from the values that would eventually be received or settled.

### As at March 31, 2016

(₹ in Lakhs)

	Carrying amount				Fair Value			
Particulars	FVTPL	Amortised Cost	Total carrying amount	Level 1	Level 2	Level 3	Total	
Financial assets								
Investments in Associates held for sale	-	1,033.69	1,033.69	-	-	-	-	
Other Investments	25.84	2,463.33	2,489.17	25.84	-	-	25.84	
Trade receivables	-	13,459.80	13,459.80	-	-	-	-	
Cash and cash equivalents	-	4,395.35	4,395.35	-	-	-	-	
Bank deposits with maturity more than 3 months	-	126.14	126.14	-	-	-	-	
Loans	-	877.35	877.35	-	-	-	-	
Other financials assets	-	10,167.05	10,167.05	-	-	-	-	
	25.84	32,522.71	32,548.55	25.84	-	-	25.84	
Financial liabilities								
Secured Bank loans	-	65,591.92	65,591.92	-	-	-	-	
Un Secured loans		7,850.00	7,850.00	-	-	-	-	
Trade payables	-	11,890.13	11,890.13	-	-	-	-	
Other financial liabilities	-	20,441.11	20,441.11	-	-	_	-	
	-	105,773.16	105,773.16	-	-	-	-	

The management assessed the financial assets and liabilities measured at amortised cost are approximate to the fair values since the Group does not anticipate that the carrying amounts would be significantly different from the values that would eventually be received or settled.

# As at April 01, 2015

(₹ in Lakhs)

	C	Carrying amo	unt		Fair \	ir Value		
Particulars	FVTPL	Amortised Cost	Total carrying amount	Level 1	Level 2	Level 3	Total	
Financial assets								
Investments in Associates held for sale	-	1,033.69	1,033.69	-	-	-	-	
Other Investments	27.80	2,134.45	2,162.25	27.80	-	-	27.80	
Trade receivables	-	11,013.29	11,013.29	-	-	-	-	
Cash and cash equivalents	-	4,354.58	4,354.58	-	-	-	-	
Loans	-	1,051.26	1,051.26	-	-	-	-	
Other financials assets	-	12,400.24	12,400.24	-	-	-	-	
	27.80	31,987.51	32,015.31	27.80	-	-	27.80	
Financial liabilities								
Secured Bank loans	-	69,513.49	69,513.49	-	-	-	-	
Un Secured loans	-	2,800.00	2,800.00	-	-	-	-	
Trade payables	-	7,544.27	7,544.27	-	-	-	-	
Other financial liabilities	-	6,814.88	6,814.88	-	-	-	-	
	-	86,672.64	86,672.64	-	-	-	-	

The management assessed the financial assets and liabilities measured at amortised cost are approximate to the fair values since the Group does not anticipate that the carrying amounts would be significantly different from the values that would eventually be received or settled.

#### Financial instruments - Fair values and risk management 36.

#### Β. **Financial risk management**

The Company has exposure to the following risks arising from financial instruments:

- credit risk a)
- b) liquidity risk
- c) market risk

The company's focus is to estimate a vulnerability of financial risk and to address the issue to minimize the potential adverse effects of its financial performance.

#### **Credit risk** a)

Credit risk is the risk of financial loss to the Company if a customer or counterparty to a financial instrument fails to meet its contractual obligations, and arises principally from the Company's receivables from customers; loans and investments in debt securities.

The carrying amounts of financial assets represent the maximum credit risk exposure.

Credit risk on trade receivables, is limited as the customers of the company mainly consists of the Government promoted entities having a strong credit worthiness.

The group's BOT Projects generally does not have trade receivable as collection of toll income coincide as and when the traffic passes through toll plazas. Hence, the management believes that the company is not exposed to any credit risk.

#### **b**) **Liquidity risk**

Liquidity risk is the risk that the Company will encounter difficulty in meeting the obligations associated with its financial liabilities that are settled by delivering cash or another financial asset. The Company's approach to managing liquidity is to ensure, as far as possible, that it will have sufficient liquidity to meet its liabilities when they are due, under both normal and stressed conditions, without incurring unacceptable losses or risking damage to the Company's reputation.

#### **Exposure to liquidity risk**

The following are the remaining contractual maturities of financial liabilities at the reporting date. The amounts are gross and undiscounted, and include contractual interest payments and exclude the impact of netting agreements.

As at March 31, 2017					(₹ in Lakhs)		
		Contractual Cashflows					
	Carrying Amount	Upto 1 year	1 to 3 Years	More than 3 years			
Non-derivative financial liabilities							
Secured Bank loans	56,755.05	2,298.25	5,376.00	49,080.80	56,755.05		
Un Secured loans	12,161.50	-	3,648.45	8,513.05	12,161.50		
Trade payables	17,289.39	12,102.57	4,359.55	827.27	17,289.39		
Other financial liabilities	21,377.41	4,275.48	8,671.12	8,430.81	21,377.41		
	107,583.35	18,676.30	22,055.12	66,851.93	107,583.35		

As at March 31, 2016							
		Contractual Cashflows					
	Carrying Amount						
Non-derivative financial liabilities							
Secured Bank loans	65,591.92	844.01	4,722.25	60,025.66	65,591.92		
Un Secured loans	7,850.00	-	-	7,850.00	7,850.00		
Trade payables	11,890.13	8,323.09	2,739.77	827.27	11,890.13		
Other financial liabilities	20,441.11	8,176.44	7,924.90	4,339.77	20,441.11		
	105,773.16	17,343.54	15,386.92	73,042.70	105,773.16		

## As at April 01, 2015

(₹ in Lakhs)

			Total		
	Carrying Amount	Upto 1 year	1 to 3 Years	More than 3 years	
Non-derivative financial liabilities					
Secured Bank loans	69,513.49	827.87	3,142.26	65,543.36	69,513.49
Un Secured loans	2,800.00	-	-	2,800.00	2,800.00
Trade payables	7,544.27	5,280.99	1,436.01	827.27	7,544.27
Other financial liabilities	6,814.88	2,044.46	873.03	3,897.39	6,814.88
	86,672.64	8,153.32	5,451.30	73,068.02	86,672.64

#### c) Market risk

Market risk is the risk that changes in market prices – such as foreign exchange rates, interest rates and equity prices – will affect the Groups income or the value of its holdings of financial instruments. The objective of market risk management is to manage and control market risk exposures within acceptable parameters, while optimising the return.

# i) Foreign currency risk

Foreign Currency risk is the risk that fair value or future cash flow of a financial instrument will fluctuate because of changes in foreign exchange rate.

The Group is not exposed to foreign currency risk as it has no borrowing or no material payables in foreign currency

#### ii) Interest rate risk

Interest rate risk is the risk that fair value of future cash flow of a financial instrument will fluctuate because of changes in market interest rates.

The interest risk arises to the Group mainly from long term borrowings with variable rates. The Group measures risk through sensitivity analysis.

The Group is exposed to Interest rate risk as it has few variable interest rate borrowings.

The Groups exposure to interest rate risk	(₹ in lakhs)			
Particulars	Note No.	March 31, 2017	March 31, 2016	April 01, 2015
Borrowings outstanding	17	53,590.80	61,346.43	62,667.04
Borrowings Current maturities	19	920.00	420.00	15.75

#### **Sensitivity analysis**

(₹ in lakhs)

(₹ in lakhs)

Interest Rate Risk Analysis	Impact on profit/ loss after tax		
Interest Rate Risk Analysis	Year Ended March 31, 2017	Year Ended March 31, 2016	
Increase or decrease in Interest by 25bp	136.28	154.42	

Note : In case of Increase in Interest rate, Profit will reduce and vice versa

#### iii) Price risk

Price risk is the risk that the fair value or future cash flows of a financial instrument will fluctuate because of changes in market prices (other than those arising from interest rate risk or currency risk).

The Group is exposed to price risk due to investments in mutual funds and classified as fair value through profit and loss.

The Group measures risk through sensitivity analysis.

The Groups risk management policy is to mitigate the risk by investments in diversified mutual funds.

# The Group's exposure to price risk due to investments in mutual fund is as follows: (₹ in lakhs)

Particulars	Note No.	March 31, 2017	March 31, 2016	April 1, 2015
Investments in Mutual Funds	4	4,151.04	25.84	27.80

#### **Sensitivity analysis**

	Impact on profi	Impact on profit/ loss after tax		
Price Rate Risk Analysis	Year Ended March 31, 2017	Year Ended March 31, 2016		
Increase or decrease in NAV by 2%	83.02	0.52		
Note : In case of Decrease in NAV, Profit will reduce and vice versa				

# 37 Contingent Liability and Commitments

(₹ in lakhs)

			As at	
		March 31, 2017	March 31, 2016	April 01, 2015
i)	Contingent Liabilities			
a)	Claims against the Group not acknowledged as debt			
	1. Disputed Income tax and Interest on TDS	4,207.18*	4126.02*	1,752.46
	2. Disputed Sales tax/ VAT/ Entry tax	354.59	607.33	1,549.33
	3. Disputed Service tax	30.00	-	223.12
	4. Others (Civil cases)	25.69	50.76	173.73
b)	Guarantees		354.59       607.33         30.00       -         25.69       50.76         -       -         -       -         nt not       Amount not         ascertainable       ascertainable         617.46       4,784.11         efit of deduction under Sectior       7 to 2012-13 against our appead         d appeals against ITAT orders a       -	
	Corporate guarantees given to banks and financial institutions for financial assistance extended to Joint Operations.	-	-	5,000.00
c)	Other money for which the Group is contingently liable			
	Joint and several liabilities in respect of joint venture projects and liquidated damages in respect of delays in completion of projects.	Amount not ascertainable		Amount no ascertainable
	Total	4,617.46	4,784.11	8,698.64
	*During the previous year, The Holding Company ha on eligible projects under Income Tax Act for the ITAT for an amount of ₹ 4,111.56 lakhs. The departme Court of Judicature at Hyderabad for the States of Te considers it appropriate not to create a liability for t	A.Y 2006-07 to 20 ent has filed appe elangana and Andl	12-13 against our als against ITAT or 1ra Pradesh. The H	appeals filed a rders at the High
	and decided cases.			of legal opinior
ii)	and decided cases. Commitments			of legal opinior
-		1,613.43	1,580.51	of legal opinior
a)	Commitments Estimated amount of contracts remaining to be			
<b>ii)</b> a) b) c)	<b>Commitments</b> Estimated amount of contracts remaining to be executed on capital account and not provided for Estimated amount of committed funding by way of			14,024.02

# 38 Disclosure pursuant to Ind AS 33 "Earnings Per Share(EPS)"

Total

(₹ in lakhs)

19,275.61

	Year Ended March 31, 2017	Year Ended March 31, 2016
i. Profit (loss) attributable to equity shareholders(basic)	11,489.82	11,213.01
ii. Weighted average number of equity shares (basic)	1,406.17	1,406.17
Basic EPS	8.17	7.97
i. Profit (loss) attributable to equity shareholders(diluted)	11,489.82	11,213.01
ii. Weighted average number of equity shares (diluted)	1,406.17	1,406.17
Diluted EPS	8.17	7.97

1,613.43

1,580.51

# **39 Employee Benefits**

The disclosure is persuant to the requirements of Ind As 19.

The liability for gratuity in respect of following subsidiaries/step down subsidiaries:

- i) KNR Muzaffarpur Barauni Tollway Private Limited for the year ended March 31, 2017 is ₹ 1.98 lakhs (March 31, 2016 is ₹ Nil)
- ii) KNR Walayar Tollways Private Limited for the year ended March 31, 2017 is ₹ 5.60 lakhs (March 31, 2016 is ₹ 3.36 lakhs)

## 40 Disclosure of Related Parties / Related Party Transactions pursuant to Ind As 24: Related party Disclosure"

A Names of related parties and nature of relationship

S.	DeutionIous	Country		Holding as at			
No.	Particulars	Country	March 31, 2017	March 31, 2016	April 1, 2015		
I)	Subsidiaries						
1	KNR Agrotech & Beverages Pvt Ltd.,	India	100%	100%	100%		
2	KNR Infrastructure Projects Pvt Ltd.,	India	100%	100%	100%		
3	KNR Energy Ltd.,	India	100%	100%	100%		
4	KNR Walayar Tollways Pvt. Ltd.,	India	100%	100%	100%		
5	KNR – FZE	UAE	100%	100%	100%		
6	KNR Constructions LLC	Oman	65%	65%	65%		
7	KNRC Holdings and Investments Pvt. Ltd.,	India	100%	100%	100%		
II)	Step-down Subsidiaries						
8	Mesmeric Software Solutions Pvt. Ltd.,	India	100%	100%	100%		
9	Nag Talent Ventures & Infortech Pvt. Ltd.,	India	100%	100%	100%		
10	Roche Polymers and Additives Pvt. Ltd.,	India	100%	100%	100%		
11	Gradient Estates Pvt. Ltd.,	India	100%	100%	100%		
12	Gradient Realty Ventures Pvt. Ltd.,	India	100%	100%	100%		
13	Asara Construction & Projects Pvt. Ltd.,	India	100%	100%	100%		
14	KNR Muzaffarpur Holdings Pvt. Ltd.,	India	100%	100%	100%		
15	KNR Muzaffarpur-Barauni Tollway Pvt. Ltd.,	India	51%	51%	51%		
III)	Associates						
1	Patel KNR Infrastructures Ltd.,	India	40%	40%	40%		
2	Patel KNR Heavy Infrastructures Ltd.,	India	40%	40%	40%		

IV)	Joint Operations				
1	KNR – Patel JV	India	51%	51%	51%
2	Patel – KNR JV	India	50%	50%	50%
3	NCC-KNR JV	India	Project specific	Project specific	Project specific
4	KNR – SLEC JV	India	60%	60%	60%
5	KNR-BPL JV	India	49%	49%	49%
6	KNR-GVR JV	India	51%	51%	51%
7	KNR-JKM-Kamala JV	India	50%	50%	50%
8	KNR-JKM JV	India	51%	51%	51%
9	KNR-SLMI JV	India	Project specific	Project specific	Project specific
10	KNR-TBCPL-JV	India	51%	51%	51%
11	KNR-PBEPL-JV	India	75%	75%	75%
12	KNR-SEW-GVR-JV	India	51%	51%	51%
13	PSK-KNR-GVR-JV	India	51%	51%	51%
14	BSCPL-KNR-JV	India	50%	50%	50%
V)	Joint Controlled Entity				
1	SEL-KNR-JV	Bangladesh	49%	49%	49%
VI)	Key Management Personnel (KMP)				
	Name of the	person		Design	ation
1	Sri. K. Narasimha Reddy			Managing	Director
2	Sri K. Jalandhar Reddy			Executive Dire	ector & CFO
3	Smt. K. Yashoda			Non-Executi	ve Director
4	Sri. B.V. Rama Rao			Independer	nt Director
5	Sri. L.B. Reddy			Independer	nt Director
6	Sri S. Vaikuntanathan (appointed w.e.f	f 07-01-2016)		Executive Offic	er - VP (F&A)
7	Sri G. Sravana Kumar (resigned w.e.f 3	0-11-2015)		Executive Office	er - CGM (F&A)
8	Sri M. Venkata Rao			Company S	Secretary
VIII)	<b>Relatives of Key Management Personnel</b>				
1	Sri. V. Krishna Reddy		Project Co	oordinator	
2	Sri. M. Rajesh Reddy	Exec	utive Director (re	esigned i.e. 12.01.2	015)

# B List of transaction with related parties during the year

				(₹ in Lakhs)
S. No	Particulars	Nature of relation	For the Year Ended March 31, 2017	For the Year Ended March 31, 2016
1	Patel KNR Heavy Infrastructures Ltd.,	Associate		
	O&M routine maintenance work receipts		515.72	492.04
	O&M major maintenance work receipts		2,266.42	703.58
	Mobilisation advance received/(recovered)		(158.73)	158.73
	Re-imbursement of expenditure incurred/(recovered)		1.92	0.95
2	Patel KNR Infrastructures Ltd.,	Associate		
	O&M routine maintenance work receipts		626.67	593.75
	O&M Major maintenance work receipts		-	4,141.02
	Mobilisation advance (received)/recovered		-	320.00
	Re-imbursement of expenditure incurred/(recovered)		-	0.49
3	Patel-KNR-JV	Joint Operations		
	Sale of aggregates		291.74	195.98
	Hire charges receipts		133.36	97.69
	Sub-contract work receipts		27.04	-
	Sub-contract work expenditure		1,110.55	2,373.86
	Advance paid/(recovered)		(67.65)	77.90
	Re-imbursement of expenditure/(recovered)		28.83	40.39
	Material Advance Received		-	(36.56)
4	KNR-BPL-JV	Joint Operations		
	Sub-contract work receipts		1,463.86	143.79
	Material advanced received/(recovered)		(192.76)	(47.86)
	Retention deposit and Withheld deducted/(released)		73.60	(42.79)
	Share of TDS refund deducted/(released)		29.26	(2.52)
	Liquidity Damages deposit deducted / (released)		(17.67)	-
5	KNR-SEW-GVR-JV	Joint Operations		
	Sub-contract work receipts		7,442.13	-
	Retention deposit deducted/(released)		558.16	-
	Share of TDS refund deducted/(released)		92.29	-
	Re-imbursement of expenditure/(recovered)		20.54	-
6	PSK-KNR-GVR-JV	Joint Operations		
	Sub-contract work receipts		4,342.69	-
	Retention deposit deducted/(released)		325.70	-
	I			

				(₹ in Lakhs)
S. No	Particulars	Nature of relation	For the Year Ended March 31, 2017	For the Year Ended March 31, 2016
7	KNR-TBPCL-JV	Joint Operations		
	Interest received on Un secured loan		-	0.86
	BG Commission received		-	0.77
8	KNR-SLMI-JV	Joint Operations		
	Sub-contract work receipts		233.22	898.68
	Share of TDS refund deducted/(released)		4.67	(11.72)
	Withheld deducted/(released)		-	0.93
	Interest received on Un secured loan		-	37.07
	Un-secured loan given		-	1,760.20
	Un-secured loan repaid		-	(1,760.20)
	Retention deposit deducted/(released)		-	(880.15)
	Material advance received/(repaid)		-	(206.66)
9	SEL-KNR-JV (Bangladesh)	Joint Controlled Entity		
	Re-imbursement of expenditure incurred /(recovered)		18.28	1.11
10	K.Narasimha Reddy	KMP - Managing Director		
	Short term employee benefits		360.00	240.00
	Post-employment benefits		-	-
	Interest Paid on un-secured loans		979.37	354.80
	Un-secured loan received		4,642.50	8,056.00
	Un-secured loan (repaid)		(292.50)	(2,206.00)
	Dividend paid		-	195.97
	Un-secured loan (Dubai branch) #		(3.23)	-
11	K.Jalandhar Reddy	KMP - Executive Director & CFO		
	Short term employee benefits		240.83	120.00
	Post-employment benefits		20.17	10.08
	Land lease rent paid		20.40	20.40
	Guest House rent paid		7.60	6.92
	Office rent paid		2.50	-
	Re-imbursement of locker rent		1.25	-
	Interest paid on un-secured loans		46.72	62.21
	Un-secured loan received		-	515.00
	Un-secured loan (repaid)		(38.50)	(715.00)
	Dividend paid		_	80.52

Annual Report 2016 - 17

				(₹ in Lakhs)
S. No	Particulars	Nature of relation	For the Year Ended March 31, 2017	For the Year Ended March 31, 2016
12	K. Yashoda	KMP - Non Executive Director		
	Un-secured loan received		-	175.00
	Un-secured loan (repaid)		-	(775.00)
	Interest Paid on un-secured loans		-	41.29
	Directors sitting fee paid		3.25	3.00
	Dividend paid		-	35.23
13	S.Vaikuntanathan (appointed w. e. f 07-01-2016)	KMP - Executive Officer		
	Short term employee benefits		27.45	6.31
14	G. Sravana Kumar (resigned w. e. f 30-11-2015)	KMP - Executive Officer		
	Short term employee benefits		-	20.46
	Post-employment benefits		-	1.92
15	M. Venkata Rao	KMP - Company Secretary		
	Short term employee benefits		12.00	12.16
	Post-employment benefits		1.01	1.01
16	M. Rajesh Reddy (resigned w. e. f 12.01.2015)	Relatives of KMP		
	Dividend paid		-	30.00
17	V. Krishna Reddy	Relatives of KMP		
	Short term employee benefits		6.45	6.00
18	B. V. Rama Rao	KMP - Independent Director		
	Sitting fee		11.25	8.50
19	L. B. Reddy	KMP - Independent Director		
	Sitting fee		11.25	9.00

# C Outstanding balance with related parties are as follows:

								in Lakhs)
S.		Nature of	As at March		As at March		As at April	
No	Particulars	Relation	Receivable from	Payable to	Receivable from	Payable to	Receivable from	Payable to
1	Patel KNR Heavy Infrastructures Ltd.,	Associate						
	Trade Receivable (Routine maintenance)		43.30	-	41.64	-	39.67	-
	Trade Receivable (Major maintenance)		4.57	-	-	-	-	-
	Mobilisation advance payable		-	-	-	158.73	-	-
	Investment in equity *		952.95	-	952.95	-	952.95	-
	Inter corporate loans - (Investment) *		1,033.69	-	1,033.69	-	1,033.69	-
	Re-imbursement of expenses Receivable		5.97	-	4.05	-	3.10	-
2	Patel KNR Infrastructures Ltd.,	Associate						
	Trade Receivable (Routine maintenance)		-		250.40	-	-	-
	Trade Receivable (Major maintenance)		-	-	98.00	-	-	-
	Mobilisation advance payable		-	-	-	-	-	320.00
	Investment in equity *		1,480.00	-	1,480.00	-	1,480.00	-
3	Patel-KNR-JV	Joint Operations						
	Other receivables(Sale of aggregates)		223.52	-	67.19	-	-	-
	Other receivables(Hire charges)		175.29	-	74.53	-	-	-
	Trade receivables		335.09	-	313.59	-	313.59	-
	Trade payables		-	101.67	-	197.71	-	50.84
	Advance recoverable		10.25	-	77.90	-	-	-
	Re-imbursement of expenses receivable		49.03	-	20.20	-	-	-
	Retention deposit receivable		725.19	-	725.19	-	725.19	-
	Material advance payable		-	272.75	-	272.75	-	154.66
	Corporate guarantee given		-	-	-	-	5,000.00	_

(₹ in Lakhs) As at April 01, 2015 As at March 31, 2017 As at March 31, 2016 S. Nature of **Particulars** Receivable Payable Receivable Payable Receivable Payable No Relation from to from from to to **KNR-BPL-JV** loint 4 Operations Material advanced \_ 103.68 \_ 151.18 199.04 \_ payable Retention deposit and 97.49 54.97 12.18 Withheld receivable Share of TDS refund 45.21 117.90 \_ 47.73 receivable Liquidity damages 9.01 9.01 \_ receivable 5 **KNR-SEW-GVR-JV** loint Operations Trade receivables 1,807.85 \_ -\_ \_ Retention deposit 558.16 \_ \_ \_ receivable Share of TDS refund 92.29 \_ \_ receivable Re-imbursement of 20.54 \_ expenses recoverable loint 6 **PSK-KNR-GVR-JV** Operations Trade receivables 509.96 \_ \_ Retention deposit 325.70 receivable 7 **KNR-SLMI-IV** loint Operations Trade receivables 382.21 \_ -\_ Share of TDS refund \_ 111.96 272.86 107.28 \_ receivable Withheld receivable 0.93 0.37 \_ \_ Retention deposit \_ 352.06 receivable Material advance 82.66 payable **SEL-KNR-JV** 8 Ioint Venture (Bangladesh) Advance recoverable 19.39 1.11 \_

(₹ in Lakhs) As at April 01, 2015 As at March 31, 2017 As at March 31, 2016 S. Nature of Particulars Receivable Payable Receivable Receivable Payable Payable No Relation from to from from to to 9 K.Narasimha Reddy KMP -Managing Director Remuneration payable 19.52 \_ 12.72 \_ 0.05 \_ Interest payable 20.08 44.97 -\_ Un-secured loan \_ 11,700.00 \_ 7,350.00 \_ 1,500.00 payable Un-secured loan 3.23 3.23 \_ \_ \_ payable (Dubai) # **K.Jalandhar Reddy** KMP -10 Executive **Director &** CFO Remuneration payable 5.75 \_ 11.67 \_ \_ 6.07 Post-employment 46.15 20.19 17.31 \_ \_ \_ benefits payable Land lease rent 1.53 \_ 1.55 \_ 1.55 \_ payable Guest House rent \_ 0.61 \_ 0.66 0.51 \_ payable Office rent payable \_ 0.23 \_ \_ \_ \_ Interest payable \_ 0.71 \_ 3.04 \_ Un-secured loan 700.00 461.50 500.00 \_ \_ payable 11 **K.Yashoda** KMP - Non Executive Director Un-secured loan 600.00 \_ \_ payable KMP -S.Vaikuntanathan 12 (appointed w.e.f 07-01-Executive 2016) Officer Remuneration payable 1.65 \_ 0.70 KMP -**G. Sravana Kumar** 13 (resigned w.e.f 30-11-Executive 2015) Officer Remuneration payable 1.21 \_ \_ \_ \_ \_ Post-employment 6.49 4.15 \_ \_ benefits payable

(₹ in Lakhs) As at March 31, 2017 As at April 01, 2015 As at March 31, 2016 S. Nature of **Particulars** Receivable Payable Receivable Payable Receivable Payable No Relation from to from from to to **M.Venkata Rao** KMP -14 Company Secretary Remuneration payable 0.88 0.80 0.54 \_ -\_ Post-employment 2.88 2.31 1.62 \_ \_ benefits payable V. Krishna Reddy Relative of 15 КМР Remuneration payable \_ 0.48 0.40 0.39 --

# Terms and conditions of transactions with related parties

All Related Party Transactions entered during the year were in ordinary course of the business and are on arm's length basis.

\* For the year ended March 31, 2017, the Group has made provision for impairment of investments of ₹ 1086.64 lakhs ( P.Y ₹ Nil).

# During the year ended March 31, 2017 written back amount in books of account is ₹ 3.23 lakhs.

# 41 Disclosure mandated by Schedule III by way of additional information

	1						(₹	₹ in Lakhs)
	Net Assets assets mi liabil	nus total	Share in p	rofit or loss	Share ir compref inco	ensive	compre	in total hensive ome
Name of the entity in the Group	As % of consoli- dated net assets	Amount in Lakhs	As % of consoli- dated profit or loss	Amount in Lakhs	As % of consoli- dated other compre- hensive income	Amount in Lakhs	As % of total compre- hensive income	Amount in Lakhs
Parent	101.60%	89,260.17	152.39%	15,048.93	106.66%	51.24	152.17%	15,100.17
Indian Subsidiary compan	ies							
KNR Agrotech & Beverages Pvt Ltd.,	(0.03%)	(26.58)	0.72%	71.48	-	-	0.72%	71.48
KNR Infrastructure Projects Pvt Ltd.,	0.00%	(3.30)	0.00%	(0.21)	-	-	0.00%	(0.21)
KNR Energy Ltd.,	(0.01%)	(10.93)	0.66%	64.82	-	-	0.65%	64.82
KNR Walayar Tollways Pvt. Ltd.,	(8.17%)	(7,177.03)	(23.81%)	(2,350.80)	(3.21%)	(1.54)	(23.71%)	(2,352.34)
KNRC Holdings and Investment Pvt. Ltd.,	(1.00%)	(875.01)	(16.36%)	(1,615.76)	(3.46%)	(1.66)	(16.30%)	(1,617.42)
Foreign Subsidiary compa	nies							
KNR – FZE	(0.10%)	(91.09)	0.00%	-	-	-	-	-
KNR Constructions LLC	0.02%	14.64	0.00%	-	-	-	-	-
Non-controlling interest in all subsidiaries	7.35%	6,458.88	(16.35%)	(1,614.84)	-	-	(16.27%)	(1,614.84)
Indian Associates (Investm	nent as per	the equity	method)					
Patel KNR Infrastructures Ltd.,	0.01%	5.72	(0.06%)	(6.28)	-	-	(0.06%)	(6.28)
Patel KNR Heavy Infrastructures Ltd.,	0.49%	430.52	4.17%	412.13	-	-	4.15%	412.13
Joint Operations								
KNR – Patel JV	(0.01%)	(5.07)	(0.05%)	(5.07)	-	-	(0.05%)	(5.07)
Patel – KNR JV	(0.51%)	(443.76)	(4.49%)	(443.76)	-	-	(4.47%)	(443.76)
NCC-KNR JV	0.00%	(0.06)	0.00%	(0.06)	-	-	0.00%	(0.06)
KNR – SLEC JV	0.00%	(0.03)	0.00%	(0.03)	-	-	0.00%	(0.03)
KNR-BPL JV	0.00%	-	0.00%	-	-	-	-	-
KNR-GVR JV	0.03%	30.57	0.31%	30.57	-	-	0.31%	30.57
KNR-JKM-KAMALA JV	0.00%	(0.15)	0.00%	(0.15)	-	-	0.00%	(0.15)
KNR-JKM JV	(0.30%)	(260.54)	(2.64%)	(260.54)	-	-	(2.63%)	(260.54)
KNR-SLMI JV	0.00%	0.12	0.00%	0.12	-	-	0.00%	0.12

Net Assets, i.e., (total Share in other Share in total assets minus total Share in profit or loss comprehensive comprehensive liabilities) income income As % of Name of the entity in the As % of As % of consoli-As % of Group consolidated total consoli-Amount in Amount in Amount Amount in dated compreother dated net Lakhs Lakhs in Lakhs Lakhs hensive profit or compreassets loss hensive income income KNR-TBCPL-JV 0.13% 110.50 1.12% 110.50 \_ 1.11% 110.50 KNR-PBEPL-JV 0.05% 42.21 0.43% 42.21 0.43% 42.21 \_ \_ KNR-SEW-GVR-JV 0.00% \_ \_ \_ \_ -\_ \_ PSK-KNR-GVR-JV \_ 0.00% -----Joint Controlled Entities (investment as per the equity method) SEL-KNR-JV 0.45% 391.72 3.97% 391.72 3.95% 391.72 \_ Total 100.00% 87.851.51 100.00% 9,874.98 100.00% 48.04 100.00% 9,923.02

# 42 Investment in associates and Joint Controlled Entities

# **Assets and liabilities statement**

Associates **Joint Controlled Entities** Particulars As at March As at March As at March As at April As at March As at April 01, 2015 31, 2017 31, 2016 01, 2015 31, 2017 31, 2016 Nil Nil Current assets 25.489.95 23.623.77 26,988.39 16.057.85 Non-current assets 63,149.33 67,864.36 68,803.91 884.58 Current liabilities 5,014.10 4,962.42 6,423.49 16,143.02 Non-current liabilities 73,867.97 77,783.15 81,448.47 \_ Equity 9,757.21 8,742.56 7,920.34 799.41 Proportion of the group's 40% 40% 49% 40% ownership interest Carrying amount of the 3.902.88 3.497.02 3.168.14 391.72 group's interest

(₹ in lakhs)

# Statement of profit and loss

Particulars	Assoc	iates	Joint V	enture
	Year ended March 31, 2017	Year ended March 31, 2016	Year ended March 31, 2017	Year ended March 31, 2016
Revenue	15,856.52	13,977.53	4,822.82	
Operating & Maintenance expenses	5,260.02	3,635.59	-	
Construction Expenses	-	-	2,975.51	
Employee benefits expense	4.80	4.80	77.57	
Finance costs	9,140.68	9,307.65	654.00	
Depreciation and amortization expense	11.32	8.38	264.62	
Other expenses	352.17	198.90	51.70	
Profit/(Loss) before tax	1,087.53	822.21	799.42	s.:*I
Tax expense	72.89	-	-	Nil
Profit/(Loss) for the year	1,014.64	822.21	799.42	
Group's share of profit for the year	405.85	328.89	391.72	
Group's share of other comprehensive income for the year	-	-	-	
Group's total comprehensive income for the year	405.85	328.89	391.72	
Dividend received from the associates during the year	-	-	-	

# 43 Subsidiaries, Associates and Joint ventures considered for consolidation

# A Names of related parties and nature of relationship

S.	Particulars	Country		Holding as at	
No.	Particulars	Country	March 31, 2017	March 31, 2016	April 01, 2015
I)	Subsidiaries				
1	KNR Agrotech & Beverages Pvt Ltd.,	India	100%	100%	100%
2	KNR Infrastructure Projects Pvt Ltd.,	India	100%	100%	100%
3	KNR Energy Ltd.,	India	100%	100%	100%
4	KNR Walayar Tollways Pvt. Ltd.,	India	100%	100%	100%
5	KNR – FZE	UAE	100%	100%	100%
6	KNR Constructions LLC	Oman	65%	65%	65%
7	KNRC Holdings and Investments Pvt. Ltd.,	India	100%	100%	100%
II)	Step-down Subsidiaries				
8	Mesmeric Software Solutions Pvt. Ltd.,	India	100%	100%	100%
9	Nag Talent Ventures & Infortech Pvt. Ltd.,	India	100%	100%	100%
10	Roche Polymers and Additives Pvt. Ltd.,	India	100%	100%	100%

S.				Holding as at	
No.	Particulars	Country	March 31, 2017	March 31, 2016	April 01, 2015
11	Gradient Estates Pvt. Ltd.,	India	100%	100%	100%
12	Gradient Realty Ventures Pvt. Ltd.,	India	100%	100%	100%
13	Asara Construction & Projects Pvt. Ltd.,	India	100%	100%	100%
14	KNR Muzaffarpur Holdings Pvt. Ltd.,	India	100%	100%	100%
15	KNR Muzaffarpur-Barauni Tollway Pvt. Ltd.,	India	51%	51%	51%
III)	Associates				
1	Patel KNR Infrastructures Ltd.,	India	40%	40%	40%
2	Patel KNR Heavy Infrastructures Ltd.,	India	40%	40%	40%
IV)	Joint Operations				
1	KNR – Patel JV	India	51%	51%	51%
2	Patel – KNR JV	India	50%	50%	50%
3	NCC-KNR JV	India	Project specific	Project specific	Project specific
4	KNR – SLEC JV	India	60%	60%	60%
5	KNR-BPL JV	India	49%	49%	49%
6	KNR-GVR JV	India	51%	51%	51%
7	KNR-JKM-Kamala JV	India	50%	50%	50%
8	KNR-JKM JV	India	51%	51%	51%
9	KNR-SLMI JV	India	Project specific	Project specific	Project specific
10	KNR-TBCPL-JV	India	51%	51%	51%
11	KNR-PBEPL-JV	India	75%	75%	75%
12	KNR-SEW-GVR-JV	India	51%	51%	51%
13	PSK-KNR-GVR-JV	India	51%	51%	51%
14	BSCPL-KNR-JV	India	50%	50%	50%
V)	Joint Controlled Entities				
1	SEL-KNR-JV	Bangladesh	49%	49%	49%

44 During the year the Group has entered an agreement to sell its share in two associate BOT (Annuity) projects, for which the Group has made an impairment of ₹ 1,086.64 lakhs towards sale of its investment which is shown under exceptional items in the statement of profit and loss.

# 45 Segment Information

The Group's operations predominantly consist of construction / project activities. Hence there are no reportable segments under Ind AS 108. During the year under report, substantial part of the Group's business has been carried out in India. The conditions prevailing in India being uniform, no separate geographical disclosures are considered necessary.

#### 46 Disclosures as required by Indian Accounting standard (Ind AS) 101 First time adoption of Indian accounting standard

As stated in Note 2, these are the Group's first consolidated financial statements prepared in accordance with Ind AS. For the year ended March 31, 2016 the Group had prepared its Consolidated financial statements in accordance with Companies (Accounting Standards) Rules, 2006, notified under Section 133 of the Act and other relevant provisions of the Act ('IGAAP').

The accounting policies set out in Note 2 have been applied in preparing these consolidated financial statements for the year ended March 31, 2017 including the comparative information for the year ended March 31, 2016 and the opening Ind AS balance sheet on the date of transition i.e. April 01, 2015.

In preparing its Ind AS balance sheet as at April 01, 2015 and in presenting the comparative information for the year ended March 31, 2016 the Group has adjusted amounts reported previously in consolidated financial statements prepared in accordance with IGAAP. This note explains the principal adjustments made by the Group in restating its financial statements prepared in accordance with IGAAP, and how the transition from IGAAP to Ind AS has affected the Group's financial position, financial performance and cash flows.

# Optional exemptions availed and mandatory exceptions

In preparing these consolidated financial statements, the Group has applied the below mentioned optional exemptions and mandatory exceptions.

#### **Optional Exemptions**

#### Property plant and equipment, capital work-inprogress, Investment Property and intangible assets

The group has elected to avail exemption under Ind AS 101, to use Indian GAAP carrying value as deemed cost at the date of transition for all the items of property, plant and equipment, as per the statement of financial position prepared in accordance with previous GAAP.

Intangible assets accounted for in accordance with Appendix to Ind AS 11(Service Concession Arrangements) As permitted by Ind AS 101, the Group has elected to apply Appendix to Ind AS 11 retrospectively at the date of transition to Ind AS for the intangible assets under Service Concession Arrangements.

## **Investments in Associates and Joint venture**

The Group has elected to continue with the carrying value for all its investments in associates and joint venture as of transition date measured under IGAAP as Deemed cost as on transition date except certain investments where fair value has been considered as deemed cost.

#### **Mandatory exceptions**

#### **Estimates**

a) As per Ind AS 101, an entity's estimates in accordance with Ind AS at the date of transition shall be consistent with estimates made for the same date in accordance with the IGAAP unless there is objective evidence that those estimates were in error.

#### De recognition of financial assets and liabilities

As per Ind AS 101, an entity should apply the derecognition requirements in Ind AS 109, Financial Instruments, prospectively for transactions occurring on or after the date of transition to Ind AS. However, an entity may apply the derecognition requirements retrospectively from a date chosen by it, if the information needed to apply Ind AS 109 to financial assets and financial liabilities derecognized as a result of past transactions was obtained at the time of initially accounting for those transactions.

The Group has elected to apply the derecognition principles of Ind AS 109 prospectively for transactions occurring on or after the date of transition to Ind AS.

# Classification and measurement of financial assets

Ind AS 101 requires an entity to assess classification of financial assets on the basis of facts and circumstances existing as on the date of transition. Further, the standard permits measurement of financial assets accounted at amortized cost based on facts and circumstances existing at the date of transition if retrospective application is impracticable.

a) Reconciliation of Total Equity as at March 31, 2016 and Ap		(₹ in Lakhs	
Particulars		As at March 31, 2016	As at April 01, 2015
Net Equity as per IGAAP		69,696.22	78,847.74
Interest on fair value of Financial instruments	1	3.99	8.80
Prior Period Adjustments	2	-	288.22
Proposed dividend and related distribution tax	3	-	338.48
Preliminary Expenses (Unamortized) - Miscellaneous Asset	2	(89.00)	(178.19)
Deemed Equity of un secured loan	4	850.00	850.00
Pre-operative expenses w/off	5	(6.37)	(6.06)
Change in share of Profit/(Loss) from Associates	6	799.19	(209.67)
Goodwill written off	7	(1.83)	(1.83)
Capital grant adjusted with intangible asset	8	-	(21,470.06)
Additional depreciation accounted	8	(2,368.26)	-
Deferred tax adjustments	9	978.25	869.84
Equity reportable under Ind AS		69,862.19	59,337.27

#### b) **Reconciliation of Statement of Profit and Loss and Other Comprehensive Income**

(₹ in Lakhs)

Particulars	Note	Year ended March 31, 2016
Net Profit under IGAAP		12,639.01
Finance Income on Financial Instruments	1	(4.80)
Reclassification of net actuarial gain/(loss) on employee defined benefit obligations to Other comprehensive income	10	42.98
Reversal of Preliminary Expenses (Unamortized)	2	88.86
Prior Period Items	2	(288.22)
Construction Income as per Service concession arrangements	8	19,655.19
Construction Cost as per Service concession arrangements	8	(19,655.19)
Share of Profit/(Loss) from Associates	6	1,008.86
Additional Depreciation accounted	8	(2,368.26)
Deferred tax on above adjustments (net)	9	94.58
Net Profit under IND AS		11,213.01
Other comprehensive income (net of tax)	10	(29.15)
Total comprehensive income as per Ind AS		11,183.86

# Notes to Reconciliation

Under Ind AS, investments in Mutual funds are carried at fair value through profit and loss as compared 1) to being carried at cost under IGAAP. This Ind AS adjustment represents the difference in the fair value (Market value) and the cost of investments in Mutual funds.

Under Ind AS, loans are valued at present value as compared to being carried at cost in the IGAAP. This Ind AS adjustment includes the difference between the book value and the present value of an interest free loan given to a subsidiary, which is treated as investment in that subsidiary. The interest on the present value of this loan is recognised over the tenure of the loan using the Effective Interest Rate (EIR) method.

- 2) Under Ind AS, prior period expenses and income need to be restated to the year which it belongs to, the said Ind AS adjustment represents the restatement of prior period expenses, and the outstanding preliminary expenses not written off as per IGAAP has been written off on transition to Ind-AS.
- 3) Under Ind AS, the dividend should be accounted whenever it is paid, the said Ind AS adjustment represents that the provision of proposed dividend has been restated to the financial year where the actual payment has been made.
- 4) Under previous IGAAP, transaction costs incurred in connection with borrowings are capitalized and amortized accordingly. For transition to Ind AS, such transaction costs are adjusted with the fair value of the borrowings on initial recognition. Interest on the borrowings is accounted under the Effective Interest Rate method (EIR). Accordingly, borrowings as at April 01, 2015 have been reduced by ₹ 102.25 Lakhs with consequent effect of ₹ 102.25 Lakhs to intangible asset.

#### Interest free Unsecured loan

The Group has received interest free loan in the nature of promoters' contribution under the Common Loan Agreement entered with the Project Lenders. As per the terms of the agreement, such interest-free unsecured loan was repayable after the lenders are paid in full and will be paid only at the option of the Group, since the Group has no contractual obligation to deliver cash or another financial asset to settle the obligation, the interest-free Un secured loan is fair valued on initial recognition and recognized as "Deemed Equity" and included as part of "Other equity".

- 5) On transition to Ind AS, the preoperative expenses to the extent not written off are written off to the statement of profit and loss to the extent required.
- 6) On transition to Ind AS, the changes in the net worth as well as change in net profit of associates are accounted to the extent applicable.
- 7) On transition to Ind As, the goodwill of the group has been written off to the extent applicable.
- 8) Under Ind AS, specific guidance is applicable for accounting by private sector operators involved in provision of public sector infrastructure assets and services. Under previous GAAP, there was no authoritative guidance for accounting for such arrangements. Accordingly, the Group has recognized as its intangible asset.

Based on Ind AS the Group has recognized the income of  $\gtrless$  19,655.19 lakhs on construction expenses of  $\gtrless$  19,655.19 lakhs incurred in the respective financial year.

In one of the subsidiary, Under previous Indian GAAP, Grant received from authority has been recognized as Capital reserve. For transition to Ind AS, grants amounting to ₹ 26,460.00 lakhs (₹ 21,472.82 lakhs and ₹ 4,987.18 lakhs for F.Y 14-15 and F.Y 15-16) are recognized at fair value and consequently reduced from Intangible asset by same amount.

In one of the subsidiary, Under previous Indian GAAP, the toll collection rights are amortized over the period of rights given under the concession Agreement (as they represent right to collect toll revenue during the concession period) on the basis and in the manner as specified in schedule II of the companies act 2013. For transition to Ind AS, Group follows straight line method for amortization as prescribed in IND AS-38 over the life of concession period to maintain the uniform accounting policy.

- 9) Deferred tax has been recognised on all the adjustments made on transition to Ind AS.
- 10) As per Ind AS 1, actuarial gains and losses, return on plan asset and any change in the effect of the asset to be recognized in other comprehensive income. So, during Financial Year 2015-16, the actuarial gain recognized on gratuity reclassified to Other Comprehensive Income from gratuity expense.

# c) Changes in Statement of cash flow for the year ended March 31, 2016

There are no material adjustments in the statement of cash flow due to adoption of Ind AS.

47 Approval of Financial Statements

The financial statements were approved for issue by the Board of Directors on May 30, 2017

48 Previous year's figures have been regrouped/reclassified/rearranged wherever considered necessary.

For Sukumar Babu & Co., Chartered Accountants (Firm Regn. No. 004188S)

**C.Sukumar Babu** Partner Membership No: 024293

Place : Hyderabad Date : 30-05-2017 K.Narasimha Reddy Managing Director DIN: 00382412

**S.Vaikuntanathan** Vice President (F&A) K. Jalandhar Reddy Executive Director & CFO DIN: 00434911

For and on behalf of the Board

M.V.Venkata Rao Company Secretary

**FORM AOC-1** 

(Pursuant to first proviso to sub-section (3) of section 129 read with rule 5 of Companies (Accounts) Rules, 2014)

Statement containing salient features of the financial statement of subsidiaries/associate companies /joint ventures

# Part "A" : Subsidiaries

Part "A" : Subsidiaries	Ň											(₹ ir	(₹ in Lakhs)
Name of the subsidiary	Reporting period	Exchange rate as on the last date of the financial year	Share Capital	Reserves	Total Assets	Total Liabilities	Investments	Turnover	Profit/ (Loss) before taxation	Provision for taxation	Profit/ (Loss) after taxation	Proposed Dividend	% of share holding
	(1)	(2)	(3)	(4)	(2)	(9)	(2)	(8)	(6)	(10)	(11)	(12)	(13)
KNR Agrotech & Beverages Pvt Ltd.,	March 31, 2017	INR	1.00	44.62	240.67	195.05	I	30.00	62.92	4.18	58.74	1	100%
KNR Constructions LLC, Oman *	March 31, 2017	INR 168.205 / Rials	206.07	177.34	398.92	15.51	1	I	1	1	I	I	65%
KNR – FZE, UAE *	March 31, 2017	INR 17.653 / AED	48.88	(91.09)	0.18	42.39	I	I	1	1	1	1	100%
KNR Infrastructure Projects Pvt Ltd.,	March 31, 2017	INR	1.00	(3.30)	6.88	9.18	I	1	(0.21)	1	(0.21)	1	100%
KNR Energy Ltd.,	March 31, 2017	INR	5.00	63.39	259.52	191.13	I	I	52.21	4.18	48.03	I	100%
KNRC Holdings and Investments Pvt. Ltd.,	March 31, 2017	INR	1.00	102.22	213.68	173.96	63.50	I	61.80	4.16	57.64	I	100%
KNR Muzaffarpur-Barauni March 31, Tollway Pvt. Ltd., **	March 31, 2017	INR	7,060.00	3,715.49	48,381.15	37,605.66	1	5,606.41	(3,293.82)	1	(3,293.82)	1	0.65%
KNR Walayar Tollways Pvt. Ltd.,	March 31, 2017	INR	90.00	32,473.98	54,206.49	21,642.51	125.63	4,154.78	(2,350.80)	I	(2,350.80)	I	100%
KNR Muzaffarpur Holdings Pvt. Ltd.,	March 31, 2017	INR	2,760.10	823.06	3,611.99	28.83	3,609.10	I	(11.0)	1	(0.11)	I	100%
Mesmeric Software Solutions Pvt. Ltd.,	March 31, 2017	INR	1.00	3.52	21.92	17.40	I	I	(1.49)	I	(1.49)	I	100%
Nag Talent Ventures & Infortech Pvt. Ltd.,	March 31, 2017	INR	1.00	5.83	33.63	26.80	1	I	(2.27)	I	(2.27)	I	100%
Roche Polymers and Additives Pvt. Ltd.,	March 31, 2017	INR	1.00	(1.10)	0.67	0.77	1	I	(0.16)	I	(0.16)	I	100%
Gradient Estates Pvt. Ltd., March 31,	March 31, 2017	INR	1.00	4.43	26.02	20.59	I	T	(1.76)	I	(1.76)	I	100%
Gradient Realty Ventures Pvt. Ltd.,	March 31, 2017	INR	1.00	(1.25)	0.57	0.82	I	I	(0.16)	I	(0.16)	I	100%
Asara Construction & Projects Pvt. Ltd.,	March 31, 2017	INR	1.00	11.27	56.32	44.05	I	I	(3.65)	I	(3.65)	I	100%
st As per the Un audited financial statements.	nancial statements.	-											

Notes forming part of the Consolidated financial statements

\*\* KNR Constructions Ltd., holds 0.65% and KNR Muzffarpur Holdings Pvt. Ltd., a 100% subsidiary of KNR Constructions Ltd., holds 50.35%.

# Part "B" : Associates and Joint Ventures

	Latest audited	Shares of Asso the Con	Shares of Associates / Joint Ventures held by the Company on the year end	ntures held by Ar end	Description	Beason why the	Net worth attributable to	Profit/(Loss)	Profit/(Loss) for the year
Name of Associates / Joint Ventures	Balance Sheet date	i) Number	ii) Amount of Investment in Joint Venture	iii) Extend of Holding %	of how there is significant influence	Joint venture is not consolidated	shareholding as per latest audited Balance Sheet	i) Considered in consolidation	ii) Not considered in Consolidation
	(1)		(2)		(3)	(4)	(2)	(9)	
I - Associates									
Patel KNR Infrastructures Ltd.,	March 31, 2017	14,800,000	1,480.00	40%	SPV Agreement	Consolidated	1,485.72	(6.28)	1
Patel KNR Heavy Infrastructures Ltd.,	March 31, 2017	9,529,500	952.95	40%	SPV Agreement	Consolidated	1,383.47	412.13	1
II - Joint Ventures									
Patel-KNR JV*	March 31, 2017	N.A	1,038.44	50%	Joint Venture Agreement	Consolidated	1,038.44	(443.76)	I
KNR-Patel JV	March 31, 2017	N.A	(512.47)	51%	Joint Venture Agreement	Consolidated	(512.47)	(5.07)	I
KNR-SLEC JV*	March 31, 2017	N.A	(32.46)	%09	Joint Venture Agreement	Consolidated	(32.46)	(0.03)	I
KNR-BPL JV*	March 31, 2017	N.A	1.93	%67	Joint Venture Agreement	Consolidated	1.93	I	I
NCC-KNR JV	March 31, 2017	N.A	0.66	100%	Joint Venture Agreement	Consolidated	0.66	(0.06)	I
KNR-GVR JV*	March 31, 2017	N.A	34.44	51%	Joint Venture Agreement	Consolidated	34.44	30.57	I
KNR-JKM-Kamala JV	March 31, 2017	N.A	125.03	50%	Joint Venture Agreement	Consolidated	125.03	(0.15)	I
KNR-JKM JV *	March 31, 2017	N.A	147.58	51%	Joint Venture Agreement	Consolidated	147.58	(260.54)	I
KNR-SLMI JV	March 31, 2017	N.A	15.52	60% & 51%	Two Joint Venture Agreements	Consolidated	15.52	0.12	1
KNR-TBCPL-JV *	March 31, 2017	N.A	1.04	51%	Joint Venture Agreement	Consolidated	1.04	110.50	1
KNR-PBEPL-JV	March 31, 2017	N.A	143.67	75%	Joint Venture Agreement	Consolidated	143.67	42.21	I

# Notes forming part of the Consolidated financial statements

Form No. MGT-11

#### **Proxy form**

[Pursuant to section 105(6) of the Companies Act, 2013 and rule 19(3) of the Companies (Management and Administration) Rules, 2014]

#### KNR CONSTRUCTIONS LIMITED

CIN:L74210DL1995PLC238364

Regd. Off: C-125, Anand Niketan, New Delhi – 110021 India

E-mail:investors@knrcl.com Website:www.knrcl.com

Name of the Member(s)	
Registered Address	
E-mail Id	
Folio No /Client ID	
DP ID	

I/We, being the member(s) of ...... shares of the above named company, hereby appoint

Name :	E-mail Id:
Address:	
	Signature
or failing him	
Name :	E-mail Id:
Address:	
	Signature

as my/ our proxy to attend and vote( on a poll) for me/us and on my/our behalf at the Annual General Meeting of the company, to be held on the Thursday the September 28, 2017 at 11:00 a.m. at Hotel Mapple Emerald, NH – 8, Rajokri, New Delhi - 110 038 and at any adjournment thereof in respect of such resolutions as are indicated below:

#### **Resolution No.**

Sl.		V	ote
No.	Resolution(S)	For	Against
1.	Adoption of Balance Sheet, statement of Profit & Loss ,report of Director's and Auditor's for the financial year March 31, 2017		
2.	Approval of Divided at ₹ 0.50 per Equity Share for the Financial Year ended March 31, 2017		
3	To Appoint a Director in place of Shri K Jalandhar Reddy who retires by rotation and being eligible, offers himself for reappointment		
4	Appointment of M/s K.P Rao & Co., Chartered Accountants as Statutory Auditors in place of M/s Sukumar Babu & Co., under rotation of Auditors as per Section 139 of the Companies Act, 2013		
5	Approval of Remuneration to Cost Auditors		

Signed this \_\_\_\_\_day of \_\_\_\_\_2017

Signature of Shareholder:

Signature of Proxy holder

Signature of the shareholder across Revenue Stamp

Affix Revenue Stamps

#### Note:

1) This form of proxy in order to be effective should be duly completed and deposited at the Registered Office of the Company not less than 48 hours before the commencement of the Meeting.

2) The proxy need not be a member of the company

# **KNR CONSTRUCTIONS LIMITED**

CIN:L74210DL1995PLC238364 Regd. Off: C-125, Anand Niketan, New Delhi – 110021 India Corp. Off: KNR House, 3rd & 4th Floor, Plot No. 114, Phase –I, Kavuri Hills, Hyderabad - 500033 Tel:+91-40 40268761/62, Fax:+91 40 40268760 E-mail:investors@knrcl.com Website:www.knrcl.com

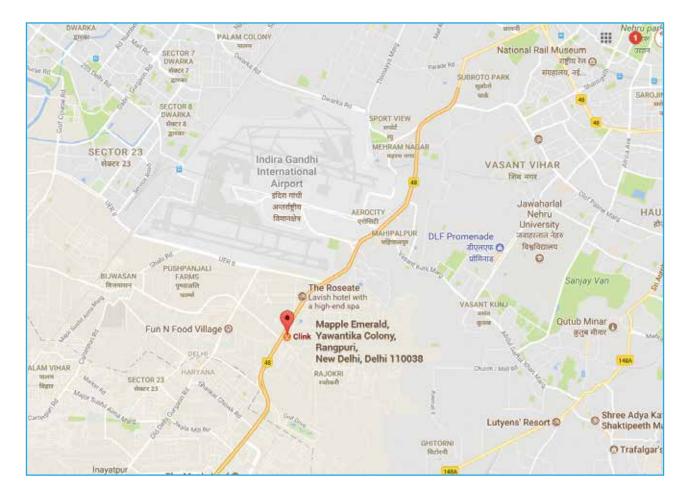
# ATTENDANCE SLIP FOR ANNUAL GENERAL MEETING

(to be surrendered at the venue of the meeting)

I certify that I am a registered shareholder/proxy/representative for the registered shareholder(s) of KNR Constructions Limited. I hereby record my presence at the 22nd Annual General Meeting of the shareholders of KNR Constructions Limited on Thursday, the 28th day of September, 2017 at 11.00 A.M. at Hotel Mapple Emerald, NH – 8, Rajokri, New Delhi - 110 038

Reg. Folio No. / DP ID Client ID	
Name and address of the Member	
No. of Shares	
Signature	

# **Route Map to the AGM Venue**











If undelivered, please return to:

# **KNR Constructions Limited**

CIN: L74210DL1995PLC238364 "KNR House" 3rd & 4th Floor, Plot No: 114, Phase I, Kavuri Hills, Hyderabad - 500 033

www.knrcl.com